

N°TSE-432

September 2013

"Fred Schweppe meets Marcel Boiteux and Antoine-Augustin Cournot: transmission constraints and strategic underinvestment in electric power generation"

Thomas-Olivier Léautier





Fred Schweppe meets Marcel Boiteux and Antoine-Augustin Cournot: transmission constraints and strategic underinvestment in electric power generation

Thomas-Olivier Léautier*
Toulouse School of Economics (IAE, IDEI, University of Toulouse)
21 allée de Brienne
F31 000 Toulouse
thomas.leautier@iae-toulouse.fr and +33 6 33 34 60 68

September 19, 2013

Abstract

This article examines imperfectly competitive investment in electric power generation in the presence of congestion on the transmission grid. Under simple yet realistic assumptions, it precisely derives the technology mix as a function of the capacity of the transmission interconnection. In particular, it finds that, if the interconnection is congested in one direction only, the cumulative capacity is not affected by the congestion, while the baseload capacity is simply the uncongested baseload capacity, weighted by the size of its domestic market, plus the interconnection capacity. If the interconnection is successively congested in both directions, the peaking capacity is the cumulative uncongested capacity, weighted by the size its domestic market, plus the capacity of the interconnection, while the baseload capacity is the solution of a simple first-order condition. The marginal value of interconnection capacity is shown to generalize the expression obtained under perfect competition. It includes both a short-term component, that captures the reduction in marginal cost from substituting cheaper for more expensive power, but also a long-term component, that captures the change in installed capacity. Finally, increasing interconnection is shown to have an ambiguous impact on producers' profits. For example, if the interconnection is congested in one direction only, increasing capacity increases a monopolist profit. On the other hand, if the line is almost not congested, it reduces oligopolists' profits.

Keywords: electric power markets, imperfect competition, investment, transmission constraints

JEL Classification: L11, L94, D61

^{*}I thank Claude Crampes, Laurent Gilotte, Alfred Galichon, Richard Green, David Salant, participants to the 2013 Toulouse Energy Markets conference and to the economics seminar at Imperial College, for very helpful comments and suggestions. Support from Electricité de France is gratefully acknowledged. All errors and ommissions are mine.

1 Introduction

The electricity industry has been restructured for about 20 years in many countries. Former regional or national monopolies have been dismantled. Electricity production and supply (retail) have been opened to competition. One essential objective of the restructuring was to push to the market decisions and risks associated with investment in electric power production (Joskow (2008)). Today, policy makers in Europe and the United States are concerned that incentives for investment are insufficient (Spees et al. (2013)). This article examines the impact of two key features of the electric power industry on generation investment: imperfect competition among producers, and constraints on the transmission grid. To my best knowledge, it is the first to do so.

In most countries, only a handful of companies compete to develop and operate electric power plants. While the number varies by country, less than ten in most European markets, more in most North American markets, no observer argues that the industry is perfectly competitive. An analysis of investment in power generation must therefore incorporate imperfect competition.

Constraints on the transmission grid split power markets in sub-markets. This is not surprising: historically, incumbents developed the transmission grid to move power within their service area. Interconnections were built primarily to provide reliability, not to facilitate trade. Maybe more surprising has been the difficulty faced by would-be developers of new transmission lines. Two reasons explain this quasi-impossibility: first, Not In My Back Yard (NIMBY) opposition by local communities, but also general environmental constraints and limitations. Second, economic difficulty in apportioning the costs and benefits of transmission expansion among all stakeholders (Hogan (2013)). For example, a proposed line through West Virginia in the United States would bring power from the coal fired plants in the Midwest to the consumption centers on the Eastern seashore. The West Virginians, power producers on the coast and consumers in the Midwest would bear the cost, while power producers in the Midwest and consumers on the shore would enjoy the benefit. This leads to challenging economics and public decision making.

Investors therefore incorporate the constraints on the transmission grid as they analyze possible generation investment: most energy companies develop and run power flow models that predict prices in different markets, taking into account transmission constraints, and confirmed and planned generation and transmission expansion.

For these reasons, it is essential to develop an understanding of the investment process in an imperfectly competitive industry in the presence of congestion on the transmission grid.

This article brings together three distinct strands of literature. Electrical engineering and operations research scientists, for example Schweppe et al. (1988), have determined the optimal vertically integrated investment plan from an engineering/economics perspective.

A second series of articles has examined imperfect competition in the spot market when transmission constraints are present (for example, Borenstein and Stoft (2001), Cardell et al. (1997), Léautier (2001), and more recently the empirical analysis by Wolak (2013)).

Finally, other articles have examined the investment decision for a single market. This literature

started with the peak-load pricing analysis of Boiteux (1949), Crew and Kleindorfer (1976), that examine the economic optimum. Borenstein and Holland (2005) determine the perfectly competitive outcome. Joskow and Tirole (2006) examine the perfect and imperfect competition cases. Zöttl (2011) develops a model of Cournot competition and investment in a single market. This article extends Zöttl (2011) analysis to include multiple markets, separated by a congested interconnection.

To my best knowledge, Ruderer and Zöttl (2012) is the closest to this work, that examines the impact of transmission pricing rules on investment, under perfect competition. This work thus extends Ruderer and Zöttl (2012) by incorporating imperfect competition.

This article uses the simplest network topology: two markets, linked by one interconnection. One technology is available in each market. The baseload technology, located in market 1, has lower marginal cost and higher investment cost than the peaking technology, located in market 2. This simple setup is more realistic than it seems. Real power networks consists of course of multiple interconnected zones, but to a first approximation, many can be represented by two zones: for example in Britain, north (gas fired production) and south (high London demand); upstate and downstate New York (separated by the Central East constraint); northern and southern California; and in Germany, north (off shore wind mills) and south (industrial Bavaria). Furthermore, constraints exist precisely because production costs differ, thus assuming a single technology by region is an adequate first approximation.

This article also assumes congestion on the grid is managed via Financial Transmission Rights (FTRs), a precise definition is provided later). Since FTRs are used in most US markets and are progressively implemented in Europe, this assumption provides a reasonable description of reality.

Finally, I consider symmetric generation firms. This is clearly less realistic. Further research will expand the results to richer distributions of ownership.

This article's scientific contribution is twofold: first, it characterizes the imperfectly competitive investment in the presence of transmission constraints (Proposition 1). If the interconnection is congested in only one direction, the aggregate cumulative capacity is not affected by the congestion, while the baseload capacity is simply the uncongested baseload capacity, weighted by the size of its domestic market, plus the interconnection capacity. If the interconnection is successively congested in both directions, the peaking capacity is the cumulated uncongested capacity, weighted by the size of its domestic market, plus the capacity of the interconnection, while the baseload capacity is the solution of a simple first-order condition. The impact of an interconnection capacity increase on installed generation capacity in each market is shown to have counterintuitive properties. In particular, the impact is reversed as congestion decreases.

Second, this article determines the marginal social value of interconnection capacity (Proposition 2): an increase in interconnection capacity reduces the short-term cost of congestion, but increases investment costs. While the net effect is always positive, it is less than is sometimes assumed.

Third, this article shows that an increase in interconnection capacity has an ambiguous impact on producers profits (Proposition 3): it increases the value of the FTR, but it also raises investment costs. The net effect may be positive or negative.

This article's contributions to the policy debate mirror its scientific contributions. First, policy makers should understand how constraints and expansions of the transmission grid impact installed generation capacity. Transmission expansion is often viewed as facilitating trade among existing assets. This analysis shows it also has an impact on the location of future assets, which should be incorporated in decision-making. Second, it suggests the benefits of transmission expansion may be overstated. Most analyses focus on the reduction in short-term congestion costs, and fail to properly include the costs associated with generation investment. Finally, ambiguity over the value of transmission expansion for producers suggests the latter may be reluctant to strongly advocate transmission enhancements. This latter point is well-known for short-term operating profits. This analysis extends the insights when opportunities to build new facilities are taken into account.

This article is structured as follows. Section 2 presents the setup and the equilibrium investment without transmission constraints, that closely follows Zöttl (2011). Section 3 derives the equilibrium investment when the interconnection is congested. Section 4 derives the marginal social value of interconnection capacity. Section 5 derives the marginal value of interconnection capacity for the producers. Finally, Section 6 presents concluding remarks and avenues for further research. Technical proofs are presented in the Appendix.

2 Setup and uncongested investment

2.1 Assumptions and definitions

Demand All customers are homogenous. Individual demand is D(p,t), where p > 0 is the electricity price, and $t \ge 0$ is the state of the world, distributed according to cumulative distribution F(.), and probability distribution f(.) = F'(.).

Assumption 1 $\forall t \geq 0, \forall q \leq Q$, the inverse demand P(Q, t) satisfies¹

1.

$$P_{q}(Q,t) < 0$$
 and $P_{q}(Q,t) < -qP_{qq}(Q,t)$.

2.

$$P_{t}\left(Q,t\right) > 0 \text{ and } P_{t}\left(Q,t\right) > q\left|P_{qt}\left(Q,t\right)\right|.$$

 $P_{q} < 0$ requires inverse demand to be downward sloping. $P_{q}\left(Q,t\right) < -qP_{qq}\left(Q,t\right)$ implies that the marginal revenue is decreasing with output

$$\frac{\partial^{2}}{\partial a^{2}}\left(qP\left(Q,t\right)\right)=2P_{q}\left(Q,t\right)+qP_{qq}\left(Q,t\right)<0,$$

and guarantees existence and unicity of a Cournot equilibrium.

¹Using the usual notation: for any function g(x,y), $g_x = \frac{\partial g}{\partial x}$, $g_y = \frac{\partial g}{\partial y}$, and g_{xx} , g_{xy} , and g_{yy} are the second derivatives.

 $P_t > 0$ orders the states of the world without loss of generality, $P_t(Q,t) > q |P_{qt}(Q,t)|$ implies that the marginal revenue is increasing with the state of the world

$$\frac{\partial^{2}}{\partial t \partial q} \left(q P\left(Q, t\right) \right) = P_{t}\left(Q, t\right) + q P_{qt}\left(Q, t\right) > 0,$$

and that the Cournot output and profit (defined later) are increasing.

Assumption 1 is met for example if demand is linear with constant slope P(Q, t) = a(t) - bQ, with b > 0 and a'(t) > 0.

Customers are located in two markets, indexed by i = 1, 2. Total mass of customers normalized to 1, a fraction $\theta_i \in [0, 1]$ of customers is located in market i. Demands in both markets are thus perfectly correlated.

Supply Two production technologies are available, indexed by i = 1, 2, and characterized by variable cost c_i and capital cost r_i , expressed in \in /MWh. Technology 1 is the baseload technology: $c_1 < c_2$ and $c_1 > c_2$ and $c_2 > c_3$. For example, technology 1 is nuclear generation, while technology 2 is gas-fired generation. Investing and using both technologies is assumed to be economically efficient. Precise sufficient conditions are provided below.

Technology 1 (resp. 2) can be installed in market 1 (resp. 2) only. This is not unrealistic: the mix of technologies chosen to produce electricity depends on the resource endowment of a market. For example, market 1 could be France, which uses nuclear generation, and market 2 could be Britain, which uses gas-fired generation, or market 1 one could be the western portion of the PJM market (coal), and market 2 could be the eastern sea shore of PJM (gas).

N symmetric producers compete à la Cournot in both markets. Each producer has access to both technologies.

Firms profits In state t, firm n produces $q_i^n(t)$ using technology i. Its cumulative production is $q^n(t)$. Aggregate production using technology i is $Q_i(t)$, which is also the aggregate production in market i. Q(t) is the aggregate cumulative production. If both markets are perfectly connected, firm n operating profit in state t is

$$\pi^{n}(t) = q^{n}(t) P(Q(t), t) - c_{1}q_{1}^{n}(t) - c_{2}q^{n}(t) = q^{n}(t) (P(Q(t), t) - c_{2}) + q_{1}^{n}(t) (c_{2} - c_{1}).$$

For i=1,2, firm n capacity invested in technology i is k_i^n , aggregate capacity invested technology i is $K_i = \sum_{n=1}^N k_i^n$. Similarly, producer n cumulative capacity is k^n , aggregate cumulative capacity is $K=\sum_{n=1}^N k^n$.

Critical states of the world and value functions The equilibrium production of a symmetric N-firm Cournot equilibrium for cost c is $Q^{C}(c,t)$, uniquely defined by

$$P\left(Q^{C}\left(c,t\right),t\right) + \frac{Q^{C}\left(c,t\right)}{N}P_{q}\left(Q^{C}\left(c,t\right),t\right) = c.$$

Consider a producer with marginal cost c > 0, capacity z > 0, while aggregate capacity is Z > 0. $\hat{t}(z, Z, c)$ uniquely defined by

$$P(Z,\widehat{t}(z,Z,c)) + zP_q(Z,\widehat{t}(z,Z,c)) = c$$

is the first state of the world for which the marginal revenue of this producer is equal to c, or equivalently, the first state of the world for which the Cournot output is equal to capacity z.

Define also the producer's expected operating profit minus the Cournot profit when its capacity is marginal

$$A\left(z,Z,c\right) = \int_{\widehat{t}\left(z,Z,c\right)}^{+\infty} \left(z\left(P\left(Z,t\right)-c\right) - \left(\frac{Q^{C}\left(c,t\right)}{N}\left(P\left(Q^{C}\left(c,t\right),t\right)-c\right)\right)\right) f\left(t\right) dt,$$

and the marginal value of capacity

$$\Psi\left(z,Z,c\right)=\int_{\widehat{t}\left(z,Z,c\right)}^{+\infty}\left(P\left(Z,t\right)+zP_{q}\left(Z,t\right)-c\right)f\left(t\right)dt.$$

 $\Psi(z,Z,c)$ is the derivative of A(z,Z,c) at a symmetric equilibrium, i.e., if $z=\frac{Z}{N}$:

$$\left.\frac{\partial A}{\partial z}\left(z,Z,c\right)+\frac{\partial A}{\partial Z}\left(z,Z,c\right)\right|_{z=\frac{Z}{N}}=\Psi\left(\frac{Z}{N},Z,c\right).$$

Finally, define

$$B\left(z,Z,c_{1},c_{2}\right)=A\left(z,Z,c_{1}\right)-A\left(z,Z,c_{2}\right)+\int_{0}^{+\infty}\frac{Q^{C}\left(c_{1},t\right)}{N}\left(P\left(Q^{C}\left(c_{1},t\right),t\right)-c_{1}\right)f\left(t\right)dt.$$

It is sometimes more convenient to express $B(z, Z, c_1, c_2)$ as

$$B(z, Z, c_{1}, c_{2}) = \int_{\widehat{t}(z, Z, c_{2})}^{\widehat{t}(z, Z, c_{2})} z \left(P(Z, t) - c_{1}\right) f(t) dt + \int_{\widehat{t}(z, Z, c_{2})}^{+\infty} z \left(c_{2} - c_{1}\right) f(t) dt + \int_{0}^{+\infty} \frac{Q^{C}(c_{1}, t)}{N} \left(P\left(Q^{C}(c_{1}, t), t\right) - c_{1}\right) f(t) dt + \int_{\widehat{t}(z, Z, c_{2})}^{+\infty} \frac{Q^{C}(c_{2}, t)}{N} \left(P\left(Q^{C}(c_{2}, t), t\right) - c_{2}\right) f(t) dt.$$

A(y, Y, c) and $B(y, Y, c_1, c_2)$ provide compact expressions of firm's profits, while $\Psi(y, Y, c)$ provides compact expressions of the first order conditions. To simplify the notation, I use $\hat{t}(Y, c) \equiv \hat{t}(\frac{Y}{N}, Y, c)$,

 $\Psi(Y,c) \equiv \Psi\left(\frac{Y}{N},Y,c\right), A(Y,c) \equiv A\left(\frac{Y}{N},Y,c\right), \text{ and } B(Y,c_1,c_2) \equiv B\left(\frac{Y}{N},Y,c_1,c_2\right) \text{ to characterize symmetric equilibria.}$

2.2 Equilibrium investment absent congestion

Lemma 1 (Zöttl) The unique symmetric equilibrium (K_1^U, K^U) of the investment then production game is characterized by

$$\Psi\left(K^{U}, c_{2}\right) = \int_{\widehat{t}\left(K^{U}, c_{2}\right)}^{+\infty} \left(P\left(K^{U}, t\right) + \frac{K^{U}}{N} P_{q}\left(K^{U}, t\right) - c_{2}\right) f\left(t\right) dt = r_{2}$$

$$\tag{1}$$

and

$$\Psi\left(K_{1}^{U},c_{1}\right) - \Psi\left(K_{1}^{U},c_{2}\right) = \int_{\widehat{t}\left(K_{1}^{U},c_{2}\right)}^{\widehat{t}\left(K_{1}^{U},c_{2}\right)} \left(P\left(K_{1}^{U},t\right) + \frac{K_{1}^{U}}{N}P_{q}\left(K_{1}^{U},t\right) - c_{1}\right)f\left(t\right)dt + \int_{\widehat{t}\left(K_{1}^{U},c_{2}\right)}^{+\infty} \left(c_{2} - c_{1}\right)f\left(t\right)dt \\
= r_{1} - r_{2}.$$
(2)

Proof. The reader is referred to Zöttl (2011) for the proof. Intuition for the result can be obtained by assuming firms play a symmetric equilibrium, and deriving the necessary first-order conditions. Suppose firms play a symmetric strategy: for all n = 1, ..., N, $k_1^n = \frac{K_1}{N}$ and $k^n = \frac{K}{N}$. Firms first play a N-firm Cournot game for cost c_1 . For $t \geq \hat{t}(K_1, c_1)$, all firms produce at their baseload capacity. Price is thus determined by the intersection of the (vertical) supply and the inverse demand curves. For $t \geq \hat{t}(K_1, c_2)$, all firms start using peaking technology, and play a N-firm Cournot game for cost c_2 . Finally, for $t \geq \hat{t}(K, c_2)$, all firms produce at their cumulative capacity, and the price is again set by the intersection of the (vertical) supply and the inverse demand curves. This yields expected profit

$$\Pi^{U}\left(k^{n},k_{1}^{n}\right) = \int_{0}^{\hat{t}\left(K_{1},c_{1}\right)} \frac{Q^{C}\left(c_{1},t\right)}{N} \left(P\left(Q^{C}\left(c_{1},t\right),t\right)-c_{1}\right) f\left(t\right) dt + \int_{\hat{t}\left(K_{1},c_{2}\right)}^{\hat{t}\left(K_{1},c_{2}\right)} k_{1}^{n} \left(P\left(K_{1},t\right)-c_{1}\right) f\left(t\right) dt + \int_{\hat{t}\left(K_{1},c_{2}\right)}^{\hat{t}\left(K_{1},c_{2}\right)} \left(\frac{Q^{C}\left(c_{2},t\right)}{N} \left(P\left(Q^{C}\left(c_{2},t\right),t\right)-c_{2}\right) + k_{1}^{n} \left(c_{2}-c_{1}\right)\right) f\left(t\right) dt + \int_{\hat{t}\left(K_{1},c_{2}\right)}^{+\infty} \left(k^{n} \left(P\left(K,t\right)-c_{2}\right) + k_{1}^{n} \left(c_{2}-c_{1}\right)\right) f\left(t\right) dt - \left(r_{1}-r_{2}\right) k_{1}^{n} - r_{2}k^{n},$$

which can be rewritten as

$$\Pi^{U}(k^{n}, k_{1}^{n}) = B(k_{1}^{n}, K_{1}, c_{1}, c_{2}) - (r_{1} - r_{2}) k_{1}^{n} + A(k^{n}, K, c_{2}) - r_{2}k^{n}.$$
(3)

 $\Pi^U(k^n,k_1^n)$ is separable in (k^n,k_1^n) . This is a fundamental economic property of the problem: the determination of the cumulative capacity and the baseload capacity are independent. Differentiating with respect to k^n (resp. k_1^n), then setting $k^n = \frac{K}{N}$ (resp. $k_1^n = \frac{K_1}{N}$) yields the first-order condition (1) (resp. (2)). The structure of the equilibrium is illustrated on Figure 1. By considering upward and downward deviations, Zöttl (2011) proves that $\left(\frac{K^U}{N}, \frac{K_1^U}{N}\right)$ is indeed the unique symmetric equilibrium,

if c_2 and c_1 are sufficiently different.

Cumulative capacity has value only when it is constrained, hence only states of the world $t \ge \hat{t}(K^U, c_2)$ appear in equation (1). As usual with Cournot games, a marginal capacity increase generates incremental margin $(P(K, t) - c_2)$ and reduces margin on all inframarginal units. Equilibrium capacity balances this gain against the marginal cost r_2 .

Similarly, only states of the world $t \geq \hat{t}\left(K_1^U, c_1\right)$ appear in equation (2). A marginal substitution of baseload for peaking capacity increases the marginal revenue when baseload capacity is constrained but not yet marginal, and reduces the cost of production by $(c_2 - c_1)$ in all of states where the peaking technology is marginal. Equilibrium capacity exactly balances this gain against the marginal cost of the substitution $(r_1 - r_2)$. An alternative interpretation is that a marginal substitution of one unit of baseload for peaking capacity substitutes $(\Psi(K_1, c_1) - r_1)$ for $(\Psi(K_1, c_2) - r_2)$. At the equilibrium, both values are equal.

Equations (1) and (2) are closely related to the expressions defining the optimal capacity. Define $\hat{t}_0(Z,c)$ and $\Psi_0(Z,c)$ by

$$P\left(Z,\widehat{t}_{0}\left(Z,c\right)\right)=c\ and\ \Psi_{0}\left(Z,c\right)=\int_{\widehat{t}_{0}\left(Z,c\right)}^{+\infty}\left(P\left(Z,t\right)-c\right)f\left(t\right)dt.$$

The optimal cumulative capacity K^* and baseload capacity K_1^* are respectively defined by

$$\Psi_0(K^*, c_2) = r_2 \text{ and } \Psi_0(K_1^*, c_1) - \Psi_0(K_1^*, c_2) = r_1 - r_2.$$

The equilibrium capacities are simply obtained by replacing inverse demand by marginal revenue in the first-order conditions.

I have sofar assumed existence and unicity of (K_1^U, K^U) . A set of necessary and sufficient conditions is:

Assumption 2 Necessary and sufficient conditions for existence of (K_1^U, K^U)

- 1. In every state of the world, the first unit produced is worth more than its marginal cost: $P(0,t) > c_2 \ \forall t \geq 0$; on average, the first unit produced is worth more than its long-term marginal cost: $\mathbb{E}[P(0,t)] > c_2 + r_2$.
- 2. Technology 2 exhibits higher long-term marginal cost than technology 1: $c_2 + r_2 > c_1 + r_1$.
- 3. Equilibrium cumulative capacity is higher using technology 2 than using technology 1:

$$\chi(c_2, r_2) > \chi(c_1, r_1),$$

where $\chi(c,r)$ is the unique solution to $\Psi(\chi(c,r),c)=r$.

4. c_2 and c_1 are sufficiently different.

The first part of Assumption 2 guarantees existence of unicity of $K^U > 0$ solution of first-order condition (1), its second part guarantees the existence and unicity of $K_1^U > 0$ solution of first-order condition (2), and its third part guarantees that $K^U > K_1^U$. The last part guarantees that there is no incentive for an upward deviation from K_1^U , hence that K_1^U is indeed an equilibrium. As will be shown below, this condition is not required when the interconnection is congested, thus I do not explicit it further.

3 Equilibrium investment when the interconnection is congested

We now introduce the possibility that the interconnection may be congested.

Congestion, Financial transmission Rights, and firms profits $\varphi(t)$ is the flow on the interconnection from market 1 to market 2 in state t. The power flowing on the interconnection is limited by the technical characteristics of the line, and reliability operating standards. The maximum flow on the interconnection from market 1 to market 2 (resp. from market 2 to market 1) is Φ^+ (resp. Φ^-). The transmission constraints are thus

$$-\Phi^{-} \leq \varphi(t) \leq \Phi^{+}$$
.

Congestion on the interconnection is managed using Financial Transmission Rights (FTRs, Hogan (1992)). Each firm owns (or has rights to) $\frac{1}{N}th$ of the available FTRs. I assume producers do not include the acquisition cost of FTRs in their analysis. For example, they are granted FTRs, as was the case in the Mid Atlantic market in the United States. Further work will examine how the equilibrium is modified when this assumption is relaxed.

If the line is not congested, each firm receives the single market price for its entire production, and no congestion revenue, as was the case in Section 2. Uncongested flows, prices, and quantities are illustrated on Figure 2.

If the interconnection is congested, $p_i(t)$, the price in market 1 reflects local supply and demand conditions. For example, if the interconnection is congested from market 1 to market 2,

$$\begin{cases} \theta_1 D\left(p_1\left(t\right),t\right) = Q_1\left(t\right) - \Phi^+ \\ \theta_2 D\left(p_2\left(t\right),t\right) = Q_2\left(t\right) + \Phi^+ \end{cases} \Leftrightarrow \begin{cases} p_1\left(t\right) = P\left(\frac{Q_1\left(t\right) - \Phi^+}{\theta_1},t\right) \\ p_2\left(t\right) = P\left(\frac{Q_2\left(t\right) + \Phi^+}{\theta_2},t\right) \end{cases}.$$

This is illustrated on Figure 3.

Each firm receives the local market price for its production in each market, plus the FTR payment: $(p_2(t) - p_1(t)) \frac{\Phi^+}{N}$ if the interconnection is congested from market 1 to market 2, $(p_1(t) - p_2(t)) \frac{\Phi^-}{N}$ if the interconnection is congested from market 2 to market 1.

If the interconnection is congested from market 1 to market 2, firm's n operating profit in state t

is thus

$$\pi^{n} = q_{1}^{n} (p_{1} - c_{1}) + q_{2}^{n} (p_{2} - c_{2}) + \frac{\Phi^{+}}{N} (p_{2} - p_{1})$$

$$= q_{1}^{n} \left(P \left(\frac{Q_{1} - \Phi^{+}}{\theta_{1}}, t \right) - c_{1} \right) + q_{2}^{n} \left(P \left(\frac{Q_{2} + \Phi^{+}}{\theta_{2}}, t \right) - c_{2} \right) + \frac{\Phi^{+}}{N} \left(P \left(\frac{Q_{2} + \Phi^{+}}{\theta_{2}}, t \right) - P \left(\frac{Q_{1} - \Phi^{+}}{\theta_{1}}, t \right) \right)$$

$$= \theta_{1} \frac{q_{1}^{n} - \frac{\Phi^{+}}{N}}{\theta_{1}} \left(P \left(\frac{Q_{1} (t) - \Phi^{+}}{\theta_{1}}, t \right) - c_{1} \right) + \theta_{2} \frac{q_{2}^{n} + \frac{\Phi^{+}}{N}}{\theta_{2}} \left(P \left(\frac{Q_{2} + \Phi^{+}}{\theta_{2}}, t \right) - c_{2} \right) + \frac{\Phi^{+}}{N} (c_{2} - c_{1}).$$

Define $\gamma_1^n = \frac{q_1^n - \frac{\Phi^+}{N}}{\theta_1}$, $\gamma_2^n = \frac{q_2^n + \frac{\Phi^+}{N}}{\theta_2}$, $X^+ = \frac{\Phi^+}{\theta_2}$ and $\Gamma_i = \sum_{n=1}^N \gamma_i^n$ for i = 1, 2. Then,

$$\pi^{n} = \theta_{1} \gamma_{1}^{n} \left(P\left(\Gamma_{1}, t\right) - c_{1} \right) + \theta_{2} \gamma_{2}^{n} \left(P\left(\Gamma_{2}, t\right) - c_{2} \right) + \theta_{2} \frac{X^{+}}{N} \left(c_{2} - c_{1} \right). \tag{4}$$

When the interconnection is congested, dynamics in each market are independent. Firms optimize separately in each market. γ_i^n is firm n decision variable in market i, that incorporates market size, the impact of imports (exports), and the value of FTRs. Define the adjusted baseload capacity for producer n as $x_1^n = \frac{k_1^n - \Phi^+}{\theta_1}$, and the aggregate adjusted baseload capacity as $X_1 = \frac{K_1 - \Phi^+}{\theta_1}$.

Similarly, if the interconnection is constrained from market 2 to market 1, producer n adjusted baseload (resp. peaking) capacity is $y_1^n = \frac{k_1^n + \frac{\Phi^-}{N}}{\theta_1}$ (resp. $y_2^n = \frac{k_2^n - \frac{\Phi^-}{N}}{\theta_2}$), and the aggregate adjusted baseload (resp. peaking) capacity is $Y_1 = \frac{K_1 + \Phi^-}{\theta_1}$ (resp. $Y_2 = \frac{K_2 - \Phi^-}{\theta_2}$).

Congestion regimes Analysis presented in Section 2 shows that the maximum flow from market 1 to market 2 occurs when baseload technology produces at capacity, and peaking technology is not yet turned on, and is equal to $\varphi(t) = \theta_2 K_1$. The maximum flow from market 2 to market 1 occurs when both technologies produce at capacity, and is equal to $\varphi(t) = K_1 - \theta_1 K$. Thus, different situations must be analyzed, represented in the (Φ^+, Φ^-) plane on Figure 4.

Suppose first $\theta_1 K_2^U \leq \theta_2 K_1^U$. Then, the interconnection is never congested if $\Phi^+ \geq \theta_2 K_1^U$, and congested from market 1 to market 2 if $\Phi^+ < \theta_2 K_1^U$ and $-\Phi^- < K_1 - \theta_1 K$. Analysis presented in Proposition 1 shows that this latter condition is equivalent to $(\Phi^+ + \Phi^-) \geq \theta_1 K_2^U$. If $(\Phi^+ + \Phi^-) < \theta_1 K_2^U$ the interconnection is congested in both directions. The hypothesis $\theta_1 K_2^U \leq \theta_2 K_1^U$ guarantees that this sequence is correct.

If $\theta_1 K_2^U > \theta_2 K_1^U$, there also exist a region of the plan (Φ^+, Φ^-) for which the interconnection is congested from market 2 to market 1.

To simplify the exposition, I assume $\theta_1 K_2^U \leq \theta_2 K_1^U$, which leads to all relevant cases: interconnection not congested, congested in one direction only, and congested successively in both directions.

Equilibrium investment The equilibrium is summarized in the following:

Proposition 1 Equilibrium generation mix (K_1^C, K^C) .

1. If $\Phi^+ \ge \theta_2 K_1^U$, the transmission line is never congested, $K^C = K^U$ and $K_1^C = K_1^U$.

2. If $\Phi^+ < \theta_2 K_1^U$ and $(\Phi^+ + \Phi^-) \ge \theta_1 K_2^U$, the transmission line is congested from market 1 to market 2. The cumulative installed capacity K^C is the cumulative uncongested capacity:

$$K^C = K^U, (5)$$

and the baseload capacity is the uncongested baseload capacity scaled down by its domestic market size $\theta_1 K_1^U$, plus the interconnection capacity Φ^+ :

$$X_1^C = K_1^U \Leftrightarrow K_1^C = \theta_1 K_1^U + \Phi^+. \tag{6}$$

3. If $(\Phi^+ + \Phi^-) < \theta_1 K_2^U$, the transmission line is first congested from market 1 to market 2, then from market 2 to market 1. The peaking capacity is the total capacity scaled down by its domestic market size $\theta_2 K^U$, plus the interconnection capacity Φ^- :

$$Y_2^C = K^U \Leftrightarrow K_2^C = \theta_2 K^U + \Phi^-, \tag{7}$$

while baseload capacity is determined implicitly as the unique solution of

$$\Psi(X_1^C, c_1) - \Psi(X_1^C, c_2) + \Psi(Y_1^C, c_2) = r_1.$$
(8)

Proof. The first point is evident. In the remainder of this proof, suppose $\Phi^+ < \theta_2 K_1^U$. We first need to prove that the line is indeed congested, i.e., that $\Phi^+ < \theta_2 K_1^C$. The proof of proceeds by contradiction. If $\Phi^+ > \theta_2 K_1^C$, the line would never be congested, hence $K_1^C = K_1^U$, and $\Phi^+ > \theta_2 K_1^U$, which contradicts the hypothesis. Then, to obtain intuition for the equilibrium profits, suppose firms play a symmetric strategy: for all n = 1, ..., N, $k_1^n = \frac{K_1}{N}$ and $k^n = \frac{K}{N}$. As long as the interconnection is not congested, firms use the baseload technology, and play a symmetric N-firm Cournot game for cost c_1 . Power flows from market 1, where production is located, to market 2.

For $t \ge \hat{t}(X^+, c_1)$, the transmission constraint is binding, before technology 1 is at capacity. Power flow from market 1 to market 2 is equal to the interconnection capacity Φ^+ . Both markets are independent. Consider first market 1. Applying equation (4) to market 1, firms play a symmetric Cournot game for cost c_1 , which sets the price in market 1. For $t \ge \hat{t}(X_1, c_1)$, technology 1 reaches capacity, and price in market 1 is determined by the intersection of the vertical supply curve at $(K_1 - \Phi^+)$ and the demand curves $\theta_1 D(p,t)$. Consider now market 2. First, price in market 2 is determined by the intersection of the vertical supply curve at Φ^+ and the demand curves $\theta_2 D(p,t)$. Then, for $t \ge \hat{t}(X^+, c_2)$, both technologies produce. Applying equation (4) to market 2, firms play a symmetric Cournot game for cost c_2 , which sets the price in market 2.

For $t \ge \hat{t}(X_1, c_2)$, prices in both markets are equal. The interconnection is no longer constrained, and we are back to the unconstrained case. Algebraic manipulations presented in Appendix A prove

that expected profit can be expressed as

$$\Pi^{n} = \theta_{1} \left(B\left(x_{1}^{n}, X_{1}, c_{1}, c_{2}\right) - \left(r_{1} - r_{2}\right) x_{1}^{n} \right) + \left(A\left(k^{n}, K, c_{2}\right) - r_{2}k^{n} \right) + \theta_{2} \left(B\left(X^{+}, c_{1}, c_{2}\right) - \left(r_{1} - r_{2}\right) \frac{1}{N}X^{+} \right). \tag{9}$$

Profits are again separable in (x_1^n, k^n) . If a symmetric equilibrium exists, it satisfies equations (5) and (6). This is illustrated on Figures 5a, 5b, and 5c. By considering deviations from the equilibrium candidate, Appendix A shows that $\left(\frac{K^C}{N}, \frac{X_1^C}{N}\right)$ for all n = 1, ..., N is indeed an equilibrium.

The above analysis has assumed that the line is never congested from market 2 to market 1. This is true if and only if

$$\varphi\left(t\right) = K_{1}^{C} - \theta_{1}K^{C} \ge -\Phi^{-} \Leftrightarrow \left(\theta_{1}K_{1}^{U} + \Phi^{+}\right) - \theta_{1}K^{U} \ge -\Phi^{-} \Leftrightarrow \Phi^{+} + \Phi^{-} \ge \theta_{1}\left(K^{U} - K_{1}^{U}\right) = \theta_{1}K_{2}^{U}$$

as announced. Suppose now $(\Phi^+ + \Phi^-) < \theta_1 K_2^U$. Nothing changes until $t = \hat{t}(X_1, c_2)$. For $t \ge \hat{t}(X_1, c_2)$, prices in both markets are equal, the interconnection is no longer constrained, firms play a symmetric Cournot game for cost c_2 .

For $t \ge \hat{t}(Y_1, c_2)$, the interconnection from market 2 to market 1 is congested before cumulative capacity is reached. Markets are again separated. Price in market 1 is determined by the intersection of the vertical supply curve at $(K_1 + \Phi^-)$ and the demand curves $\theta_1 D(p, t)$.

In market 2, taking their FTR revenue into account, producers play a symmetric Cournot game for cost c_2 . Finally, for $t \ge \hat{t}(Y_2, c_2)$, technology 2 produces at capacity. Price in market 2 is determined by the intersection of the vertical supply curve at $(K_2 - \Phi^-)$ and the demand curves $\theta_2 D(p, t)$. This is illustrated on Figure 6a, and 6b.

Appendix B proves that a firm expected profit is

$$\Pi^{n} = \theta_{1} \left(B\left(x_{1}^{n}, X_{1}, c_{1}, c_{2}\right) + A\left(y_{1}^{n}, Y_{1}, c_{2}\right) \right) - r_{1}k_{1}^{n} + \theta_{2} \left(A\left(y_{2}^{n}, Y_{2}, c_{2}\right) - r_{2}y_{2}^{n} \right) + \theta_{2}B\left(X^{+}, c_{1}, c_{2}\right) - r_{2}\frac{\Phi^{-}}{N}.$$

$$(10)$$

Then,

$$\begin{split} \frac{\partial \Pi^n}{\partial k_2^n}\bigg|_{k_2^n = \frac{K_2}{N}} &= \left. \frac{\partial A}{\partial x_2^n} \left(x_2^n, X_2, c_2\right) + \frac{\partial A}{\partial X_2} \left(x_2^n, X_2, c_2\right) \right|_{x_2^n = \frac{X_2}{N}} - r_2 \\ &= \left. \Psi\left(X_2, c_2\right) - r_2, \end{split}$$

and

$$\begin{split} \frac{\partial \Pi^{n}}{\partial k_{1}^{n}}\bigg|_{k_{1}^{n}=\frac{K_{1}}{N}} &= & \frac{\partial B}{\partial x_{1}^{n}}\left(x_{1}^{n},X_{1},c_{1},c_{2}\right) + \frac{\partial B}{\partial X_{1}}\left(x_{1}^{n},X_{1},c_{1},c_{2}\right) + \frac{\partial A}{\partial y_{1}^{n}}\left(y_{1}^{n},Y_{1},c_{2}\right) + \frac{\partial A}{\partial Y_{1}}\left(y_{1}^{n},Y_{1},c_{2}\right)\bigg|_{y_{1}^{n}=\frac{Y_{1}}{N}} - r_{1} \\ &= & \Psi\left(X_{1},c_{1}\right) - \Psi\left(X_{1},c_{2}\right) + \Psi\left(Y_{1},c_{2}\right) - r_{1}. \end{split}$$

If a symmetric equilibrium exists, it satisfies conditions (7) and (8). By considering upward and downward deviations, Appendix B proves that $\left(\frac{K_1^C}{N}, \frac{K_2^C}{N}\right)$ defined by equations (7) and (8) is in fact

Proposition 1 calls for a few observations. Suppose first interconnection is congested in one direction only, $\Phi^+ < \theta_2 K_1^U$ and $(\Phi^+ + \Phi^-) \ge \theta_1 K_2^U$. Congestion stops on peak. This appears counterintuitive. One would argue that, since peaking technology (located in market 2) has higher marginal cost than the baseload technology (located in market 1), once the interconnection becomes congested, it always remains so. This intuition turns out to be invalid, as it ignores the necessary recovery of investment cost: when the baseload technology produces at capacity, price in market 1 increases, and eventually reaches the marginal cost of the peaking technology.

As a consequence of the previous observation, congestion has no impact on the oligopolists' choice of total installed capacity. This may again appear surprising. The intuition is that total capacity is determined by its marginal value when total capacity is constrained. In these states of the world, the interconnection is no longer congested, and the peaking technology is price-setting. Thus congestion no longer matters.

For this reason, this result is robust to changes in the ownership structure of generation assets, the allocation of FTRs, or the method for congestion management (as long as no transmission charge is levied when the interconnection is not congested).

Let us now turn to the baseload technology. By assumption, baseload generation reaches capacity after the interconnection is congested (otherwise, there would never be congestion). Equation (9) shows that the economics of the adjusted baseload capacity X_1 are identical to those of the baseload capacity K_1 when the interconnection is not congested.

Congestion on the transmission line reduces the baseload capacity installed at market 1, and increases the peaking capacity installed at market 2. Equation (6) simple relationship between K_1^C and K_1^U results from the symmetry of asset ownership and the FTR allocation. However, the general insight should be robust to other specifications.

Consider now the heavily congested line, $(\Phi^+ + \Phi^-) < \theta_1 K_2^U$. In equilibrium, congestion from market 2 to market 1 depends not only on Φ^- , the interconnection capacity in that direction, but on the sum of interconnection capacities. This result may appear surprising. The intuition is that, as Φ^+ increases, so does the installed baseload capacity, hence the flow from market 1 to market 2. Thus, both Φ^+ and Φ^- contribute to reducing congestion from market 2 to market 1.

The peaking technology reaches capacity after the line is congested (similar to the baseload technology in the previous case). Thus, as equation (10) illustrates, the economics of the adjusted peaking capacity Y_2 are identical to those of the total capacity K when the interconnection is not congested. An increase in Φ^- raises K_2^C one for one. This result is robust to a change of ownership, as long as the N generators located in market 2 are entitled to the FTR payments from market 2 to market 1.

Baseload technology reaches capacity after the interconnection is congested in one direction, but before it gets congested in the other direction. Marginal value is thus $(\Psi(X_1, c_1) - \Psi(X_1, c_2))$ when the interconnection is congested into market 2, plus $\Psi(Y_1, c_2)$ when the interconnection is congested

into market 1. At the equilibrium, the total marginal value is equal to the marginal cost r_1 , as described by equation (8).

While $K_1^C(\Phi^+, \Phi^-)$ cannot be explicitly characterized, a few properties can be derived, summarized in the following:

Corollary 1 Suppose $(\Phi^+ + \Phi^-) \le \theta_2 K_2^U$, then

$$K_i^C(0,0) = \theta_i \chi(c_i, r_i), i = 1, 2,$$

and

$$0 < \frac{\partial K_1^C}{\partial \Phi^+} < 1 \ and \ \frac{\partial K_1^C}{\partial \Phi^-} = \frac{\partial K_1^C}{\partial \Phi^+} - 1 < 0.$$

Proof. The proof is presented in Appendix B. \blacksquare

When both markets are isolated, only technology i is available to serve demand in market i, hence equilibrium capacity is $K_i(0,0) = \theta_i \chi(c_i, r_i)$.

An increase in Φ^+ , the interconnection capacity from market 1 to market 2, leads to a less than one for one increase in the capacity installed in market 1: an increase in K_1 reduces $\Psi(Y_1, c_2)$, the marginal value of K_1 once the interconnection is congested into market 1, hence, *ceteris paribus*, leads to lower K_1 . Similarly, an increase in Φ^- , the interconnection capacity from market 2 to market 1 reduces the capacity installed in market 1 (and increases the capacity installed in market 2 one for one).

This analysis highlights the sometimes counter-intuitive impact interconnection expansion has on installed generation capacity. If both markets are isolated, imperfectly competitive producers install the autarky capacity $\theta_i \chi (c_i, r_i)$ in each market. If capacity is increased, for example by $\delta \Phi^+ = \delta \Phi^- = \delta \Phi$ such that $\delta \Phi^+ + \delta \Phi^- = 2\delta \Phi < \theta_2 K_2^U$, producers install $\delta K_2 = \delta \Phi$ additional capacity in market 2. They install more capacity in market 1 if and only if

$$\delta K_1 = \frac{\partial K_1^C}{\partial \Phi^+} \delta \Phi^+ + \frac{\partial K_1^C}{\partial \Phi^-} \delta \Phi^- = \left(2 \frac{\partial K_1^C}{\partial \Phi^+} - 1\right) \delta \Phi > 0 \Leftrightarrow \frac{\partial K_1^C}{\partial \Phi^+} > \frac{1}{2}.$$

This condition may or may not be met, depending on the value of the parameters. Thus, increasing the interconnection capacity has an ambiguous impact on installed capacity in market 1. This is slightly surprising as one would have expected that additional export capability would have led to higher baseload capacity.

Increased interconnection capacity also increases cumulative capacity, since

$$\delta K_1 + \delta K_2 = 2 \frac{\partial K_1^C}{\partial \Phi^+} \delta \Phi > 0.$$

Again, this is slightly surprising, as one would have expected that additional exchanges possibility lead to greater trade, hence to lower installed capacity. Furthermore, if $\frac{\partial K_1^C}{\partial \Phi^+} > \frac{1}{2}$, the cumulative capacity increase is more than 1 for 1.

If $2\delta\Phi \geq \theta_2 K_2^U$, the impact is almost opposite: aggregate capacity remains constant, and baseload capacity substitutes for peaking capacity.

Even in the simplest setting, the impact of increasing interconnection capacity on installed generation is sometimes surprising, and has opposite impacts depending on the level of congestion. In a real power grid, characterized by multiple technologies and multiple nodes, the complexity is much higher.

This suggests that policy makers should be extremely careful when assessing the impact of transmission capacity increase on installed generation.

Finally, as in the unconstrained case, the equilibrium capacities are obtained by replacing inverse demand by marginal revenue in the first-order conditions (see for example Léautier (2013)).

4 Marginal value of transmission capacity

The net surplus from consumption and investment is defined as

$$W\left(\Phi^{+},\Phi^{-}\right) = \mathbb{E}\left[\theta_{1}S\left(p_{1}\left(t\right),t\right) + \theta_{2}S\left(p_{2}\left(t\right),t\right) - c_{1}Q_{1}\left(t\right) - c_{2}Q_{2}\left(t\right)\right] - r_{2}K - (r_{2} - r_{1})K_{1}.$$

Proposition 2 Marginal value of transmission capacity

- 1. If $\Phi^+ \geq \theta_2 K_1^U$, the interconnection is never congested, hence its marginal value is equal to zero: $\frac{\partial W}{\partial \Phi^+} = \frac{\partial W}{\partial \Phi^-} = 0$.
- 2. If $\Phi^+ < \theta_2 K_1^U$ and $(\Phi^+ + \Phi^-) \ge \theta_1 K_2^U$, the marginal value of interconnection capacity from market 1 to market 2 is

$$\frac{\partial W}{\partial \Phi^{+}} = \int_{\widehat{t}(X^{+}, c_{1})}^{\widehat{t}(X^{+}, c_{2})} \left(P\left(X^{+}, t\right) - c_{1} \right) f\left(t\right) dt + \int_{\widehat{t}(X^{+}, c_{2})}^{+\infty} \left(c_{2} - c_{1} \right) - \left(r_{1} - r_{2} \right). \tag{11}$$

The marginal value of interconnection from market 2 to market 1 is equal to zero: $\frac{\partial W}{\partial \Phi^-} = 0$.

3. If $(\Phi^+ + \Phi^-) < \theta_1 K_2^U$, the marginal value of interconnection from market 1 to market 2 also includes the impact of Φ^+ on X_1^C and K_1^C :

$$\frac{\partial W}{\partial \Phi^{+}} = \int_{\widehat{t}(X^{+}, c_{2})}^{\widehat{t}(X^{+}, c_{2})} \left(P\left(X^{+}, t\right) - c_{1} \right) f\left(t\right) dt + \int_{\widehat{t}(X^{+}, c_{2})}^{+\infty} \left(c_{2} - c_{1} \right) f\left(t\right) dt
- \left(\int_{\widehat{t}(X_{1}^{C}, c_{2})}^{\widehat{t}(X_{1}^{C}, c_{2})} \left(P\left(X_{1}^{C}, t\right) - c_{1} \right) f\left(t\right) dt + \int_{\widehat{t}(X_{1}^{C}, c_{2})}^{+\infty} \left(c_{2} - c_{1} \right) f\left(t\right) dt \right)
- \left(\int_{\widehat{t}(X_{1}^{C}, c_{2})}^{\widehat{t}(X_{1}^{C}, c_{2})} \frac{X_{1}^{C}}{N} P_{q}\left(X_{1}^{C}, t\right) f\left(t\right) dt + \int_{\widehat{t}(Y_{1}^{C}, c_{2})}^{+\infty} \frac{Y_{1}^{C}}{N} P_{q}\left(Y_{1}^{C}, t\right) f\left(t\right) dt \right) \frac{\partial K_{1}^{C}}{\partial \Phi^{+}}.$$

The marginal value of interconnection from market 2 to market 1 includes the increased cost of

peaking capacity and the impact of Φ^- on K_1^C :

$$\frac{dW}{d\Phi^{-}} = \int_{\widehat{t}(Y_{1}^{C}, c_{2})}^{+\infty} \left(P\left(Y_{1}^{C}, t\right) - c_{2}\right) f(t) dt - r_{2}
- \left(\int_{\widehat{t}(X_{1}^{C}, c_{1})}^{\widehat{t}(X_{1}^{C}, c_{2})} \frac{X_{1}^{C}}{N} P_{q}\left(X_{1}^{C}, t\right) f(t) dt + \int_{\widehat{t}(Y_{1}^{C}, c_{2})}^{+\infty} \frac{Y_{1}^{C}}{N} P_{q}\left(Y_{1}^{C}, t\right) f(t) dt\right) \frac{\partial K_{1}^{C}}{\partial \Phi^{-}}.$$

Proof. The proof is presented in Appendix C.

If an interconnection is unconstrained, the marginal value of capacity is equal to zero.

If the interconnection is congested in one direction only, the marginal value of interconnection capacity is the value of the substitution between technologies it enables. Equation (11) extends to the imperfect competition case the optimal transmission capacity derived in the engineering literature (see for example Schweppe et al. (1988)). It includes imperfect competition (and differs from the engineering value) in the boundaries of the expectations. The congestion starts in state $\hat{t}(X^+, c_1)$ and stops in state $\hat{t}(X^+, c_2)$, later than if competition was perfect, since $\hat{t}_0(X^+, c_n) < \hat{t}(X^+, c_n)$.

Observe that

$$\lim_{\Phi^{+}\rightarrow\left(\theta_{2}K_{1}^{U}\right)^{-}}\frac{\partial W}{\partial\Phi^{+}}=-\int_{\widehat{t}\left(K_{1}^{U},c_{2}\right)}^{\widehat{t}\left(K_{1}^{U},c_{2}\right)}\frac{P_{q}\left(K_{1}^{U},t\right)}{N}f\left(t\right)dt>0:$$

the marginal value of interconnection is discontinuous at $\Phi^+ = \theta_2 K_1^U$: strictly positive on the left, equal to zero on the right. By contrast, the engineering marginal value of interconnection is continuous (and equal to zero at the boundary). This difference is the strategic effect: an increase in transmission capacity not only increases the technical efficiency, by allowing substitution of cheaper for more expensive power, but it also increases competitive intensity.

Finally, as indicated in equation (11), the marginal value from a welfare perspective includes the full value of the substitution: both the reduction in marginal cost and the increase in investment cost. This last term is often ignored by practitioners and policy makers. For example, the European Network of Transmission System Operators for Electricity Guideline for Cost Benefit Analysis of Grid Development Projects (ENTSO - E, (2013, pp. 31-35) appears to include only the gain in short-term variable costs, and to ignore the increase in investment costs. In the United States, merchant transmission lines requested to receive the value of their contribution to generation adequacy in the importing market, for example by being allowed to participate in capacity markets. In this case, if the capacity price was set at r_2 , the capital cost of the peaking technology, the marginal value of the line would estimated as the short-term congestion cost plus r_2 , thus overstating the true value by the entire capital cost of the baseload technology r_1 .

The increase in capital cost is far from insignificant in practice. Consider the following example: technology 1 is nuclear, and technology 2 is Combined Cycle Gas Turbine. The International Energy

Agency (IEA (2010)) provides the following estimates for the costs:

	1	2
c_n	11	49
$ r_n $	34	8

The marginal cost difference is $38 \in /MWh$. Suppose for simplicity the line is congested 100% of the time. This corresponds $38 \in per\ MW\ per\ hour$ on average. However, when the marginal value is properly computed, it becomes

$$\frac{\partial W}{\partial \Phi^+} = 38 - 26 = 12 \in per\ MW\ per\ hour,$$

which is less than a third of the initial value. This suggests that, by ignoring that producers take the transmission grid into account when deciding on expansion, policy makers overstate the value of transmission expansion.

Consider now the interconnection congested in both directions. Increasing Φ^+ has three effects. First, higher interconnection capacity enables the substitution of cheap for expensive power, as in the previous case. Second, for a given K_1 , increasing Φ^+ reduces X_1 , thus reduces net surplus. Finally, increasing Φ^+ increases baseload capacity (less than one for one), which then in turns increases net surplus.

Similarly, increasing Φ^- has three effects: for a given K_1 , it increases Y_1 , thus increases net surplus by $(P(Y_1,t)-c_2)$. Second, it leads to higher peaking capacity, at capital cost r_2 . Finally, it leads to a reduction in K_1^C , which reduces net surplus.

5 Marginal impact on interconnection capacity on producers profits

Proposition 3 If $\Phi^+ < \theta_2 K_1^U$ and $(\Phi^+ + \Phi^-) \ge \theta_1 K_2^U$, a marginal increase in interconnection capacity modifies the value of a FTR, but also increases the investment cost. The resulting impact on producers profits is ambiguous. For N=1 (monopoly), a marginal increase in interconnection capacity increases the monopolist profit. For N>1, a marginal increase in interconnection capacity reduce oligopolists' profit in a neighborhood of $\theta_2 K_1^U$.

If $(\Phi^+ + \Phi^-) < \theta_1 K_2^U$, two additional terms appear: first, the direct impact of Φ^+ on X_1^C (and Φ^- on Y_1^C); second, the indirect impact of Φ^+ and Φ^- through the change in baseload investment K_1^C . The resulting impact on producers profits remains ambiguous.

Proof. If $\Phi^+ < \theta_2 K_1^U$ and $(\Phi^+ + \Phi^-) \ge \theta_1 K_2^U$, differentiating equation (9) yields

$$\frac{d\Pi^{n}}{d\Phi^{+}} = \frac{1}{N} \left(\int_{\widehat{t}(X^{+},c_{2})}^{\widehat{t}(X^{+},c_{2})} \left(P\left(X^{+},t\right) + X^{+}P_{q}\left(X^{+},t\right) - c_{1} \right) f\left(t\right) dt + \int_{\widehat{t}(X^{+},c_{2})}^{+\infty} \left(c_{2} - c_{1}\right) f\left(t\right) dt - \left(r_{1} - r_{2}\right) \right) dt \\
= \frac{\partial B}{\partial X^{+}} \left(X^{+},c_{1},c_{2} \right) - \frac{r_{1} - r_{2}}{N}.$$

For N=1, $\frac{d\Pi^n}{d\Phi^+}=\Psi\left(X^+,c_1,c_2\right)-\left(r_1-r_2\right)$, thus $\frac{d\Pi^n}{d\Phi^+}\left(\theta_2K_1^U\right)=0$. Since $\Psi\left(.,c_1,c_2\right)$ is decreasing in its first argument, $\frac{d\Pi^n}{d\Phi^+}>0$ for $\Phi^+<\theta_2K_1^U$, which proves the first point.

For N > 1

$$\lim_{\Phi^{+} \to \left(\theta_{2} K_{1}^{U}\right)^{-}} \frac{d\Pi^{n}}{d\Phi^{+}} = \frac{N-1}{N} \int_{\widehat{t}\left(K_{1}^{U}, c_{2}\right)}^{\widehat{t}\left(K_{1}^{U}, c_{2}\right)} K_{1}^{U} P_{q}\left(K_{1}^{U}, t\right) f\left(t\right) dt < 0,$$

which proves the second point.

If $(\Phi^+ + \Phi^-) < \theta_1 K_2^U$, differentiation of equation (10), presented in Appendix D yields:

$$\frac{\partial \Pi^{n}}{\partial \Phi^{+}} = \frac{\partial B}{\partial X} \left(X^{+}, c_{1}, c_{2} \right) - \frac{\partial B}{\partial X} \left(X_{1}^{C}, c_{1}, c_{2} \right) \\
+ \left(\int_{\widehat{t}\left(Y_{1}^{C}, c_{2}\right)}^{+\infty} \frac{Y_{1}^{C}}{N} P_{q} \left(Y_{1}^{C}, t \right) f\left(t \right) dt + \int_{\widehat{t}\left(X_{1}^{C}, c_{1}\right)}^{\widehat{t}\left(X_{1}^{C}, c_{2}\right)} \frac{X_{1}^{C}}{N} P_{q} \left(X_{1}^{C}, t \right) f\left(t \right) dt \right) \frac{N-1}{N} \frac{\partial K_{1}^{C}}{\partial \Phi^{+}},$$

and

$$\frac{\partial \Pi^{n}}{\partial \Phi^{-}} = \frac{\partial A}{\partial Y_{1}^{C}} \left(Y_{1}^{C}, c_{2} \right) - \frac{r_{2}}{N} + \left(\int_{\widehat{t}\left(Y_{1}^{C}, c_{2}\right)}^{+\infty} \frac{Y_{1}^{C}}{N} P_{q}\left(Y_{1}^{C}, t\right) f\left(t\right) dt + \frac{X_{1}^{C}}{N} P_{q}\left(X_{1}^{C}, t\right) f\left(t\right) dt \right) \frac{N-1}{N} \frac{\partial K_{1}^{C}}{\partial \Phi^{-}} .$$

If $\Phi^+ < \theta_2 K_1^U$ and $(\Phi^+ + \Phi^-) \ge \theta_1 K_2^U$, increasing Φ^+ modifies the FTR revenue: it increases the volume, but it also reduces the price differential. The oligopolists take this effect into account, which is absent from the social value. Furthermore, increasing Φ^+ lead to a substitution of cheap for dear capacity, at cost $\left(\frac{r_1-r_2}{N}\right)$ for firm n. If N=1, the share of the FTR increase captured by the monopolist is high enough to compensate for the increased investment cost. This may not be the case for N>1, at least when the interconnection is lightly congested.

If $(\Phi^+ + \Phi^-) < \theta_1 K_2^U$, increasing Φ^+ has a direct impact: the change in the value of the FTR (term $\frac{\partial B}{\partial X}(X^+, c_1, c_2)$) minus the change in the value of operating profits through the direct impact of Φ^+ on X_1^C (term $\frac{\partial B}{\partial X}(X_1^C, c_1, c_2)$). This direct impact cannot be signed in general. Increasing Φ^+ also has an indirect impact: the change in competitors baseload investment (term $\frac{N-1}{N}\frac{\partial K_1^C}{\partial \Phi^+}$) times its impact on own profit (term $\int_{\widehat{t}(Y_1^C, c_2)}^{+\infty} \frac{Y_1^C}{N} P_q(Y_1^C, t) f(t) dt + \int_{\widehat{t}(X_1^C, c_2)}^{\widehat{t}(X_1^C, c_2)} \frac{X_1^C}{N} P_q(X_1^C, t) f(t) dt$). Since an increase in Φ^+ increases K_1^C , and an increase in competitors capacity reduces profits in Cournot games, the indirect impact is negative.

Similarly, increasing Φ^- has a direct impact, including increased investment cost, and an indirect impact. Since increasing Φ^- reduces competitors' baseload investment, the indirect impact is positive.

6 Conclusion

This article examines imperfectly competitive investment in electric power generation in the presence of congestion on the transmission grid. Under simple yet realistic assumptions, it precisely derives the technology mix as a function of the capacity of the transmission interconnection. In particular, it finds that, if the interconnection is congested in one direction only, the cumulative capacity is not affected by the congestion, while the baseload capacity is simply the uncongested baseload capacity, weighted by the size of its domestic market, plus the interconnection capacity. If the interconnection is successively congested in both directions, the peaking capacity is the cumulative uncongested capacity, weighted by the size its domestic market, plus the capacity of the interconnection, while the baseload capacity is the solution of a simple first-order condition. The marginal value of interconnection capacity is shown to generalize the expression obtained under perfect competition. It includes both a shortterm component, that captures the reduction in marginal cost from substituting cheaper for more expensive power, but also a long-term component, that captures the change in installed capacity. Finally, increasing interconnection is shown to have an ambiguous impact on producers' profits. For example, if the interconnection is congested in one direction only, increasing capacity increases a monopolist profit. On the other hand, if the line is almost not congested, it reduces oligopolists' profits.

The analysis presented here can be expanded in several directions. First, one can examine different transmission pricing rules, and different ownership structures. For example, it would be interesting to see how the results change if producers own only one technology. Second, one can examine other and more general network topologies and technology mixes. For example, one would like to confirm the conjecture that, in general, the Cournot investment can be obtained from the optimal investment by replacing demand by marginal revenues.

In addition, the analysis presented here can be used to examine various policy issues involving two interconnected markets. For example, one can determine the impact introducing a capacity market in one market, while the other one remains energy only.

References

- [1] M. Boiteux. La tarification des demandes en pointe: Application de la théorie de la vente au cout marginal. Revue Générale de l'Electricité, pages 321–40, August 1949.
- [2] S. Borenstein, J. Bushnell, and S. Stoft. The competitive effect of transmission capacity in a deregulated electricity industry. *The RAND Journal of Economics*, 31(2):294–325, Summer 2000.
- [3] S. Borenstein and S. Holland. On the efficiency of competitive electricity markets with time-invariant retail prices. RAND Journal of economics, 36:469–493, 2005.

- [4] J. B. Cardell, C. C. Hitt, and W. W. Hogan. Market power and strategic interaction in electricity networks. Resource and Energy Economics, 19(1-2):109-137, March 1997.
- [5] M. Crew and P. Kleindorfer. Peak load pricing with a diverse technology. *The Bell Journal of Economics*, 7(1):207–231, Spring 1976.
- [6] ENTSO-E. Guideline for cost benefit analysis of grid development projects, June 2013. Draft 12.
- [7] W. W. Hogan. Allocating costs very roughly commensurate with multiple transmission benefits, January 2013. Presentation to "The Economics of Energy Markets" conference, Toulouse, France.
- [8] IEA. Projected Cost of Generating Electricity. OECD/IEA, 2010.
- [9] P. Joskow and J. Tirole. Reliability and competitive electricity markets. *RAND journal of economics*, 38(1):60–84, Spring 2007.
- [10] P. L. Joskow. Lessons learned from electricity market liberalization. *The Energy Journal*, Special Issue on the Future of Electricity:9–42, 2008.
- [11] T.-O. Léautier. Transmission constraints and imperfect markets for power. *Journal of Regulatory Economics*, 19(1):27–54, 2001.
- [12] T.-O. Léautier. Marcel boiteux meets fred schweppe: Nodal peak load pricing, January 2013. Mimeo, Toulouse School of Economics.
- [13] D. Ruderer and G. Zöttl. The impact of transmission pricing in network industries. EPRG Working Paper 1214, June 2012.
- [14] F. Schweppe, M. Caramanis, R. Tabors, and R. Bohn. Spot Pricing of Electricity. Kluwer, Norwell, MA, 1988.
- [15] K. Spees, S. A. Newell, and J. P. Pfeifenberger. Capacity markets lessons learned from the first decade. *Economics of Energy and Environmental Policy*, 2(2), 2013.
- [16] F. A. Wolak. Measuring the competitiveness benefits of a transmission investment policy: The case of the alberta electricity market. Department of Economics, Stanford University, August 2012.
- [17] G. Zoettl. On optimal scarcity prices. International Journal of Industrial Organization, 29(5):589–605, September 2011.

A Equilibrium investment when $\Phi^+ < \theta_2 K_1^U$ and $(\Phi^+ + \Phi^-) \ge \theta_1 K_2^U$

A.1 Expected profits for a symmetric strategy

For $t \in [0, \hat{t}(X^+, c_1)]$, only baseload technology is producing and serving the entire market. Firms play a N-player Cournot game with marginal cost c_1 , hence the aggregate production in state t is

 $Q^{C}\left(c_{1},t\right)$. Since $\Phi^{+}<\theta_{2}K_{1}^{U}$, the transmission line becomes congested before baseload generation produces at capacity:

$$\theta_2 Q^C(c_1, t) = \Phi^+ \Leftrightarrow Q^C(c_1, t) = X^+ \Leftrightarrow t = \widehat{t}(X^+, c_1).$$

For $t \ge \hat{t}(X^+, c_1)$, as long as the interconnection is congested, both markets are independent. We first examine market 2. As long as the peaking technology is not turned on, price in market 2 is determined by the intersection of the vertical supply curve at Φ^+ , and the demand curves $\theta_2 D(p, t)$, thus $p_2(t) = P(X^+, t)$.

From equation (4), technology 2 is turned on as soon as

$$\left. \frac{\partial \pi^n}{\partial q_2^n} \right|_{q_2^n(t)=0} = 0 \Leftrightarrow \left. \frac{\partial \pi^n}{\partial \gamma_2^n} \right|_{\gamma_2^n(t)=\frac{X^+}{N}} = P\left(X^+,t\right) - c_2 + \frac{X^+}{N} P_q\left(X^+,t\right) = 0 \Leftrightarrow t = \widehat{t}\left(X^+,c_2\right).$$

As expected, the decision to turn-on the peaking technology is independent of the conditions in market 1. Thus, for $t \in [\hat{t}(X^+, c_1), \hat{t}(X^+, c_2)], p_2(t) = P(X^+, t)$.

For $t \in \left[\widehat{t}\left(X^{+}, c_{2}\right), \widehat{t}\left(X_{1}, c_{2}\right)\right]$, the peaking technology produces $\Gamma_{2} = Q^{C}\left(c_{2}, t\right)$.

To understand the upper bound $\hat{t}(X_1, c_2)$, we now turn to market 1. For $t \geq \hat{t}(X^+, c_1)$, producers in market 1 compete à la Cournot, thus $\gamma_1^n = \frac{Q^C(c_1, t)}{N}$. This lasts until the baseload technology reaches capacity:

$$Q^{C}(c_1,t) = X_1 \Leftrightarrow t = \widehat{t}(X_1,c_1).$$

For $t \ge \hat{t}(X_1, c_1)$, price in market 1 is determined by the intersection of the vertical supply curve $(K_1 - \Phi^+)$ and the demand curves $\theta_1 D(p, t)$, thus $p_1(t) = P(X_1, t)$.

 $p_{1}\left(t\right)$ increases until it reaches the price is market 2, $p_{2}\left(t\right)=P\left(Q^{C}\left(c_{2},t\right),t\right)$:

$$X_1 = Q^C(c_2, t) \Leftrightarrow t = \widehat{t}(X_1, c_2).$$

This characterization of equilibria assumes that the baseload technology reaches capacity before the peaking technology. This is proven below:

Lemma 2 Assumption 2 implies that $\hat{t}(X_1, c_2) \leq \hat{t}(X_2, c_2)$.

Proof. The proof proceeds by contradiction. Suppose $\hat{t}(X_2, c_2) < \hat{t}(X_1, c_2)$: peaking technology reaches capacity before price in market 1 reaches c_2 . Then, the line is always congested and

$$X_{2} = \chi(c_{2}, r_{2}) \text{ and } X_{1} = \chi(c_{1}, r_{1}).$$

Thus,

$$\widehat{t}\left(X_{2},c_{2}\right)<\widehat{t}\left(X_{1},c_{2}\right)\Leftrightarrow X_{2}< X_{1}\Leftrightarrow\chi\left(c_{2},r_{2}\right)<\chi\left(c_{1},r_{1}\right)$$

which is contrary to assumption 2. Thus, $\widehat{t}(X_2, c_2) < \widehat{t}(X_1, c_2)$ leads to a contradiction, which proves the lemma.

For $t \geq \hat{t}(X_1, c_2)$, the interconnection is no longer constrained, and we are back to the unconstrained case.

To simplify the expressions, it is useful to introduce the expected Cournot profits over an interval

$$I^{C}\left(c,a,b\right) = \int_{a}^{b} \frac{Q^{C}\left(c,t\right)}{N} \left(P\left(Q^{C}\left(c,t\right),t\right) - c\right) f\left(t\right) dt \ and \ I^{C}\left(c,a\right) = \int_{a}^{+\infty} \frac{Q^{C}\left(c,t\right)}{N} \left(P\left(Q^{C}\left(c,t\right),t\right) - c\right) f\left(t\right) dt$$

Expected profits can be expressed as

$$\Pi^{n} = I^{C}\left(c_{1}, 0, \hat{t}\left(X^{+}, c_{1}\right)\right) \\
+ \theta_{1}\left(I^{C}\left(c_{1}, \hat{t}\left(X^{+}, c_{1}\right), \hat{t}\left(X_{1}, c_{1}\right)\right) + \int_{\hat{t}(X_{1}, c_{2})}^{\hat{t}(X_{1}, c_{2})} x_{1}^{n}\left(P\left(X_{1}, t\right) - c_{1}\right) f\left(t\right) dt\right) \\
+ \theta_{2}\int_{\hat{t}(X^{+}, c_{2})}^{\hat{t}(X^{+}, c_{2})} \frac{X^{+}}{N}\left(P\left(X^{+}, t\right) - c_{1}\right) f\left(t\right) dt \\
+ \theta_{2}\left(I^{C}\left(c_{2}, \hat{t}\left(X^{+}, c_{2}\right), \hat{t}\left(X_{1}, c_{2}\right)\right) + \int_{\hat{t}(X^{+}, c_{2})}^{\hat{t}(X_{1}, c_{2})} \frac{X^{+}}{N}\left(c_{2} - c_{1}\right) f\left(t\right) dt\right) \\
+ I^{C}\left(c_{2}, \hat{t}\left(X_{1}, c_{2}\right), \hat{t}\left(K, c_{2}\right)\right) + \int_{\hat{t}(X_{1}, c_{2})}^{\hat{t}(K, c_{2})} k_{1}^{n}\left(c_{2} - c_{1}\right) f\left(t\right) dt \\
+ \int_{\hat{t}(K, c_{2})}^{+\infty} \left(k^{n}\left(P\left(K, t\right) - c_{2}\right) + k_{1}^{n}\left(c_{2} - c_{1}\right)\right) f\left(t\right) dt - \left(r_{1} - r_{2}\right) k_{1}^{n} - r_{2}k^{n}.$$

Observing that $k_1^n = \theta_1 x_1^n + \Phi^+$, then rearranging terms yields

$$\Pi^{n} = \theta_{1}x_{1}^{n} \left(\int_{\widehat{t}(X_{1},c_{2})}^{\widehat{t}(X_{1},c_{2})} x_{1}^{n} \left(P\left(X_{1},t\right) - c_{1} \right) f\left(t\right) dt + \int_{\widehat{t}(X_{1},c_{2})}^{+\infty} \left(c_{2} - c_{1} \right) - \left(r_{1} - r_{2} \right) \right) \\
+ \int_{\widehat{t}(K,c_{2})}^{+\infty} k^{n} \left(P\left(K,t\right) - c_{2} \right) f\left(t\right) dt - r_{2}k^{n} \\
+ \theta_{2} \frac{X^{+}}{N} \left(\int_{\widehat{t}(X^{+},c_{2})}^{\widehat{t}(X^{+},c_{2})} \left(P\left(X^{+},t\right) - c_{1} \right) f\left(t\right) dt + \int_{\widehat{t}(X^{+},c_{2})}^{+\infty} \left(c_{2} - c_{1} \right) f\left(t\right) dt - \left(r_{1} - r_{2} \right) \right) \\
+ I^{C} \left(c_{1}, 0, \widehat{t}\left(X^{+}, c_{1}\right) \right) + \theta_{1}I^{C} \left(c_{1}, \widehat{t}\left(X^{+}, c_{1}\right), \widehat{t}\left(X_{1}, c_{2}\right) \right) \\
+ \theta_{2}I^{C} \left(c_{2}, \widehat{t}\left(X^{+}, c_{2}\right), \widehat{t}\left(X_{1}, c_{2}\right) \right) + I^{C} \left(c_{2}, \widehat{t}\left(X_{1}, c_{2}\right), \widehat{t}\left(K, c_{2}\right) \right).$$

Introducing the necessary integrals I^C yields

$$\Pi^{n} = \theta_{1} \left(\int_{\widehat{t}(X_{1},c_{2})}^{\widehat{t}(X_{1},c_{2})} x_{1}^{n} \left(P\left(X_{1},t\right) - c_{1} \right) f\left(t\right) dt - I^{C} \left(c_{1}, \widehat{t}\left(X_{1},c_{1}\right), \widehat{t}\left(X_{1},c_{2}\right) \right) \right) \\
+ \theta_{1} \left(\int_{\widehat{t}(X_{1},c_{2})}^{+\infty} \left(c_{2} - c_{1} \right) x_{1}^{n} - \left(r_{1} - r_{2} \right) x_{1}^{n} \right) \\
+ \int_{\widehat{t}(K,c_{2})}^{+\infty} k^{n} \left(P\left(K,t\right) - c_{2} \right) f\left(t\right) dt f\left(t\right) dt - I^{C} \left(c_{2}, \widehat{t}\left(K,c_{2}\right) \right) - r_{2}k^{n} \\
+ \theta_{2} \left(\int_{\widehat{t}(X^{+},c_{2})}^{\widehat{t}(X^{+},c_{2})} \frac{X^{+}}{N} \left(P\left(X^{+},t\right) - c_{1} \right) f\left(t\right) dt - I^{C} \left(c_{1}, \widehat{t}\left(X^{+},c_{1}\right), \widehat{t}\left(X^{+},c_{2}\right) \right) - \left(r_{1} - r_{2} \right) \frac{X^{+}}{N} \right) \\
+ I^{C} \left(c_{1}, 0 \right),$$

thus

$$\Pi^{n} = \theta_{1} \left(B\left(x_{1}^{n}, X_{1}, c_{1}, c_{2}\right) - \left(r_{1} - r_{2}\right) x_{1}^{n} \right) + \left(A\left(k^{n}, K, c_{2}\right) - r_{2}k^{n} \right) + \theta_{2} \left(B\left(X^{+}, c_{1}, c_{2}\right) - \left(r_{1} - r_{2}\right) \frac{1}{N}X^{+} \right),$$

which is equation (9).

A.2 Proof of equilibrium, peaking technology

Since the interconnection is no longer saturated when the peaking technology reaches capacity, the proof of the unconstrained case applies.

A.3 Proof of equilibrium baseload technology, downward deviation

Consider a downward deviation by producer 1: for all $n \ge 1$, $k^C = \frac{K^C}{N}$, for all n > 1, $x_1^C = \frac{K_1^C - \Phi^+}{N} = \frac{K_1^U}{N}$, while $x_1^1 \le x_1^C$.

As we consider downward (and later upward) deviations, we introduce two additional functions. The symmetric equilibrium strategy for (N-1) firms competing à la Cournot for marginal cost c in state t, while the last firm produces y is $\xi^{N-1}(y,c,t)$, uniquely defined by

$$P(y + (N-1)\xi^{N-1}, t) + \xi^{N-1}P_q(y + (N-1)\xi^{N-1}, t) = c.$$

Similarly, the monopoly output for a firm with marginal cost c in state t, while the (N-1) other firms each produces y is $\xi^{M}(y,c,t)$ uniquely defined by

$$P((N-1)y + \xi^{M}, t) + \xi^{M}P_{q}((N-1)y + \xi^{M}, t) = c.$$

A.3.1 Small downward deviation

Consider first small downward deviations, such that the interconnection is congested before the base-load technology produces at capacity, as illustrated on Figure 7:

$$X^+ < X_1 \Leftrightarrow X^+ < K_1$$
.

As previously, for $t \leq \hat{t}(X^+, c_1)$, firms compete à la Cournot for marginal cost c_1 . Each produces $\frac{Q^C(c_1, t)}{N}$.

Consider now $t \ge \hat{t}(X^+, c_1)$. Consider first market 1. For $t \ge \hat{t}(X^+, c_1)$, firms play a symmetric equilibrium $\gamma_1^n = \frac{Q^C(c_1, t)}{N}$. This lasts until

$$\gamma_1^n = \frac{Q^C(c_1, t)}{N} = x_1^1 = t = \hat{t}(x_1^1, Nx_1^1, c_1).$$

For $t \ge \hat{t}\left(x_1^1, Nx_1^1, c_1\right)$, firm 1's adjusted production is x_1^1 . Adjusted production for the (N-1) larger firms is $\gamma_1^n = \xi^{N-1}\left(x_1^1, c_1, t\right)$. Then, these firms produce at their baseload capacity when

$$\gamma_{1}^{n}\left(t\right) = x_{1}^{C} \Leftrightarrow P\left(x_{1}^{1} + \left(N-1\right)x_{1}^{C}, t\right) + x_{1}^{C}P\left(x_{1}^{1} + \left(N-1\right)x_{1}^{C}, t\right) = c_{1} \Leftrightarrow t = \hat{t}\left(x_{1}^{C}, X_{1}, c_{1}\right).$$

For $t \in [\hat{t}(x_1^C, X_1, c_1), \hat{t}(X_1, c_2)]$, all firms produce at baseload capacity. To understand the upper bound $\hat{t}(X_1, c_2)$, we now turn to market 2.

For $t \in [\hat{t}(X^+, c_1), \hat{t}(X^+, c_2)]$, peaking technology is not yet turned on.

For $t \geq \hat{t}(X^+, c_2)$, all firms turn on peaking technology and play the symmetric equilibrium $\gamma_2^n = \frac{Q^C(c_2, t)}{N}$. Then, prices in both markets are equal when

$$P(X_1,t) = P(Q^C(c_2,t),t) \Leftrightarrow X_1 = Q^C(c_2,t) \Leftrightarrow t = \hat{t}(X_1,c_2).$$

For $t \geq \hat{t}(X_1, c_2)$, nothing changes compared to the symmetric equilibrium.

This yields expected profit

$$\begin{split} \Pi^{1} &= I^{C}\left(c_{1},0,\hat{t}\left(X^{+},c_{1}\right)\right) \\ &+ \theta_{1}I^{C}\left(c_{1},\hat{t}\left(X^{+},c_{1}\right),\hat{t}\left(x_{1}^{1},Nx_{1}^{1},c_{1}\right)\right) \\ &+ \theta_{1}\int_{\hat{t}\left(x_{1}^{1},Xx_{1},c_{1}\right)}^{\hat{t}\left(x_{1}^{2},X_{1},c_{1}\right)} x_{1}^{1}\left(P\left(x_{1}^{1}+\left(N-1\right)\xi^{N-1},t\right)-c_{1}\right)f\left(t\right)dt \\ &+ \theta_{1}\int_{\hat{t}\left(x_{1}^{1},Nx_{1}^{1},c_{1}\right)}^{\hat{t}\left(X_{1},c_{2}\right)} x_{1}^{1}\left(P\left(X_{1},t\right)-c_{1}\right)f\left(t\right)dt \\ &+ \theta_{2}\frac{X^{+}}{N}\int_{\hat{t}\left(X^{+},c_{2}\right)}^{\hat{t}\left(X^{+},c_{2}\right)} \left(P\left(X^{+},t\right)-c_{1}\right)f\left(t\right)dt \\ &+ \theta_{2}\left(I^{C}\left(c_{2},\hat{t}\left(X^{+},c_{2}\right),\hat{t}\left(X_{1},c_{2}\right)\right)+\frac{X^{+}}{N}\int_{\hat{t}\left(X^{+},c_{2}\right)}^{\hat{t}\left(X_{1},c_{2}\right)}\left(c_{2}-c_{1}\right)f\left(t\right)dt \right) \\ &+ I^{C}\left(c_{2},\hat{t}\left(X_{1},c_{2}\right),\hat{t}\left(K^{U},c_{2}\right)\right)+\int_{\hat{t}\left(X_{1},c_{2}\right)}^{\hat{t}\left(K^{U},c_{2}\right)} k_{1}^{1}\left(c_{2}-c_{1}\right)f\left(t\right)dt \\ &+\int_{\hat{t}\left(K^{U},c_{2}\right)}^{+\infty}\left(k^{U}\left(P\left(K^{U},t\right)-c_{2}\right)+k_{1}^{1}\left(c_{2}-c_{1}\right)\right)f\left(t\right)dt-\left(r_{1}-r_{2}\right)k_{1}^{1}-r_{2}k^{U}. \end{split}$$

Since output is continuous with respect to t, all functions are also continuous with respect to t. Thus, only the derivative of the integrands matters. Then,

$$\frac{\partial \Pi^{1}}{\partial k_{1}^{1}} = \int_{\hat{t}(x_{1}^{C}, X_{1}, c_{1})}^{\hat{t}(x_{1}^{C}, X_{1}, c_{1})} \left(P\left(x_{1}^{1} + (N-1)\xi^{N-1}, t\right) + x_{1}^{1} \left(1 + (N-1)\frac{\partial \xi^{N-1}}{\partial x_{1}^{1}}\right) P_{q} - c_{1} \right) f\left(t\right) dt
+ \int_{\hat{t}(x_{1}^{C}, X_{1}, c_{1})}^{\hat{t}(X_{1}, c_{2})} \left(P\left(X_{1}, t\right) + x_{1}^{1} P_{q}\left(X_{1}, t\right) - c_{1} \right) f\left(t\right) dt + \int_{\hat{t}(X_{1}, c_{2})}^{+\infty} \left(c_{2} - c_{1}\right) f\left(t\right) dt - \left(r_{1} - r_{2}\right).$$

The first-order condition defining ξ^{N-1} is

$$P\left(x_{1}^{1}+\left(N-1\right)\xi^{N-1},t\right)+\xi^{N-1}P_{q}\left(x_{1}^{1}+\left(N-1\right)\xi^{N-1},t\right)=c_{1},$$

thus

$$P + x_1^1 \left(1 + (N-1) \frac{\partial \xi^{N-1}}{\partial x_1^1} \right) P_q - c_1 = -\left(\xi^{N-1} - x_1^1 - (N-1) \frac{\partial \xi^{N-1}}{\partial x_1^1} \right) P_q \ge 0$$

since $\xi^{N-1} \ge x_1^1$, $\frac{\partial \xi^{N-1}}{\partial x_1^1} < 0$ since quantities are substitutes, and $P_q < 0$. Thus, the first integral is positive.

Substituting the first-order condition (8) defining x_1^C in the last three terms yields

$$\begin{split} E_1 &= \int_{\hat{t}\left(X_1^C, X_1, c_1\right)}^{\hat{t}\left(X_1, c_2\right)} \left(P\left(X_1, t\right) + x_1^1 P_q\left(X_1, t\right) - c_1\right) f\left(t\right) dt + \int_{\hat{t}\left(X_1, c_2\right)}^{+\infty} \left(c_2 - c_1\right) f\left(t\right) dt - \left(r_1 - r_2\right) \right. \\ &= \int_{\hat{t}\left(X_1^C, X_1, c_1\right)}^{\hat{t}\left(X_1, c_2\right)} \left(P\left(X_1, t\right) + x_1^1 P_q\left(X_1, t\right) - c_1\right) f\left(t\right) dt - \int_{\hat{t}\left(X_1^C, c_2\right)}^{\hat{t}\left(X_1^C, c_2\right)} \left(P\left(X_1^C, t\right) + x_1^C P_q\left(X_1^C, t\right) - c_1\right) f\left(t\right) dt \\ &+ \int_{\hat{t}\left(X_1, c_2\right)}^{\hat{t}\left(X_1^C, c_2\right)} \left(c_2 - c_1\right) f\left(t\right) dt \\ &= \int_{\hat{t}\left(X_1^C, c_2\right)}^{\hat{t}\left(X_1^C, c_2\right)} \left(P\left(X_1, t\right) + x_1^1 P_q\left(X_1, t\right) - c_1\right) f\left(t\right) dt - \int_{\hat{t}\left(X_1, c_2\right)}^{\hat{t}\left(X_1^C, c_2\right)} \left(P\left(X_1^C, t\right) + x_1^C P_q\left(X_1^C, t\right) - c_2\right) f\left(t\right) dt \\ &+ \int_{\hat{t}\left(X_1^C, c_2\right)}^{\hat{t}\left(X_1^C, c_2\right)} \left(P\left(X_1, t\right) + x_1^1 P_q\left(X_1, t\right) - \left(P\left(X_1^C, t\right) + x_1^C P_q\left(X_1^C, t\right)\right)\right) f\left(t\right) dt. \end{split}$$

Since $x_1^C \ge x_1^1$, $\hat{t}\left(x_1^C, X_1, c_1\right) \ge \hat{t}\left(x_1^1, X_1, c_1\right)$, thus the first integral is positive. The second integral is negative since $t \le \hat{t}\left(X_1^C, c_2\right)$. Finally, the last integral is positive since $x_1^C \ge x_1^1$ and the marginal revenue is decreasing. Thus $E_1 > 0$, hence $\frac{\partial \Pi}{\partial k_1^1} > 0$: no downward deviation is profitable.

A.3.2 Large downward deviation

Suppose now the downward deviation is so large that firm 1 reaches baseload capacity before the line is constrained, $\hat{t}(k_1^1, Nk_1^1, c_1) < \hat{t}(X^+, c_1)$.

If the (N-1) other firms reach baseload capacity before the line is constrained, the line is never constrained. Thus, applying the analysis of the unconstrained case, no downward deviation is profitable.

Suppose now the line is constrained before the peaking technology is turned-on (and before the (N-1) other firms produce at baseload capacity). The structure of the profit function is illustrated on Figure 8. For $t \in [\hat{t}(k_1^1, Nk_1^1, c_1), \hat{t}(X^+, c_1)]$, firm 1 produces at its capacity k_1^1 , while the (N-1) other firms play a symmetric Cournot equilibrium $\xi^{N-1}(k_1^1, c_1, t)$. For $t \geq \hat{t}(X^+, c_1)$, the interconnection is constrained, and we are back to the previous case. To simplify the exposition, I present only the relevant terms, i.e., terms that include x_1^1 (or k_1^1) in the integrand. D_2 , the sum of the relevant terms is

$$D_{2} = \int_{\hat{t}(X_{1}^{+},c_{1})}^{\hat{t}(X_{1}^{+},c_{1})} k_{1}^{1} \left(P\left(k_{1}^{1}+\left(N-1\right)\xi^{N-1}\left(k_{1}^{1},c_{1},t\right),t\right)-c_{1}\right) f\left(t\right) dt$$

$$+\theta_{1} x_{1}^{1} \int_{\hat{t}(X_{1}^{+},c_{1})}^{\hat{t}(X_{1}^{C},X_{1},c_{1})} \left(P\left(x_{1}^{1}+\left(N-1\right)\xi^{N-1}\left(x_{1}^{1},c_{1},t\right),t\right)-c_{1}\right) f\left(t\right) dt$$

$$+\theta_{1} x_{1}^{1} \left(\int_{\hat{t}(X_{1}^{+},c_{1})}^{\hat{t}(X_{1},c_{2})} \left(P\left(X_{1},t\right)-c_{1}\right) f\left(t\right) dt + \int_{\hat{t}(X_{1},c_{2})}^{+\infty} \left(c_{2}-c_{1}\right) f\left(t\right) dt - \left(r_{1}-r_{2}\right) \right).$$

Then,

$$\begin{split} \frac{\partial \Pi^{1}}{\partial k_{1}^{1}} &= \int_{\hat{t}\left(x_{1}^{+}, k_{1}\right)}^{\hat{t}\left(X^{+}, c_{1}\right)} \left(P\left(k_{1}^{1} + (N-1)\,\xi^{N-1}, t\right) + k_{1}^{1} \left(1 + (N-1)\,\frac{\partial \xi^{N-1}}{\partial k_{1}^{1}}\right) P_{q} - c_{1}\right) f\left(t\right) dt \\ &+ \int_{\hat{t}\left(X^{+}, k_{1}, c_{1}\right)}^{\hat{t}\left(x_{1}^{C}, X_{1}, c_{1}\right)} \left(P\left(x_{1}^{1} + (N-1)\,\xi^{N-1}, t\right) + x_{1}^{1} \left(1 + (N-1)\,\frac{\partial \xi^{N-1}}{\partial x_{1}^{1}}\right) P_{q} - c_{1}\right) f\left(t\right) dt \\ &+ \theta_{1} \left(\int_{\hat{t}\left(x_{1}^{C}, X_{1}, c_{1}\right)}^{\hat{t}\left(X_{1}, c_{2}\right)} \left(P\left(X_{1}, t\right) + x_{1}^{1} P_{q}\left(X_{1}, t\right) - c_{1}\right) f\left(t\right) dt + \int_{\hat{t}\left(X_{1}, c_{2}\right)}^{+\infty} \left(c_{2} - c_{1}\right) f\left(t\right) dt - (r_{1} - r_{2})\right). \end{split}$$

As for small downward deviations, inserting the first-order conditions defining $\xi^{N-1}\left(k_1^1,c_1,t\right), \xi^{N-1}\left(x_1^1,c_1,t\right)$, and X_1^C , then re-arranging proves that $\frac{\partial \Pi}{\partial k_1^1} > 0$: no downward deviation is profitable.

Suppose now the downward deviation is so large that the interconnection is constrained after firm 1 turns on the peaking technology (but still before the (N-1) other firms produce at baseload capacity). For $t \geq \hat{t}\left(k_1^1, Nk_1^1, c_1\right)$, the (N-1) larger firms produce $\xi^{N-1}\left(k_1^1, c_1, t\right)$. Firm 1 turns on the peaking technology for $t^*\left(k_1^1, c_1, c_2\right)$ defined by

$$P\left(k_{1}^{1}+\left(N-1\right)\xi^{N-1}\left(k_{1}^{1},c_{1},t\right)\right)+k_{1}^{1}P_{q}\left(k_{1}^{1}+\left(N-1\right)\xi^{N-1}\left(k_{1}^{1},c_{1},t\right)\right)=c_{2}.$$

For $t \geq t^*$ (k_1^1, c_1, c_2) firms play an asymmetric Cournot equilibrium, firm 1 with marginal cost c_2 , the (N-1) firms with marginal cost c_1 . Denote ζ^C (c_2, c_1, t) firm's 1 strategy, and ζ^{N-1} (c_1, c_2, t) the strategy of the (N-1) other firms. Observe that neither ζ^C (c_2, c_1, t) nor ζ^{N-1} (c_1, c_2, t) depend on k_1^1 . The flow on the interconnection is

$$\varphi(t) = \theta_2 Q_1(t) - \theta_1 Q_2(t) = \theta_2 \left(k_1^1 + (N-1) \zeta^{N-1}(c_1, c_2, t) \right) - \theta_1 \left(\zeta^C(c_2, c_1, t) - k_1^1 \right)$$

$$= k_1^1 + \theta_2 (N-1) \zeta^{N-1}(c_1, c_2, t) - \theta_1 \zeta^C(c_2, c_1, t).$$

Depending on the values of θ_1 and θ_2 , $\varphi(t)$ may be increasing or decreasing. If $\varphi(t)$ is decreasing or if $\varphi(t)$ is increasing and

$$k_1^1 + \theta_2 (N-1) k_1^C - \theta_1 \zeta^C (c_2, c_1, t) \le \Phi^+,$$

the line is never congested, and we are back to the uncongested case. If $\varphi(t)$ is increasing, the line may be congested for $\bar{t}(X^+, c_1, c_2)$ uniquely defined by

$$k_1^1 + \theta_2 (N-1) \zeta^{N-1} (c_1, c_2, \tilde{t}) - \theta_1 \zeta^C (c_2, c_1, \tilde{t}) = \Phi^+.$$

This situation is described on Figure 9. D_3 , the sum of the relevant terms, is

$$D_{3} = \int_{\hat{t}(k_{1}^{1}, c_{1}c_{2})}^{t^{*}(k_{1}^{1}, c_{1}c_{2})} k_{1}^{1} \left(P\left(k_{1}^{1} + (N-1)\xi^{N-1}\left(k_{1}^{1}, c_{1}, t\right), t\right) - c_{1} \right) f\left(t\right) dt$$

$$+ \theta_{1} x_{1}^{1} \int_{\bar{t}(X^{+}, c_{1}, c_{2})}^{\hat{t}(x_{1}^{C}, X_{1}, c_{1})} \left(P\left(x_{1}^{1} + (N-1)\xi^{N-1}\left(x_{1}^{1}, c_{1}, t\right), t\right) - c_{1} \right) f\left(t\right) dt$$

$$+ \theta_{1} x_{1}^{1} \left(\int_{\hat{t}(x_{1}^{C}, X_{1}, c_{1})}^{\hat{t}(X_{1}, c_{2})} \left(P\left(X_{1}, t\right) - c_{1} \right) f\left(t\right) dt + \int_{\hat{t}(X_{1}, c_{2})}^{+\infty} \left(c_{2} - c_{1} \right) f\left(t\right) dt - (r_{1} - r_{2}) \right).$$

Analysis similar to the previous cases shows that $\frac{\partial \Pi^1}{\partial k_1^1} > 0$ for $k_1^1 < k_1^C$: no negative deviation is profitable.

A.4 Proof of equilibrium, baseload technology upward deviation

Consider an upward deviation by firm 1: for all $n \ge 1$, $k^C = \frac{K^C}{N}$, for all n > 1, $k^C_1 = \frac{K_1^C}{N}$, while $k_1^1 \ge k_1^C$. x_1^1 and X_1 are defined as previously.

For $t \geq \hat{t}(X^+, c_1)$, firms in market 1 play a symmetric equilibrium $\gamma_1^n = \frac{Q_1^C(c_1, t)}{N}$, up until the (N-1) smallest firms reach their baseload capacity:

$$\frac{Q_1^C\left(c_1,t\right)}{N} = x_1^C \Leftrightarrow t = \hat{t}\left(x_1^C, Nx_1^C, c_1\right).$$

For $t \geq \hat{t}\left(x_1^C, Nx_1^C, c_1\right)$, firm 1 is a monopolist on residual demand, hence $\gamma_1^1(t) = \xi^M\left(x_1^C, c_1, t\right)$ up until

$$\xi^{M}\left(x_{1}^{C}, c_{1}, t\right) = x_{1}^{1} \Leftrightarrow t = \hat{t}\left(x_{1}^{1}, X_{1}, c_{1}\right).$$

For $t \in [\hat{t}(x_1^1, X_1, c_1), \hat{t}(X_1, c_2)]$, all firms produce at baseload capacity, while the interconnection remains congested.

For $t \geq \hat{t}(X_1, c_2)$, the interconnection is no longer congested. This situation is represented on Figure 10.

The relevant terms in the profit function are thus

$$U_{1} = \theta_{1} x_{1}^{1} \left(\int_{\hat{t}(x_{1}, X_{1}, c_{1})}^{\hat{t}(X_{1}, c_{2})} \left(P(X_{1}, t) - c_{1} \right) f(t) dt + \int_{\hat{t}(X_{1}, c_{2})}^{+\infty} \left(c_{2} - c_{1} \right) f(t) dt - (r_{1} - r_{2}) \right).$$

Then,

$$\frac{\partial \Pi^{1}}{\partial k_{1}^{1}} = \int_{\hat{t}\left(x_{1}^{1}, X_{1}, c_{1}\right)}^{\hat{t}\left(X_{1}, c_{2}\right)} \left(P\left(X_{1}, t\right) + x_{1}^{1} P_{q}\left(X_{1}, t\right) - c_{1}\right) f\left(t\right) dt + \int_{\hat{t}\left(X_{1}, c_{2}\right)}^{+\infty} \left(c_{2} - c_{1}\right) f\left(t\right) dt - \left(r_{1} - r_{2}\right),$$

and

$$\theta_{1} \frac{\partial^{2} \Pi^{1}}{\left(\partial x_{1}^{1}\right)^{2}} = \int_{\hat{t}\left(x_{1}^{1}, X_{1}, c_{1}\right)}^{\hat{t}\left(X_{1}, c_{2}\right)} \left(2P_{q}\left(X_{1}, t\right) + x_{1}^{1} P_{qq}\left(X_{1}, t\right) - c_{1}\right) f\left(t\right) dt < 0:$$

an upward deviation is never profitable.

Paradoxically, including the constraint on the interconnection simplifies the analysis of upwards deviations. The decision to turn on the peaking technology in market 2 is independent of the conditions in market 1, hence the second-order derivative has a very simple expression.

B Equilibrium investment when $(\Phi^+ + \Phi^-) < \theta_1 K_2^U$

B.1 Expected profits for a symmetric strategy

Nothing changes for $t \leq \hat{t}(X_1, c_2)$. For $t \in [\hat{t}(X_1, c_2), \hat{t}(Y_1, c_2)]$, all firms play a symmetric Cournot equilibrium for marginal cost c_2 , thus each produces $\frac{Q^C(c_2,t)}{N}$. The transmission constraint from market 2 to market 1 becomes binding when

$$K_1 - \theta_1 Q^C\left(c_2, t\right) = -\Phi^- \Leftrightarrow Q^C\left(c_2, t\right) = \frac{K_1 + \Phi^-}{\theta_1} = Y_1 \Leftrightarrow t = \widehat{t}\left(Y_1, c_2\right).$$

For $t \geq \hat{t}(Y_1, c_2)$, the markets split again. Firm's n profits are

$$\pi^{n} = q_{1}^{n} (p_{1} - c_{1}) q_{1}^{n} + q^{n} (p_{2} - c_{2}) + \frac{\Phi^{-}}{N} (p_{1} - p_{2})
= q_{1}^{n} \left(P \left(\frac{Q_{1} + \Phi^{-}}{\theta_{1}}, t \right) - c_{1} \right) + q_{2}^{n} \left(P \left(\frac{Q_{2} - \Phi^{-}}{\theta_{2}}, t \right) - c_{2} \right) + \frac{\Phi^{-}}{N} (p_{1} - p_{2})
= \theta_{1} \frac{q_{1}^{n} + \frac{\Phi^{-}}{N}}{\theta_{1}} \left(P \left(\frac{Q_{1} + \Phi^{-}}{\theta_{1}}, t \right) - c_{1} \right) + \theta_{2} \frac{q_{2}^{n} - \frac{\Phi^{-}}{N}}{\theta_{2}} \left(P \left(\frac{Q_{2} - \Phi^{-}}{\theta_{2}}, t \right) - c_{2} \right) - \frac{\Phi^{-}}{N} (c_{2} - c_{1})
= \theta_{1} \delta_{1}^{n} (P (\Delta_{1}, t) - c_{1}) + \theta_{2} \delta_{2}^{n} (P (\Delta_{2}, t) - c_{2}) - \frac{\Phi^{-}}{N} (c_{2} - c_{1}) ,$$

where
$$\delta_1^n = \frac{q_1^n + \frac{\Phi^-}{N}}{\theta_1}$$
, $\delta_2^n = \frac{q_2^n - \frac{\Phi^-}{N}}{\theta_2}$, and $\Delta_i = \sum_{n=1}^N \delta_i^n$ for $i = 1, 2$.

For $t \ge \hat{t}(Y_1, c_2)$, firms in market 1 produce at baseload capacity, while firms in market 2 compete à la Cournot, for marginal cost c_2 , thus $\delta_2^n = \frac{Q^C(c_2, t)}{N}$. This lasts until

$$\delta_2^n = y_2^n \Leftrightarrow Y_2 = Q^C(c_2, t) \Leftrightarrow t = \widehat{t}(Y_2, c_2).$$

Finally, for $t \geq \hat{t}(Y_2, c_2)$, firms in market 2 produce at capacity.

This yields expected profits

$$\begin{split} \Pi^{n} &= I^{C}\left(c_{1},0,\widehat{t}\left(X^{+},c_{1}\right)\right) \\ &+ \theta_{1}\left(I^{C}\left(c_{1},\widehat{t}\left(X^{+},c_{1}\right),\widehat{t}\left(X_{1},c_{1}\right)\right) + \int_{\widehat{t}\left(X_{1},c_{2}\right)}^{\widehat{t}\left(X_{1},c_{2}\right)}x_{1}^{n}\left(P\left(X_{1},t\right)-c_{1}\right)f\left(t\right)dt \right) \\ &+ \theta_{2}\int_{\widehat{t}\left(X^{+},c_{2}\right)}^{\widehat{t}\left(X^{+},c_{2}\right)}\frac{X^{+}}{N}\left(P\left(X^{+},t\right)-c_{1}\right)f\left(t\right)dt \\ &+ \theta_{2}\left(I^{C}\left(c_{2},\widehat{t}\left(X^{+},c_{2}\right),\widehat{t}\left(X_{1},c_{2}\right)\right) + \int_{\widehat{t}\left(X^{+},c_{2}\right)}^{\widehat{t}\left(X_{1},c_{2}\right)}\frac{X^{+}}{N}\left(c_{2}-c_{1}\right)f\left(t\right)dt \right) \\ &+ I^{C}\left(c_{2},\widehat{t}\left(X_{1},c_{2}\right),\widehat{t}\left(Y_{1},c_{2}\right)\right) + \int_{\widehat{t}\left(X_{1},c_{2}\right)}^{\widehat{t}\left(Y_{1},c_{2}\right)}k_{1}^{n}\left(c_{2}-c_{1}\right)f\left(t\right)dt \\ &+ \theta_{1}\int_{\widehat{t}\left(Y_{1},c_{2}\right)}^{+\infty}y_{1}^{n}\left(P\left(Y_{1},t\right)-c_{1}\right)f\left(t\right)dt - \int_{\widehat{t}\left(Y_{1},c_{2}\right)}^{+\infty}\frac{\Phi^{-}}{N}\left(c_{2}-c_{1}\right)f\left(t\right)dt \\ &+ \theta_{2}\left(I^{C}\left(c_{2},\widehat{t}\left(Y_{1},c_{2}\right),\widehat{t}\left(Y_{2},c_{2}\right)\right) + \int_{\widehat{t}\left(Y_{2},c_{2}\right)}^{+\infty}y_{2}^{n}\left(P\left(Y_{2},t\right)-c_{2}\right)f\left(t\right)dt_{2}^{n}\right) - r_{1}k_{1}^{n} - r_{2}k_{2}^{n}. \end{split}$$

Observe that

$$\theta_{1} \int_{\widehat{t}(Y_{1},c_{2})}^{+\infty} y_{1}^{n} (P(Y_{1},t) - c_{1}) f(t) dt = \theta_{1} \int_{\widehat{t}(Y_{1},c_{2})}^{+\infty} y_{1}^{n} (P(Y_{1},t) - c_{2}) f(t) dt + \int_{\widehat{t}(Y_{1},c_{2})}^{+\infty} \theta_{1} y_{1}^{n} (c_{2} - c_{1}) f(t) dt$$

$$= \theta_{1} \int_{\widehat{t}(Y_{1},c_{2})}^{+\infty} y_{1}^{n} (P(Y_{1},t) - c_{2}) f(t) dt$$

$$+ \int_{\widehat{t}(Y_{1},c_{2})}^{+\infty} \theta_{1} x_{1}^{n} (c_{2} - c_{1}) f(t) dt + \int_{\widehat{t}(Y_{1},c_{2})}^{+\infty} \frac{\Phi^{+} + \Phi^{-}}{N} (c_{2} - c_{1}) f(t) dt$$

since

$$k_1^n = \theta_1 x_1^n + \frac{\Phi^+}{N} = \theta_1 y_1^n - \frac{\Phi^-}{N} \Rightarrow \theta_1 y_1^n = \theta_1 x_1^n + \frac{\Phi^+ + \Phi^-}{N}.$$

Then, rearranging terms yields

$$\begin{split} \Pi^{n} &= \theta_{1} \int_{\widehat{t}(Y_{1},c_{2})}^{+\infty} y_{1}^{n} \left(P\left(Y_{1},t \right) - c_{2} \right) f\left(t \right) dt \\ &+ \theta_{1} \left(\int_{\widehat{t}(X_{1},c_{1})}^{\widehat{t}(X_{1},c_{2})} x_{1}^{n} \left(P\left(X_{1},t \right) - c_{1} \right) f\left(t \right) dt + \int_{\widehat{t}(X_{1},c_{2})}^{+\infty} x_{1}^{n} \left(c_{2} - c_{1} \right) f\left(t \right) dt \right) - r_{1} k_{1}^{n} \\ &+ \theta_{2} \left(\int_{\widehat{t}(Y_{2},c_{2})}^{+\infty} y_{2}^{n} \left(P\left(Y_{2},t \right) - c_{2} \right) f\left(t \right) dt_{2}^{n} - r_{2} y_{2}^{n} \right) \\ &+ \theta_{2} \frac{X^{+}}{N} \left(\int_{\widehat{t}(X^{+},c_{2})}^{\widehat{t}(X^{+},c_{2})} \left(P\left(X^{+},t \right) - c_{1} \right) f\left(t \right) dt + \int_{\widehat{t}(X^{+},c_{2})}^{+\infty} \left(c_{2} - c_{1} \right) f\left(t \right) dt \right) - r_{2} \frac{\Phi^{-}}{N} \\ &+ I^{C} \left(c_{1},0,\widehat{t}\left(X^{+},c_{1} \right) \right) + \theta_{1} I^{C} \left(c_{1},\widehat{t}\left(X^{+},c_{1} \right),\widehat{t}\left(X_{1},c_{2} \right) \right) \\ &+ \theta_{2} I^{C} \left(c_{2},\widehat{t}\left(X^{+},c_{2} \right),\widehat{t}\left(X_{1},c_{2} \right) \right) \\ &+ \theta_{2} I^{C} \left(c_{2},\widehat{t}\left(Y_{1},c_{2} \right),\widehat{t}\left(Y_{2},c_{2} \right) \right), \end{split}$$

thus

$$\Pi^{n} = \theta_{1} \left(A\left(y_{1}^{n}, Y_{1}, c_{2}\right) + B\left(x_{1}^{n}, X_{1}, c_{1}, c_{2}\right) \right) - r_{1}k_{1}^{n} + \theta_{2} \left(A\left(y_{2}^{n}, Y_{2}, c_{2}\right) - r_{2}y_{2}^{n} \right) + \theta_{2}B\left(X^{+}, c_{1}, c_{2}\right) - r_{2}\frac{\Phi^{-}}{N},$$
which is equation (10).

B.2 Proof of equilibrium, peaking technology

The peaking capacity has no impact on the transmission constraints, which are solely determined by the baseload capacity. The unconstrained analysis thus applies, and $y_2^n = \frac{K^U}{N}$ is an equilibrium.

B.3 Proof of equilibrium, baseload technology

Consider a small downward deviation by firm 1. For $t \geq \hat{t}(X^+, c_1)$, $\gamma_1^n = \frac{Q^C(c_1, t)}{N}$. Firm 1 reaches baseload capacity when

$$x_{1}^{1} = \frac{Q^{C}(c_{1}, t)}{N} \Leftrightarrow t = \hat{t}(x_{1}^{1}, Nx_{1}^{1}, c_{1}).$$

For $t \geq \hat{t}(x_1^1, Nx_1^1, c_1)$, firm 1 produces at its baseload capacity, and the other firms produce $\gamma_1^n = \xi^{N-1}(x_1^1, c_1, t)$. The (N-1) other firms reach baseload capacity when

$$x_1^C = \xi^{N-1}(x_1^1, c_1, t) \Leftrightarrow t = \hat{t}(x_1^C, X_1, c_1).$$

When the interconnection was constrained in one direction only $x_1^C = k_1^U$. This is no longer the case when the interconnection is constrained in both directions.

For
$$t \in [\hat{t}(x_1^C, X_1, c_1), \hat{t}(X_1, c_2)]$$
, all firms produce at their baseload capacity.
For $t \in [\hat{t}(X_1, c_2), \hat{t}(Y_1, c_2)]$, the interconnection is not congested, and $q_n = \frac{Q^C(c_2, t)}{N}$.

For $t \ge \hat{t}(Y_1, c_2)$, the interconnection is congested from market 2 to market 1. This is illustrated on Figure 11.

The relevant terms in the profit function are

$$D_{4} = \theta_{1}x_{1}^{1} \int_{\widehat{t}(x_{1}^{C}, X_{1}, c_{1})}^{\widehat{t}(x_{1}^{C}, X_{1}, c_{1})} \left(P\left(x_{1}^{1} + (N-1)\xi^{N-1}, t\right) - c_{1} \right) f\left(t\right) dt$$

$$+ \theta_{1}x_{1}^{1} \left(\int_{\widehat{t}(x_{1}^{C}, X_{1}, c_{1})}^{\widehat{t}(X_{1}, c_{2})} \left(P\left(X_{1}, t\right) - c_{1} \right) f\left(t\right) dt + \int_{\widehat{t}(X_{1}, c_{2})}^{+\infty} \left(c_{2} - c_{1} \right) f\left(t\right) dt \right)$$

$$+ \int_{\widehat{t}(Y_{1}, c_{2})}^{+\infty} \theta_{2}y_{1}^{1} \left(P\left(Y_{1}, t\right) - c_{2} \right) f\left(t\right) dt - r_{1}k_{1}^{1}$$

Then

$$\frac{\partial \Pi^{1}}{\partial k_{1}^{1}} = \int_{\hat{t}(x_{1}^{C}, X_{1}, c_{1})}^{\hat{t}(x_{1}^{C}, X_{1}, c_{1})} \left(P\left(x_{1}^{1} + (N-1)\xi^{N-1}, t\right) + x_{1}^{1}P_{q} \times \left(1 + (N-1)\frac{\partial \xi^{N-1}}{\partial x_{1}^{1}}, t\right) - c_{1} \right) f(t) dt
+ \int_{\hat{t}(x_{1}^{C}, X_{1}, c_{1})}^{\hat{t}(X_{1}, c_{2})} \left(P\left(X_{1}, t\right) + x_{1}^{1}P_{q}\left(X_{1}, t\right) - c_{1} \right) f(t) dt + \int_{\hat{t}(X_{1}, c_{2})}^{+\infty} \left(P\left(X_{1}, t\right) + y_{1}^{1}P_{q}\left(Y_{1}, t\right) - c_{2} \right) f(t) dt - r_{1}.$$

The familiar argument shows that the firm term is positive since $x_1^1 \leq \xi^{N-1}$. Inserting the first-order condition (8) yields two terms. The first term is

$$E_{4} = \int_{\hat{t}(Y_{1},c_{2})}^{+\infty} \left(P\left(Y_{1},t\right) + y_{1}^{1}P_{q}\left(Y_{1},t\right) - c_{2} \right) f\left(t\right) dt - \int_{\hat{t}\left(Y_{1}^{C},c_{2}\right)}^{+\infty} y_{1}^{C} \left(P\left(Y_{1}^{C},t\right) + y_{1}^{C}P_{q}\left(Y_{1}^{C},t\right) - c_{2} \right) f\left(t\right) dt$$

$$= \int_{\hat{t}\left(Y_{1},c_{2}\right)}^{\hat{t}\left(Y_{1}^{C},c_{2}\right)} y_{1}^{1} \left(P\left(Y_{1},t\right) + y_{1}^{1}P_{q}\left(Y_{1},t\right) - c_{2} \right) f\left(t\right) dt$$

$$+ \int_{\hat{t}\left(Y_{1}^{C},c_{2}\right)}^{+\infty} \left(P\left(Y_{1},t\right) + y_{1}^{1}P_{q}\left(Y_{1},t\right) - \left(P\left(Y_{1}^{C},t\right) + y_{1}^{C}P_{q}\left(Y_{1}^{C},t\right) \right) \right) f\left(t\right) dt,$$

which is positive since $\hat{t}(Y_1, c_2) \geq \hat{t}(y_1^1, Y_1, c_2)$, and $y_1^1 \leq y_1^C$ and the marginal revenue is decreasing.

The second term is

$$\begin{split} F_4 &= \int_{\hat{t}\left(X_1^C, X_1, c_1\right)}^{\hat{t}\left(X_1, c_2\right)} \left(P\left(X_1, t\right) + x_1^1 P_q\left(X_1, t\right) - c_1\right) f\left(t\right) dt - \int_{\hat{t}\left(X_1^C, c_2\right)}^{\hat{t}\left(X_1^C, c_2\right)} \left(P\left(X_1^C, t\right) + x_1^C P_q\left(X_1, t\right) - c_1\right) f\left(t\right) dt \\ &+ \int_{\hat{t}\left(X_1, c_2\right)}^{\hat{t}\left(X_1^C, c_2\right)} \left(c_2 - c_1\right) f\left(t\right) dt \\ &= \int_{\hat{t}\left(X_1^C, X_1, c_1\right)}^{\hat{t}\left(X_1^C, c_1\right)} \left(P\left(X_1, t\right) + x_1^1 P_q\left(X_1, t\right) - c_1\right) f\left(t\right) dt \\ &+ \int_{\hat{t}\left(X_1^C, c_1\right)}^{\hat{t}\left(X_1, c_2\right)} \left(P\left(X_1, t\right) + x_1^1 P_q\left(X_1, t\right) - \left(P\left(X_1^C, t\right) + x_1^C P_q\left(X_1, t\right)\right)\right) f\left(t\right) dt \\ &- \int_{\hat{t}\left(X_1, c_2\right)}^{\hat{t}\left(X_1, c_2\right)} \left(P\left(X_1^C, t\right) + x_1^C P_q\left(X_1, t\right) - c_2\right) f\left(t\right) dt, \end{split}$$

which is positive since $x_1^1 \leq x_1^C$, thus $\hat{t}\left(x_1^1, X_1, c_1\right) \geq \hat{t}\left(x_1^C, X_1, c_1\right)$; the marginal revenue is decreasing; and $P\left(X_1^C, t\right) + x_1^C P_q\left(X_1, t\right) - c_2 < 0$ for $t \leq \hat{t}\left(X_1^C, c_2\right)$. Thus, $\frac{\partial \Pi^1}{\partial k_1^1}$ is positive: no downward deviation is profitable.

A similar argument can be applied to a larger downward deviation, and to upward deviations.

B.4 Proof of Corollary 1: properties of $K_1^C(\Phi^+, \Phi^-)$

First observe that $\Psi(., .)$ is decreasing in both arguments by inspection, and that, for $c_1 < c_2$, $(\Psi(., c_1) - \Psi(., c_2))$ is decreasing since

$$\Psi_{q}(Z, c_{1}) - \Psi_{q}(Z, c_{2}) = \frac{(N+1)}{N} \int_{\widehat{t}(Z, c_{1})}^{\widehat{t}(Z, c_{2})} \left(P_{q}(Z, t) + \frac{Z}{N+1} P_{qq}(Z, t) \right) f(t) dt < 0.$$

Implicit differentiation of equation (8) with respect to Φ^+ yields

$$\Psi_q\left(X_1^C, c_1\right) \left(\frac{\partial K_1^C}{\partial \Phi^+} - 1\right) - \Psi_q\left(X_1^C, c_2\right) \left(\frac{\partial K_1^C}{\partial \Phi^+} - 1\right) + \Psi_q\left(Y_1^C, c_2\right) \frac{\partial K_1^C}{\partial \Phi^+} = 0$$

 \Leftrightarrow

$$\frac{\partial K_{1}^{C}}{\partial \Phi^{+}} = \frac{\Psi_{q}\left(X_{1}^{C}, c_{1}\right) - \Psi_{q}\left(X_{1}^{C}, c_{2}\right)}{\Psi_{q}\left(X_{1}^{C}, c_{1}\right) - \Psi_{q}\left(X_{1}^{C}, c_{2}\right) + \Psi_{q}\left(Y_{1}^{C}, c_{2}\right)} > 0.$$

Then, implicit differentiation of equation (8) with respect to Φ^- yields

$$\Psi_{q}\left(X_{1}^{C},c_{1}\right)\frac{\partial K_{1}^{C}}{\partial\Phi^{-}}-\Psi_{q}\left(X_{1}^{C},c_{2}\right)\frac{\partial K_{1}^{C}}{\partial\Phi^{-}}+\Psi_{q}\left(Y_{1}^{C},c_{2}\right)\left(\frac{\partial K_{1}^{C}}{\partial\Phi^{-}}+1\right)=0$$

 \Leftrightarrow

$$\frac{\partial K_{1}^{C}}{\partial \Phi^{-}} = -\frac{\Psi_{q}\left(Y_{1}^{C}, c_{2}\right)}{\Psi_{q}\left(X_{1}^{C}, c_{1}\right) - \Psi_{q}\left(X_{1}^{C}, c_{2}\right) + \Psi_{q}\left(Y_{1}^{C}, c_{2}\right)} = \frac{\partial K_{1}^{C}}{\partial \Phi^{+}} - 1.$$

Finally, for $\Phi^+ = \Phi^- = 0$, equation (8) simplifies to

$$\Psi\left(\frac{K_{1}^{C}}{\theta_{1}},c_{1}\right)-\Psi\left(\frac{K_{1}^{C}}{\theta_{1}},c_{2}\right)+\Psi\left(\frac{K_{1}^{C}}{\theta_{1}},c_{2}\right)=r_{1}\Leftrightarrow\Psi\left(\frac{K_{1}^{C}}{\theta_{1}},c_{1}\right)=r_{1}\Leftrightarrow K_{1}^{C}\left(0,0\right)=\theta_{1}\chi\left(c_{1},r_{1}\right).$$

Setting $\Phi^{-}=0$ in equation (7) shows that $K_{2}^{C}\left(0,0\right)=\theta_{2}\chi\left(c_{2},r_{2}\right)$.

C Proof of Proposition 2: marginal value of interconnection capacity

For $\Phi^+ < \theta_2 K_1^U$ and $(\Phi^+ + \Phi^-) \ge \theta_1 K_2^U$, substituting in the optimal values yields

$$\begin{split} W\left(\Phi^{+}\right) &= \int_{0}^{\hat{t}\left(X^{+},c_{1}\right)} \left(S\left(P\left(Q^{C}\left(c_{1},t\right),t\right),t\right) - c_{1}Q^{C}\left(c_{1},t\right)\right)f\left(t\right)dt \\ &+ \int_{\hat{t}\left(X^{+},c_{1}\right)}^{\hat{t}\left(K_{1}^{U},c_{1}\right)} \left(\theta_{1}S\left(P\left(Q^{C}\left(c_{1},t\right),t\right),t\right) - c_{1}\left(\theta_{1}Q_{1}^{C}\left(t\right) + \Phi^{+}\right)\right)f\left(t\right)dt \\ &+ \int_{\hat{t}\left(X^{+},c_{1}\right)}^{\hat{t}\left(K_{1}^{U},c_{2}\right)} \left(\theta_{1}S\left(P\left(K_{1}^{U},t\right),t\right) - c_{1}\left(\theta_{1}K_{1}^{U} + \Phi^{+}\right)\right)f\left(t\right)dt \\ &+ \int_{\hat{t}\left(X^{+},c_{2}\right)}^{\hat{t}\left(K_{1}^{U},c_{2}\right)} \theta_{2}S\left(P\left(X^{+},t\right),t\right)f\left(t\right)dt \\ &+ \int_{\hat{t}\left(X^{+},c_{2}\right)}^{\hat{t}\left(K_{1}^{U},c_{2}\right)} \left(\theta_{2}S\left(P\left(Q^{C}\left(c_{2},t\right),t\right),t\right) - c_{2}\left(\theta_{2}Q_{2}^{C}\left(t\right) - \Phi^{+}\right)\right)f\left(t\right)dt \\ &+ \int_{\hat{t}\left(K_{1}^{U},c_{2}\right)}^{\hat{t}\left(K_{1}^{U},c_{2}\right)} \left(S\left(P\left(Q^{C}\left(c_{2},t\right),t\right),t\right) - c_{2}Q^{C}\left(c_{2},t\right) + \left(c_{2}-c_{1}\right)\left(\theta_{1}K_{1}^{U} + \Phi^{+}\right)\right)f\left(t\right)dt \\ &+ \int_{\hat{t}\left(K_{1}^{U},c_{2}\right)}^{+\infty} \left(S\left(P\left(K_{1}^{U},t\right),t\right) - c_{2}K^{U} + \left(c_{2}-c_{1}\right)\left(\theta_{1}K_{1}^{U} + \Phi^{+}\right)\right)f\left(t\right)dt \\ &- c_{2}K^{U} - \left(c_{1}-c_{2}\right)\left(\theta_{1}K_{1}^{U} + \Phi^{+}\right). \end{split}$$

Introducing the expected Cournot surplus

$$J^{C}\left(c,a,b\right) = \int_{a}^{b} \left(S\left(P\left(Q^{C}\left(c,t\right),t\right),t\right) - cQ^{C}\left(c,t\right)\right)f\left(t\right)dt,$$

and rearranging yields

$$W(\Phi^{+}) = \theta_{1} \int_{\widehat{t}(K_{1}^{U},c_{2})}^{\widehat{t}(K_{1}^{U},c_{2})} \left(S\left(P\left(K_{1}^{U},t\right),t\right) - c_{1}K_{1}^{U} \right) f\left(t\right) dt - \left(r_{1} - r_{2} \right) K_{1}^{U}$$

$$+ \int_{\widehat{t}(K^{U},c_{2})}^{+\infty} \left(S\left(P\left(K^{U},t\right),t\right) - c_{2}K^{U} \right) f\left(t\right) dt - r_{2}K^{U}$$

$$+ \theta_{2} \left(\int_{\widehat{t}(X^{+},c_{2})}^{\widehat{t}(X^{+},c_{2})} \left(S\left(P\left(X^{+},t\right),t\right) - c_{1}X^{+} \right) f\left(t\right) dt + \int_{\widehat{t}(X^{+},c_{2})}^{+\infty} X^{+} \left(c_{2} - c_{1} \right) f\left(t\right) dt - \left(r_{1} - r_{2} \right) X^{+} \right)$$

$$+ J^{C} \left(c_{1},0,\widehat{t}\left(X^{+},c_{1}\right) \right) + \theta_{1}J^{C} \left(c_{1},\widehat{t}\left(X^{+},c_{1}\right),\widehat{t}\left(K_{1}^{U},c_{1}\right) \right)$$

$$+ \theta_{2}J^{C} \left(c_{2},\widehat{t}\left(X^{+},c_{2}\right),\widehat{t}\left(K_{1}^{U},c_{2}\right) \right) + J^{C} \left(c_{2},\widehat{t}\left(K_{1}^{U},c_{2}\right),\widehat{t}\left(K^{U},c_{2}\right) \right).$$

Since output hence surplus are continuous with respect to the state of the world, only the derivatives of the integrands matter. Thus,

$$\frac{dW}{d\Phi^{+}} = \int_{\widehat{t}(X^{+},c_{1})}^{\widehat{t}(X^{+},c_{2})} \left(P\left(X^{+},t\right) - c_{1} \right) f\left(t\right) dt + \int_{\widehat{t}(X^{+},c_{2})}^{+\infty} \left(c_{2} - c_{1}\right) - \left(r_{1} - r_{2}\right).$$

We immediately verify that

$$\frac{d^2W}{\left(d\Phi^+\right)^2} = \int_{\widehat{t}(X^+,c_1)}^{\widehat{t}(X^+,c_2)} P_q\left(X^+,t\right) f\left(t\right) dt + \frac{X^+}{N} P\left(X^+,\widehat{t}\left(X^+,c_1\right)\right) \frac{\partial \widehat{t}\left(X^+,c_1\right)}{\partial X^+} f\left(\widehat{t}\left(X^+,c_1\right)\right) < 0.$$

For
$$(\Phi^+ + \Phi^-) < \theta_1 K_2^U$$
,

$$\begin{split} W\left(\Phi^{+},\Phi^{-}\right) &= J^{C}\left(c_{1},0,\widehat{t}\left(X^{+},c_{1}\right)\right) \\ &+ \theta_{1}J^{C}\left(c_{1},\widehat{t}\left(X^{+},c_{1}\right),\widehat{t}\left(X_{1}^{C},c_{1}\right)\right) \\ &+ \theta_{1}\int_{\widehat{t}\left(X_{1}^{C},c_{2}\right)}^{\widehat{t}\left(X_{1}^{C},c_{2}\right)}\left(S\left(P\left(X_{1}^{C},t\right),t\right)-c_{1}X_{1}^{C}\right)f\left(t\right)dt \\ &+ \theta_{2}\left(\int_{\widehat{t}\left(X^{+},c_{2}\right)}^{\widehat{t}\left(X^{+},c_{2}\right)}S\left(P\left(X^{+},t\right),t\right)f\left(t\right)dt + \int_{\widehat{t}\left(X^{+},c_{2}\right)}^{\widehat{t}\left(X_{1}^{C},c_{2}\right)}X^{+}\left(c_{2}-c_{1}\right)\right)f\left(t\right)dt \\ &+ \theta_{2}J^{C}\left(c_{2},\widehat{t}\left(X^{+},c_{2}\right),\widehat{t}\left(X_{1}^{C},c_{2}\right)\right) \\ &+ J^{C}\left(c_{2},\widehat{t}\left(X_{1}^{C},c_{2}\right),\widehat{t}\left(Y_{1}^{C},c_{2}\right)\right) + \int_{\widehat{t}\left(X_{1}^{C},c_{2}\right)}^{\widehat{t}\left(Y_{1}^{C},c_{2}\right)}\left(c_{2}-c_{1}\right)\left(\theta_{1}X_{1}^{C}+\Phi^{+}\right)f\left(t\right)dt \\ &+ \int_{\widehat{t}\left(Y_{1}^{C},c_{2}\right)}^{+\infty}\left(\theta_{1}S\left(P\left(Y_{1}^{C},t\right),t\right)-c_{1}K_{1}^{C}\right)f\left(t\right)dt \\ &+ \int_{\widehat{t}\left(Y_{1}^{C},c_{2}\right)}^{\widehat{t}\left(Y_{1}^{C},c_{2}\right)}\left(\theta_{2}S\left(P\left(Q^{C}\left(c_{2},t\right),t\right),t\right)-c_{2}\left(\theta_{2}Q^{C}\left(c_{2},t\right)+\Phi^{-}\right)\right)f\left(t\right)dt \\ &+ \int_{\widehat{t}\left(K^{U},c_{2}\right)}^{+\infty}\left(\theta_{2}S\left(P\left(K^{U},t\right),t\right)-c_{2}\left(\theta_{2}K^{U}+\Phi^{-}\right)\right)f\left(t\right)dt \\ &-r_{2}\left(\theta_{2}K^{U}+\Phi^{-}\right)-r_{1}K_{1}^{C}. \end{split}$$

Observing that

$$\int_{\widehat{t}(Y_{1}^{C},c_{2})}^{+\infty} \left(\theta_{1}S\left(P\left(Y_{1}^{C},t\right),t\right) - c_{1}K_{1}^{C}\right)f\left(t\right)dt = \int_{\widehat{t}(Y_{1}^{C},c_{2})}^{+\infty} \left(\theta_{1}S\left(P\left(Y_{1}^{C},t\right),t\right) - c_{2}\left(\theta_{1}Y_{1}^{C} - \Phi^{-}\right)\right)f\left(t\right)dt \\
+ \int_{\widehat{t}(Y_{1}^{C},c_{2})}^{+\infty} \left(c_{2} - c_{1}\right)\left(\theta_{1}X_{1}^{C} + \Phi^{+}\right)f\left(t\right)dt \\
= \theta_{1}\int_{\widehat{t}(Y_{1}^{C},c_{2})}^{+\infty} \left(S\left(P\left(Y_{1}^{C},t\right),t\right) - c_{2}Y_{1}^{C}\right)f\left(t\right)dt \\
+ \theta_{1}\int_{\widehat{t}(Y_{1}^{C},c_{2})}^{+\infty} X_{1}^{C}\left(c_{2} - c_{1}\right)f\left(t\right)dt \\
+ \int_{\widehat{t}(Y_{1}^{C},c_{2})}^{+\infty} c_{2}\Phi^{-}f\left(t\right)dt + \theta_{2}\int_{\widehat{t}(Y_{1}^{C},c_{2})}^{+\infty} X^{+}\left(c_{2} - c_{1}\right)f\left(t\right)dt,$$

then rearranging yields

$$W\left(\Phi^{+},\Phi^{-}\right) = \theta_{1}\left(\int_{\widehat{t}(X_{1}^{C},c_{2})}^{\widehat{t}(X_{1}^{C},c_{2})}\left(S\left(P\left(X_{1}^{C},t\right),t\right) - c_{1}X_{1}^{C}\right)f\left(t\right)dt + \int_{\widehat{t}(X_{1}^{C},c_{2})}^{+\infty}X_{1}^{C}\left(c_{2} - c_{1}\right)f\left(t\right)dt\right)\right)$$

$$+\theta_{1}\left(\int_{\widehat{t}(Y_{1}^{C},c_{2})}^{+\infty}\left(S\left(P\left(Y_{1}^{C},t\right),t\right) - c_{2}Y_{1}^{C}\right)f\left(t\right)dt\right) - r_{1}K_{1}^{C}$$

$$+\theta_{2}\left(\int_{\widehat{t}(K^{U},c_{2})}^{+\infty}\left(S\left(P\left(K^{U},t\right),t\right) - c_{2}K^{U}\right)f\left(t\right)dt - r_{2}K^{U}\right)\right)$$

$$+\theta_{2}\left(\int_{\widehat{t}(X^{+},c_{2})}^{\widehat{t}(X^{+},c_{2})}\left(S\left(P\left(X^{+},t\right),t\right) - c_{1}X^{+}\right)f\left(t\right)dt + \int_{\widehat{t}(X^{+},c_{2})}^{+\infty}X^{+}\left(c_{2} - c_{1}\right)f\left(t\right)dt\right)\right)$$

$$-r_{2}\Phi^{-}$$

$$+\theta_{2}J^{C}\left(c_{1},0,\widehat{t}\left(X^{+},c_{1}\right)\right) + \theta_{1}J^{C}\left(c_{1},0,\widehat{t}\left(X_{1}^{C},c_{1}\right)\right)$$

$$+\theta_{2}J^{C}\left(c_{2},\widehat{t}\left(X^{+},c_{2}\right),\widehat{t}\left(Y_{2}^{C},c_{2}\right)\right) + \theta_{1}J^{C}\left(c_{2},\widehat{t}\left(X_{1}^{C},c_{2}\right),\widehat{t}\left(Y_{1}^{C},c_{2}\right)\right).$$

Thus,

$$\begin{split} \frac{dW}{d\Phi^{+}} &= \frac{\partial W}{\partial \Phi^{+}} + \frac{\partial W}{\partial K_{1}^{C}} \frac{\partial K_{1}^{C}}{\partial \Phi^{+}} \\ &= -\left(\int_{\widehat{t}(X_{1}^{C},c_{2})}^{\widehat{t}(X_{1}^{C},c_{2})} \left(P\left(X_{1}^{C},t\right),t-c_{1}\right)f\left(t\right)dt + \int_{\widehat{t}(X_{1}^{C},c_{2})}^{+\infty} \left(c_{2}-c_{1}\right)f\left(t\right)dt\right) \\ &+ \int_{\widehat{t}(X^{+},c_{1})}^{\widehat{t}(X^{+},c_{2})} \left(P\left(X^{+},t\right)-c_{1}\right)f\left(t\right)dt + \int_{\widehat{t}(X^{+},c_{2})}^{+\infty} \left(c_{2}-c_{1}\right)f\left(t\right)dt \\ &+ \left(\int_{\widehat{t}(X_{1}^{C},c_{2})}^{\widehat{t}(X_{1}^{C},c_{2})} \left(P\left(X_{1}^{C},t\right)-c_{1}\right)f\left(t\right)dt + \int_{\widehat{t}(X_{1}^{C},c_{2})}^{+\infty} \left(c_{2}-c_{1}\right)f\left(t\right)dt-r_{1} \right) \frac{\partial K_{1}^{C}}{\partial \Phi^{+}} \\ &= \int_{\widehat{t}(X^{+},c_{2})}^{\widehat{t}(X^{+},c_{2})} \left(P\left(X^{+},t\right)-c_{1}\right)f\left(t\right)dt + \int_{\widehat{t}(X^{+},c_{2})}^{+\infty} \left(c_{2}-c_{1}\right)f\left(t\right)dt \\ &- \left(\int_{\widehat{t}(X_{1}^{C},c_{2})}^{\widehat{t}(X_{1}^{C},c_{2})} \left(P\left(X_{1}^{C},t\right),t-c_{1}\right)f\left(t\right)dt + \int_{\widehat{t}(X_{1}^{C},c_{2})}^{+\infty} \left(c_{2}-c_{1}\right)f\left(t\right)dt \right) \\ &- \frac{1}{N} \left(\int_{\widehat{t}(X_{1}^{C},c_{2})}^{\widehat{t}(X_{1}^{C},c_{2})} P_{q}\left(X_{1}^{C},t\right)f\left(t\right)dt + \int_{\widehat{t}(Y_{1}^{C},c_{2})}^{+\infty} P_{q}\left(Y_{1}^{C},t\right)f\left(t\right)dt \right) \frac{\partial K_{1}^{C}}{\partial \Phi^{+}} \end{split}$$

which proves the result. Finally,

$$\frac{dW}{d\Phi^{-}} = \frac{\partial W}{\partial \Phi^{-}} + \frac{\partial W}{\partial K_{1}^{C}} \frac{\partial K_{1}^{C}}{\partial \Phi^{-}}
= \int_{\hat{t}(Y_{1}^{C}, c_{2})}^{+\infty} \left(P\left(Y_{1}^{C}, t\right) - c_{2}Y_{1}^{C} \right) f\left(t\right) dt - r_{2}
- \frac{1}{N} \left(\int_{\hat{t}(X_{1}^{C}, c_{2})}^{\hat{t}(X_{1}^{C}, c_{2})} P_{q}\left(X_{1}^{C}, t\right) f\left(t\right) dt + \int_{\hat{t}(Y_{1}^{C}, c_{2})}^{+\infty} P_{q}\left(Y_{1}^{C}, t\right) f\left(t\right) dt \right) \frac{\partial K_{1}^{C}}{\partial \Phi^{+}}$$

D Proof of Proposition 3

Differentiating equation (10) with respect to Φ^+ yields

$$\frac{\partial \Pi^{n}}{\partial \Phi^{+}} = \frac{\partial B}{\partial X} \left(X^{+}, c_{1}, c_{2} \right) - \frac{\partial B}{\partial X} \left(X_{1}^{C}, c_{1}, c_{2} \right) \\
+ \left(\frac{\partial A}{\partial Y} \left(Y_{1}^{C}, c_{2} \right) + \frac{\partial B}{\partial X} \left(X_{1}^{C}, c_{1}, c_{2} \right) - \frac{r_{1}}{N} \right) \frac{\partial K_{1}^{C}}{\partial \Phi^{+}}.$$

Observing that

$$\begin{split} \frac{\partial A}{\partial Y}\left(Y,c\right) &= \frac{1}{N} \int_{\widehat{t}\left(Y,c\right)}^{+\infty} \left(P\left(Y,t\right) + Y P_q\left(Y,t\right) - c\right) f\left(t\right) dt \\ &= \frac{1}{N} \left(\Psi\left(Y,c\right) + \left(N-1\right) \int_{\widehat{t}\left(Y,c\right)}^{+\infty} \frac{Y}{N} P_q\left(Y,t\right) f\left(t\right) dt\right) \end{split}$$

yields

$$\begin{split} \frac{\partial \Pi^n}{\partial \Phi^+} &= \frac{\partial B}{\partial X} \left(X^+, c_1, c_2 \right) - \frac{\partial B}{\partial X} \left(X_1^C, c_1, c_2 \right) \\ &+ \frac{1}{N} \left(\Psi \left(Y_1^C, c_2 \right) + \Psi \left(X_1^C, c_1 \right) - \Psi \left(X_1^C, c_2 \right) - r_1 + \right) \frac{\partial K_1^C}{\partial \Phi^+} \\ &+ \frac{N-1}{N} \left(\int_{\widehat{t} \left(Y_1^C, c_2 \right)}^{+\infty} \frac{Y_1^C}{N} P_q \left(Y_1^C, t \right) f \left(t \right) dt + \int_{\widehat{t} \left(X_1^C, c_1 \right)}^{\widehat{t} \left(X_1^C, c_1 \right)} \frac{X_1^C}{N} P_q \left(X_1^C, t \right) f \left(t \right) dt \right) \frac{\partial K_1^C}{\partial \Phi^+}, \end{split}$$

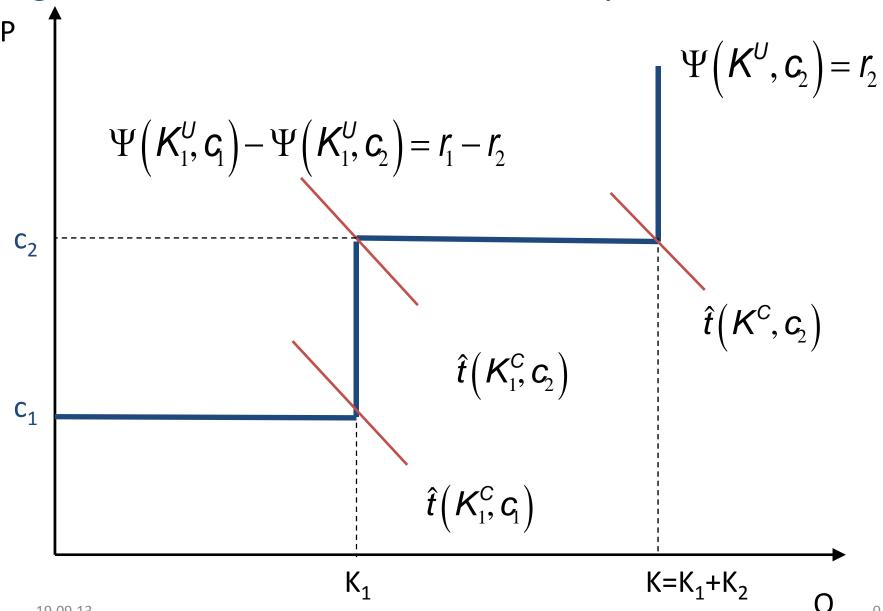
which then yields the result.

Similarly, differentiating equation (10) with respect to Φ^- yields

$$\begin{split} \frac{\partial \Pi^n}{\partial \Phi^-} &= \frac{\partial A}{\partial Y} \left(Y_1^C, c_2 \right) - \frac{r_2}{N} \\ &\quad + \left(\frac{\partial A}{\partial Y} \left(Y_1^C, c_2 \right) + \frac{\partial B}{\partial X} \left(X_1^C, c_1, c_2 \right) - \frac{r_1}{N} \right) \frac{\partial K_1^C}{\partial \Phi^-} \\ &= \frac{\partial A}{\partial Y} \left(Y_1^C, c_2 \right) - \frac{r_2}{N} \\ &\quad + \frac{N-1}{N} \left(\int_{\widehat{t}(Y_1^C, c_2)}^{+\infty} \frac{Y_1^C}{N} P_q \left(Y_1^C, t \right) f \left(t \right) dt + \int_{\widehat{t}(X_1^C, c_1)}^{\widehat{t}(X_1^C, c_2)} \frac{X_1^C}{N} P_q \left(X_1^C, t \right) f \left(t \right) dt \right) \frac{\partial K_1^C}{\partial \Phi^-}, \end{split}$$

which yields the result.

Figure 1: Unconstrained Cournot equilibrium



19.09.13

Figure 2: Unconstrained prices and quantities

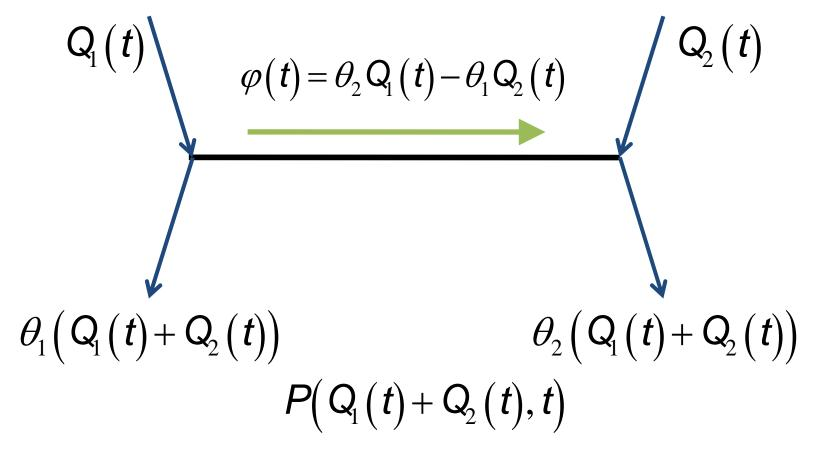


Figure 3: Prices and quantities under congestion from market 1 to market 2

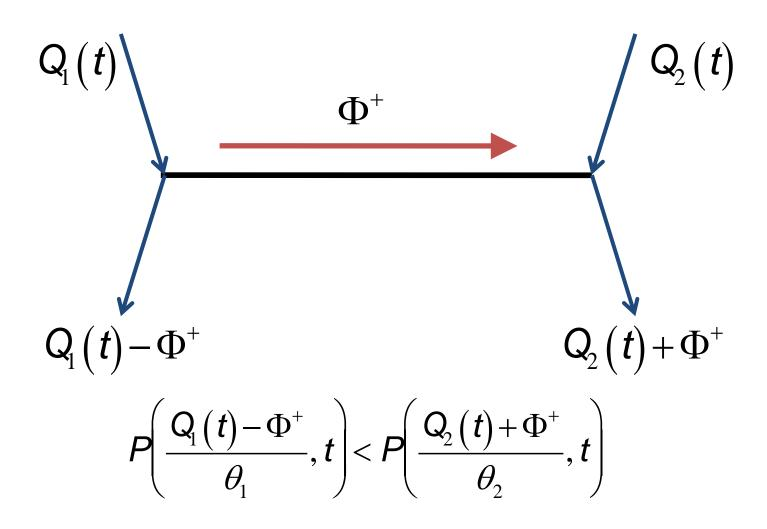


Figure 4: congestion regimes if $\theta_1 K_2^U \le \theta_2 K_1^U$

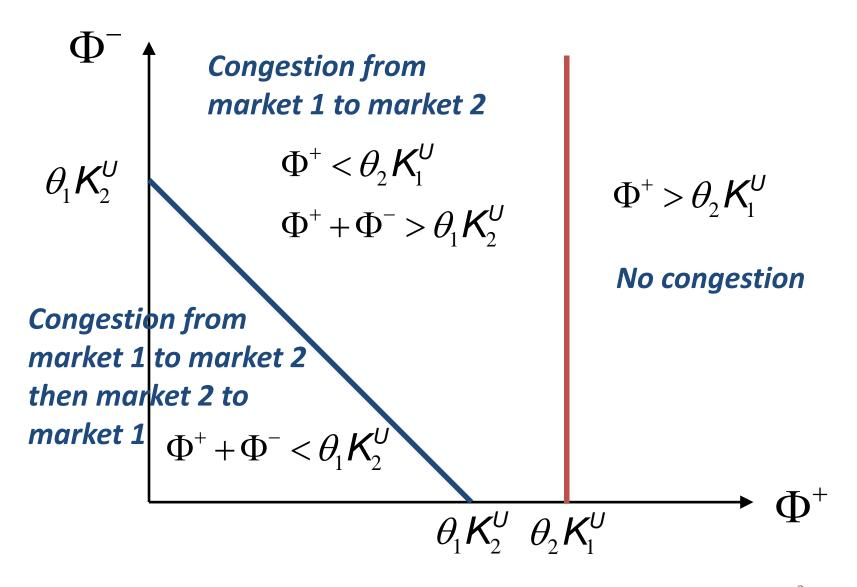


Figure 5a: Sequence of Cournot equilibria, market 1

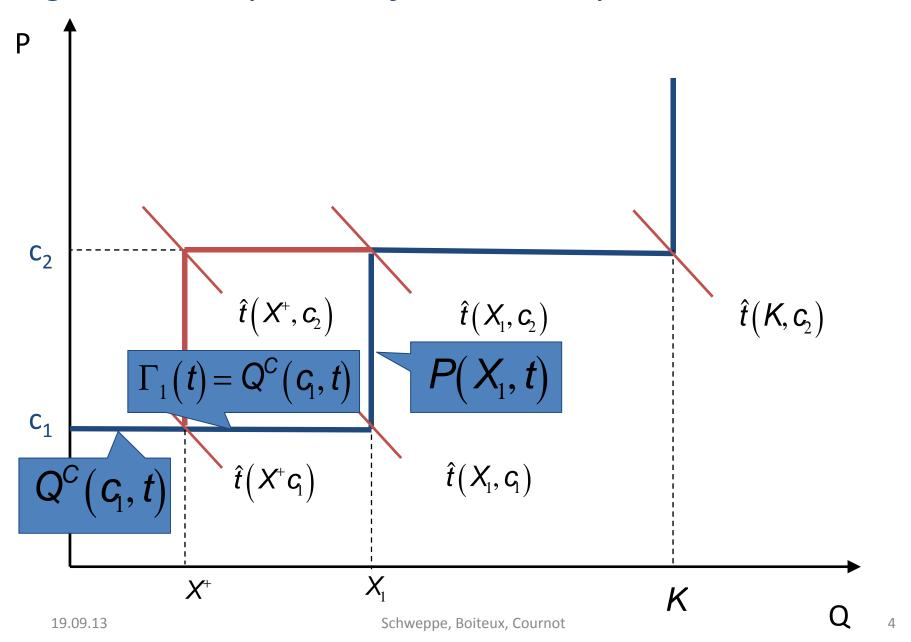


Figure 5b: Sequence of Cournot equilibria, market 2

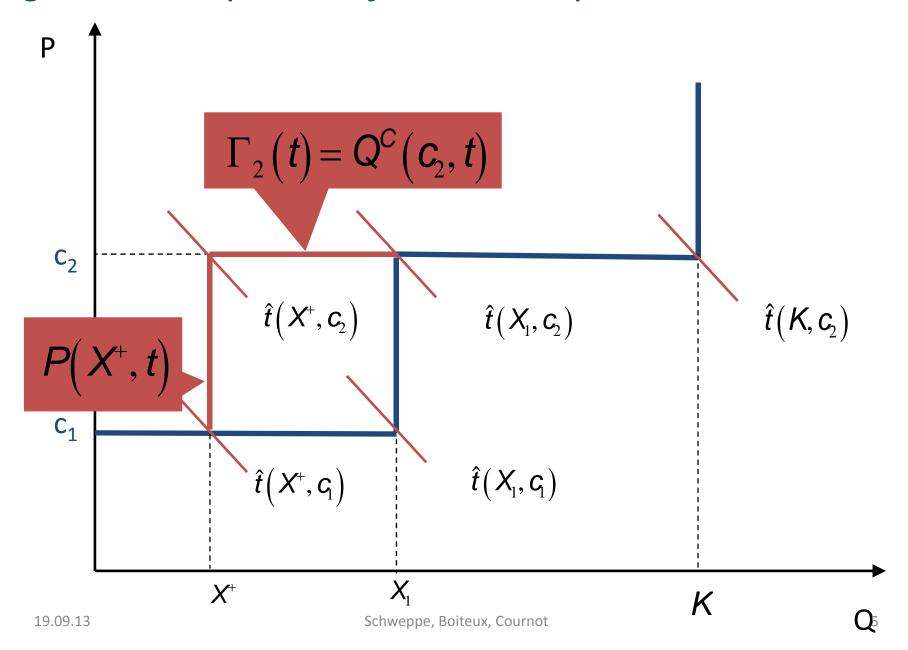


Figure 5c: Sequence of Cournot equilibria, congestion has stopped

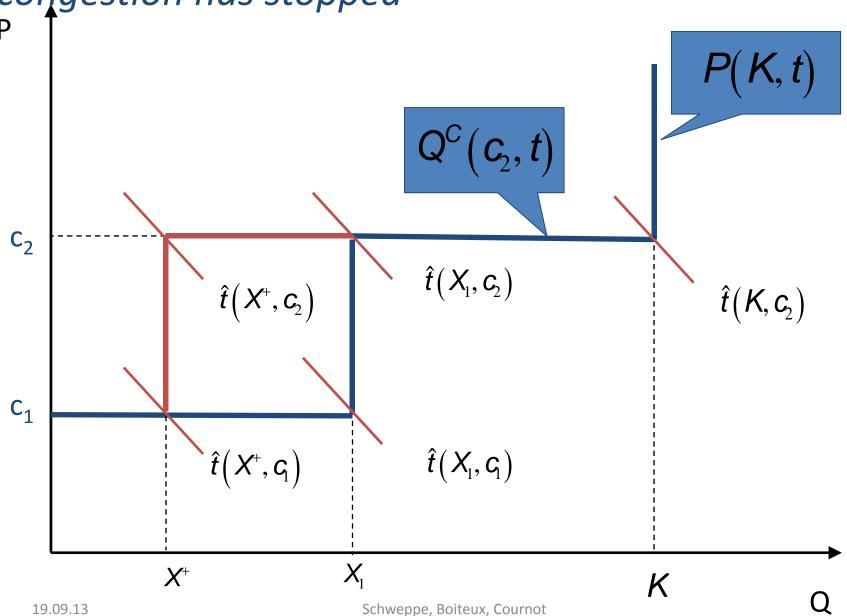


Figure 6a: sequence of Cournot equilibria, market 1

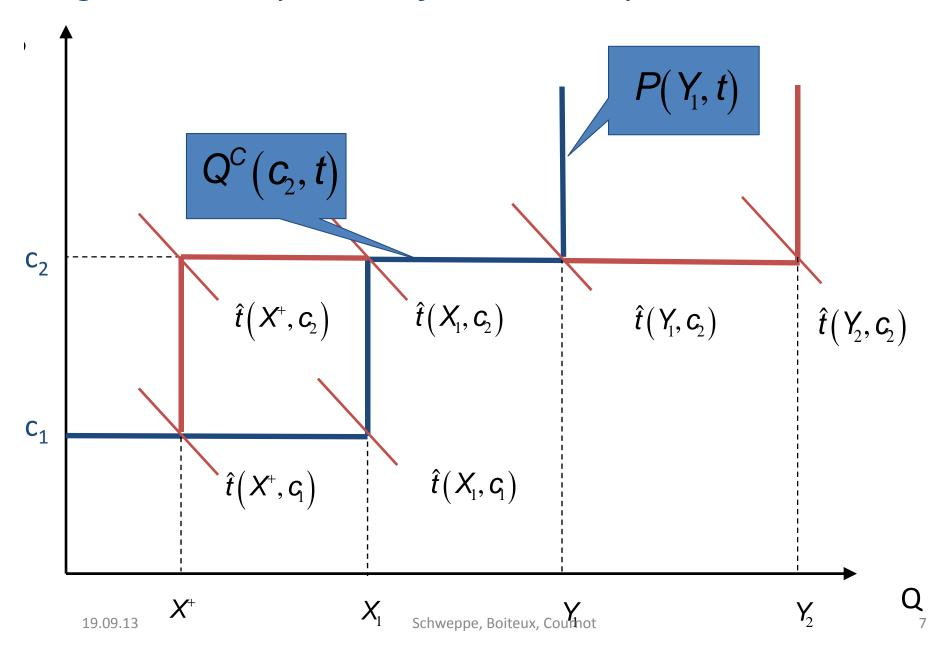


Figure 6b: sequence of Cournot equilibria, market 2

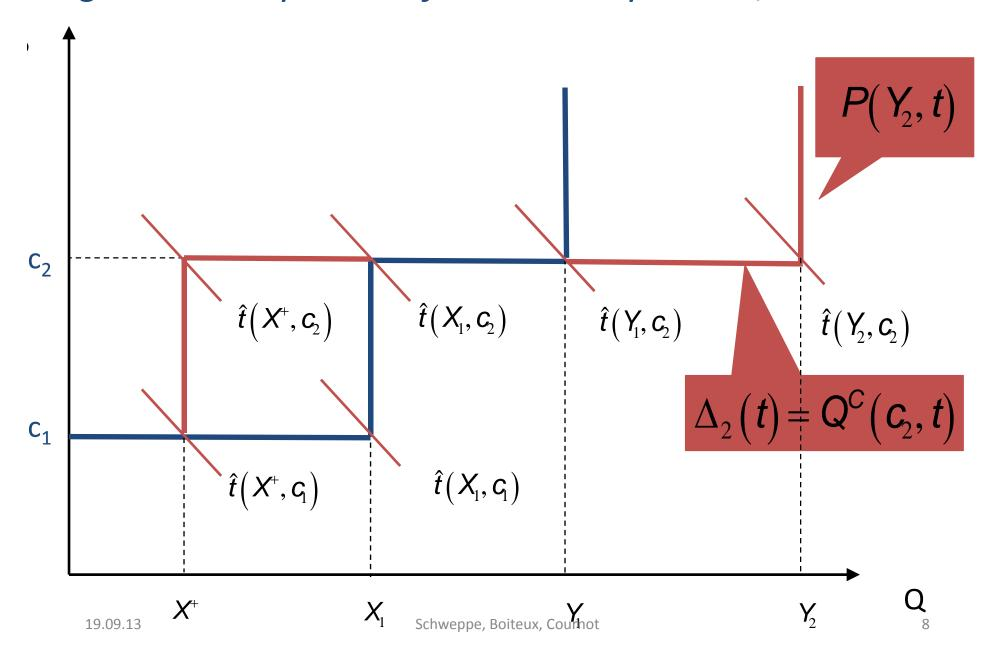
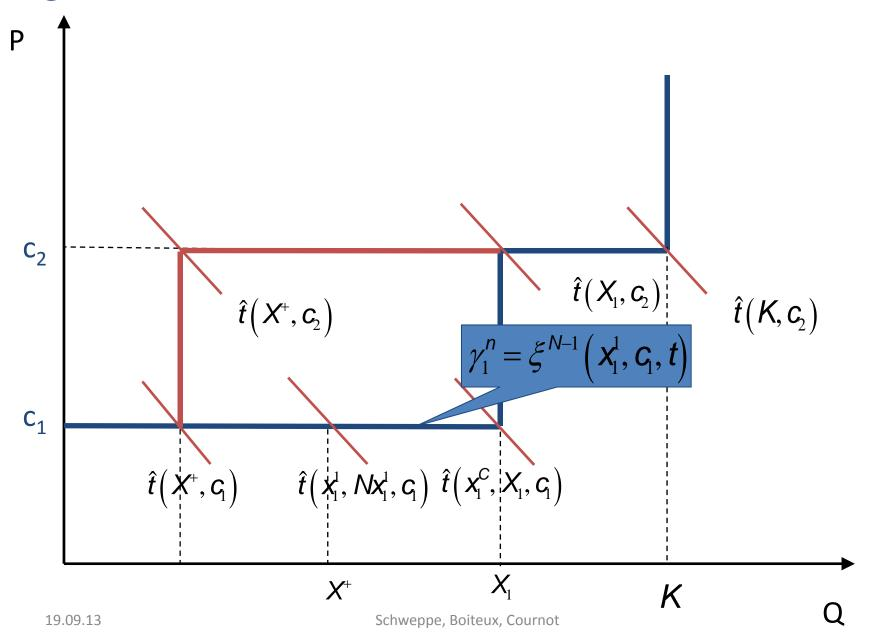


Figure 7: small downward deviation



9

Figure 8: large downward deviation

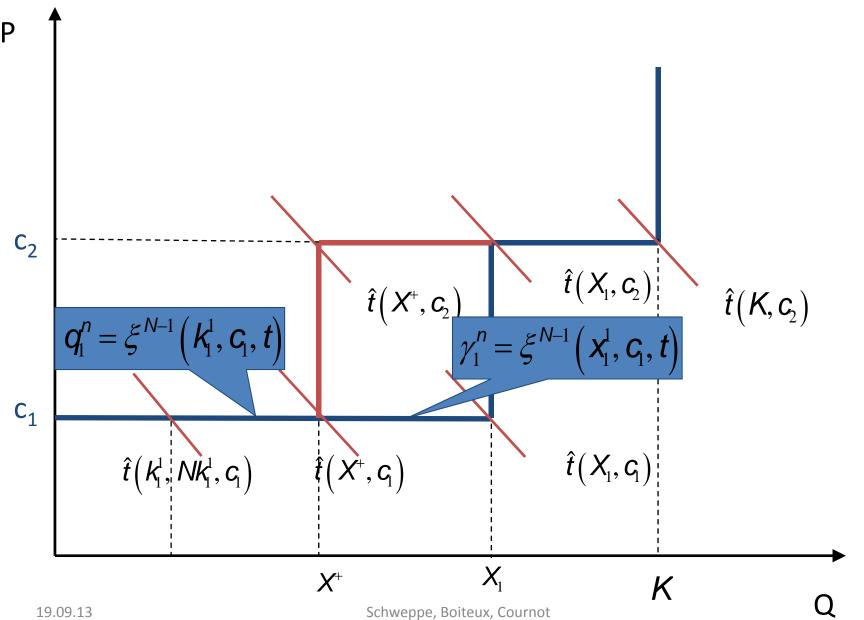


Figure 9: very large downward deviation

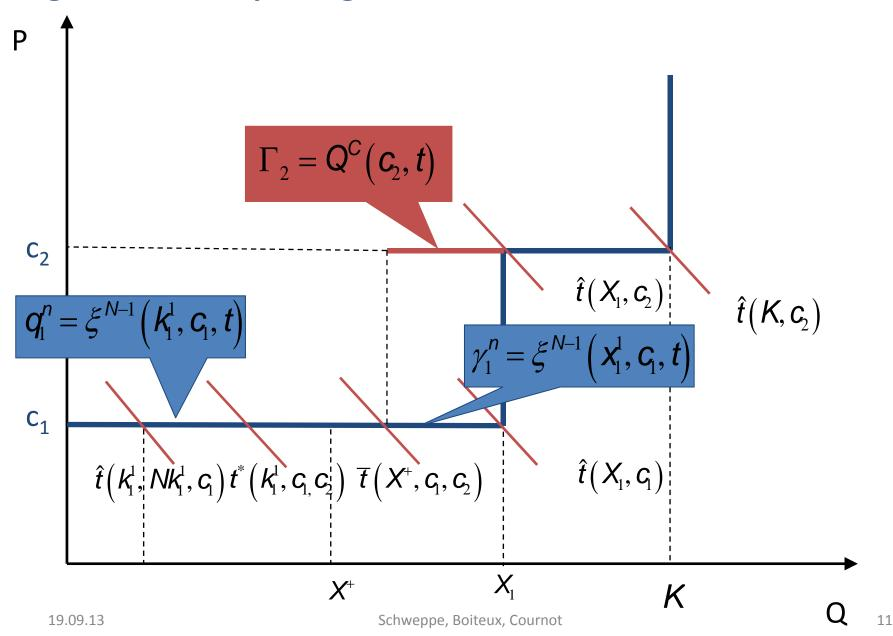


Figure 10: upward deviation

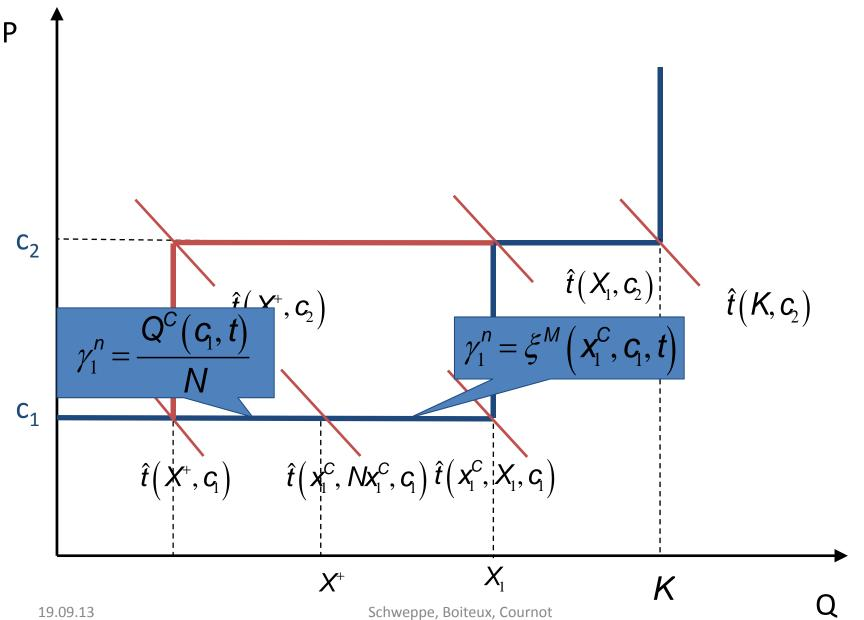


Figure 11: small downward deviation – 2 way congestion

