

June 2023

“Health capital norms and intergenerational transmission of non-communicable chronic diseases”

Catarina Goulão and Agustín Pérez-Barahona

Health aspirations and the epidemic of non-communicable chronic diseases*

Catarina Goulão

Toulouse School of Economics, INRAE, University of Toulouse Capitole, France

Agustín Pérez-Barahona[†]

THEMA, CY Cergy Paris Université and Ecole Polytechnique, France

June 2, 2023

Abstract

We look at how social norms regarding health affect the dynamics of an epidemic of non-communicable chronic diseases (NCDs). We present an overlapping generations model in which agents live for three periods (childhood, adulthood and old age). Adulthood consumption choices have an impact on the health capital of the following period, which is in part inherited by their offspring and affects their offsprings' probability of developing a NCD. As a result of this intergenerational externality, agents would choose lower health conditions and higher unhealthy activities than what is socially optimal. In addition, parental choices affect their own old age health capital and thus their offspring health aspirations. Such health aspirations work as social norms as they constrain individual behavior. Yet we show that they enhance welfare because they counterbalance the former intergenerational externality leading to lower levels of NCDs. As a result, externalities can be internalized with lower taxes and strong health aspirations.

*We thank Andrea Attar, Philippe Bontems, Pierre Dubois, Davide Dragone, Fabian Gouret, Emmanuel Thibault and Marcus Pivato, for their helpful comments and suggestions. Financial support from ANR under grant ANR-17-EURE-0010 (Investissements d'Avenir program), from the Chaire “*Marché des risques et creation de valeur*” of the FdR/SCOR and from the Labex MME-DII is gratefully acknowledged.

[†]Corresponding author at: CY Cergy Paris Université, 33 boulevard du Port, 95011 Cergy-Pontoise Cedex, France; e-mail: agustin.perez-barahona@cyu.fr

Keywords: Health capital, Chronic diseases and obesity, Social transmission, Intergenerational social norms.

Journal of Economic Literature: H21; H23; I18.

1 Introduction

The prevalence of non-communicable chronic diseases (NCDs) have been rising for decades both in high and low income countries. Most common NCDs are some types of cancer, diabetes, cardiovascular diseases or chronic respiratory diseases. NCDs are an epidemic accounting for 70% of deaths worldwide, though not a fatality we should prepare to die of prematurely.

In fact, estimates suggest that 80% of NCDs' premature deaths would be preventable with an appropriate change in its most important risk factors such as unhealthy eating, smoking and physical inactivity. It is not easy to change modifiable risk factors. Unhealthy eating results in obesity rates over 1/3 in some countries. Fiscal policies have been put in place with a hope to stop obesity and NCDs epidemics but their efficacy has been limited.

The question we rise is whether there could be a mechanism that could halt obesity and NCDs epidemics from the inner of society. We propose a model where health aspirations, namely a health norm, affect the dynamics of an epidemic of NCDs. First, we model the epidemics of NCDs by allowing adulthood consumption choices to impact their health capital, which is in part inherited by their offspring and affects their probability of developing a NCD. This mechanism gives rise to an intergenerational externality that would be at the origin of high prevalence levels of NCDs. Then, an additional layer of externality is introduced since we allow for health comparisons across co-horts. Individuals learn from previous generations, their reference group, how healthy they can be since previous generations have made it. Such health aspirations work as social norms as they constrain individual behavior. Yet we show that they enhance welfare because they counterbalance the former intergenerational externality leading to lower levels of NCDs. As a result, externalities can be internalized with lower taxes and health aspirations.

Health aspirations are well documented in the literature on well-being. It gives evidence that well-being is more affected by relative increases of health (or income) than by absolute increases (see Easterling, 1974, 1995; Deaton, 2008 and, for a survey, Borghesi and Vercelli, 2010, and Genicot and Ray, 2020). As Deaton (2008) notes, increases in life expectancy are relevant for overall life satisfaction, no matter “whether life expectancy is high or low”.

In fact, life expectancy has been increasing steadily for the last two centuries, see Figure 1. Yet huge differences still exist across regions with people in Oceania expecting to live almost 20 years more than people in Africa. But these differences across regions or countries are less relevant for people's well-being than how their life expectancy compares to their best possible. People in Nigeria would be better-off in 2021 expecting to

live over 52 years, 5 years more than in 2000, even if this is 30 years less than what Japanese expect to live. People understand what is possible in absolute terms, i.e., life expectancy in Japan, but they understand as well what is possible conditional to their reality, i.e., their own life expectancy. Therefore their well-being increases with *realistic* health improvements.¹

The increasing trend in life expectancy is occasionally broken by wars or health shocks. In Figure 1 all regions experience a drop in life expectancy due to COVID, with highest estimations reaching a 2.3 year decrease in some countries (Islam, 2021). Even before, since 2014, it had already been reported a decrease life expectancy at birth for four consecutive years in the US.² Both the media and the scientific community have discussed the unexpected decreases extensively (see Woolf and Schoomaker, 2019), as if losses in life expectancy could not occur and health improvements were inevitable.

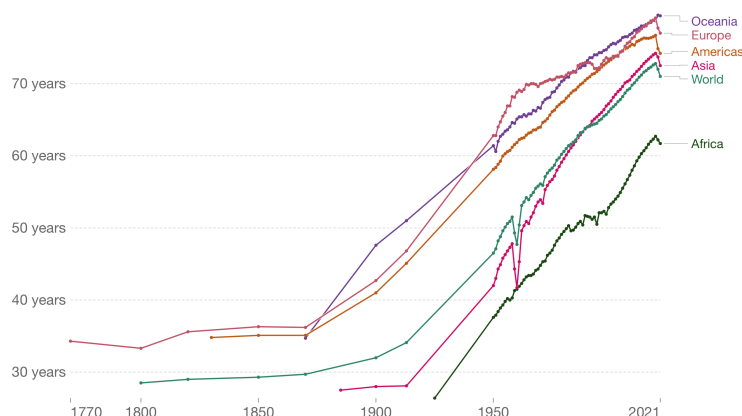


Figure 1: Life expectancy around the world; in (updated) Roser et al. (2013) (sources: Riley, 2005; Zijdemann and Ribeira da Silva, 2015; and UN, 2022)

In this paper we look at how health aspirations, a social norm, may affect the dynamic of an epidemics of NCDs. The literature on social norms is rich, diverse and from different disciplines (see Legros and Cislighi, 2020 for a recent overview of reviews). We adopt the social norm view of Young (1993, 2015) and understand a social norm as providing

¹One could ask whether individuals are realistic in understanding life-expectancy. This has been a well-accepted assumption in the literature since Hamermesh (1985), see as well Manski (2004). Hamermesh (1985) was a pioneer in attempting to understand whether individuals are realistic in forming their expected life horizons over which they maximize. He concludes that individuals use information regarding past cohorts' life expectancy, reflected in their contemporaneous life tables, to infer information on subjective life expectancy. His results were revalidated by Hurd and McGarry (1995), with a larger and more representative 1992 sample of individuals born from 1931 to 1941. Additionally, they found that subjective life expectancies are correlated with own parents' longevity experience.

²<https://data.oecd.org/healthstat/life-expectancy-at-birth.htm>

information, i.e., health status of previous generation, and indicating courses of action, i.e., individuals' consumption pattern that affects health.

This paper relates to a close branch of the literature that has used health comparisons as an ingredient in the explanation of the obesity epidemics and eating behaviors. In Levy (2002, 2009) weight is the result of rational food consumption and individuals trade-off the instantaneous satisfaction of food consumption with a deviation relative to their ideal weight. Deviating from their ideal weight generates an utility cost due to the social norm and because it increases probability of dying. Rationality, time discounting and a preference for instantaneous utility, justify why individuals end up with a higher weight than the ideal. Dragone (2009) extends Levy (2002) by introducing costly deviations from past consumption patterns, or consumption habits, which bring to the model weight oscillations.

In Levy (2002, 2009) and Dragone (2009) there is no reason for intervention since weight results from a rational eating decision and the reference of the social norm is exogenous. To justify government intervention, Mathieu-Bohl (2020) introduces bounded rationality. In her model the social norm affects directly misperception of weight gain which in turn affects probability of survival. She takes a public health approach and investigates which policies decrease obesity but these could differ from optimal ones.³

The present paper adds to the former literature two important aspects. First, an intergenerational externality which associated to imperfect altruism⁴ gives room for government intervention (in the same spirit as in Pavoni and Yazici, 2017, who provide an application to bequests). Secondly, we characterize the optimal allocation and the optimal policy. The questioning closer to ours is that of Dragone and Savorelli (2012) who ask what would be the exogenous reference level to which people compare to that would maximize utility. In our model that reference level is endogenous, in line with Genicot and Ray (2017, 2020). Additionally we analyse the strength of the norm that would maximize utility. In other words, we consider that governments can use health aspirations as a public policy.

More precisely, we present an overlapping generations model in which agents live for

³Social norms have also be used to explore the non-monotonic income obesity gradient. In Strulik (2014), individuals consume food and non-food products and suffer health costs and social disapproval whenever own BMI differs from an endogenous BMI of reference. If social disapproval is sufficiently low (endogenous), then a overweight of the median can arise as an equilibrium. Mathieu-Bohl and Wendner (2020) build on the argument that low caloric food is a positional good in the sense that a social norm about its consumption is more important the richer society is.

⁴We consider non-pure (paternalistic) and non-direct altruism in the sense of Galperti and Strulovici (2017). Imperfect altruism, particularly impure altruism, is in fact empirically supported (for instance, Johansson, 1994; or Ottoni-Wilhelm et al., 2017).

three periods (childhood, adulthood and old age), and where the dynamics of the economy are based on health capital accumulation (Grossman, 1972). All economic decisions are made at adulthood and therefore parents decide upon their consumption levels, and those of their offspring, which affect the level of health capital of the following period. Therefore, choices in adulthood have a direct impact on the inherited health capital of their offspring. Additionally, adulthood choices also affect their offspring's probability of developing a NCD in old age. These two first mechanisms were previously present in Goulão and Pérez-Barahona (2014). They induce an intergenerational externality that we use to suggest that the spread of NCDs can be rationalized as a result of the intergenerational transmission of modifiable risk factors. In addition, in this paper we assume that parental choices affect their offspring's health aspirations (as in de la Croix and Michel, 1999). We show that health aspirations counterbalances the intergenerational transmission of a modifiable risk factor enhancing health capital and decreasing the probability of NCDs. Therefore, from the point of view of a social planner, a positive level of social norms is desirable as it allows the planner to internalize the intergenerational externality.

Social norms seem to be powerful instruments to drive agents' actions. Example of applications are environmental (see Schumacher, 2022), health (see Cislighi and Heise, 2018 and the references therein), and several are the mechanisms at the ground of norms dynamics (see Legros and Cislighi, 2020 for a review). Using social norms as policy instrument raises several conceptual and practical questions, but in the end social norms intervention aim to change the pattern of behavior that is self-enforcing at the group level. Such an approach can be translated in our model to assume that a policy maker can affect the degree of self-enforcement of the social norm. Although we do not model this process (on shaping aspirations, see the references in Genicot and Ray, 2020), it is interesting to acknowledge its implications. We show that the social norm can be used to offset the other intergenerational externality due to the transmission of health capital and modifiable risk factors. In a way the social norm can be used along with taxes to decentralize the social optimum and, in particular, to escape health capital traps.

The remainder of the paper is organized as follows. Section 2 describes the economic environment. Then, individuals' choices and the particular role of social norms are analyzed in Section 3. In Section 4, we characterize the social optimum and discuss how public policies can restore optimality. Section 5 concludes.

2 Social norms on health capital

We assume a discrete-time infinity-horizon economy populated by overlapping generations of agents living for three periods: childhood, adulthood, and old age. Time is indexed by

$t = 0, 1, 2, \dots, \infty$, agents are identical within each generation, and there is no population growth (the size of each generation is normalized to 1).

Individuals have an expected lifetime utility function $U_t(c_t, v_t, h_{t+1}, n_t, \pi_t)$. At time t , adult agents care about consumption c_t and unhealthy consumption, v_t (or modifiable risk factors). They are also concerned about their health capital when old h_{t+1} (Grossman; 1972, 2000). We assume that individuals inherit from their parents' tastes with regard to health capital, which is similar to the model of aspirations of de la Croix and Michel (1999). Specifically, offspring are given a frame of reference of health capital, i.e., a norm n_t , against which they evaluate their old age health capital, h_{t+1} . Let $n_t = \epsilon h_t$, with $\epsilon > 0$. We suppose that the social norm has a disutility effect, i.e., $\partial U_t / \partial n_t < 0$. In particular, a stronger norm raises the health aspirations of individuals, reducing the utility provided by a given level of health capital h_{t+1} .

Agents take all decisions at adulthood. Adult agents allocate their income w_t among consumption, unhealthy activities, and health investments m_t as medical care and physical activity. The corresponding budget constraint is

$$w_t = c_t + v_t + m_t. \quad (1)$$

For simplicity, income is assumed to be exogenous.⁵ When elderly, in their last period of life, individuals might suffer from a NCD with a probability π_t , and die of old age by the end of the period. Specifically, we consider that $U_t(\cdot)$ is a strictly increasing function of c_t , v_t , and h_{t+1} , but decreasing in π_t and n_t .⁶ In particular, we consider a logarithmic utility function in order to get closed-form solutions:

$$U_t(c_t, v_t, h_{t+1}, \pi_t, n_t) = \ln c_t + \lambda \ln v_t + (1 - \pi_t)\gamma \ln(h_{t+1} - n_t) + \pi_t\gamma(1 - \phi) \ln(h_{t+1} - n_t), \quad (2)$$

where $\lambda > 0$ represents the weight that agents give to unhealthy activities, and $\gamma > 0$ stands for their concern about future health capital. The disutility of suffering from a NCD is captured by $\phi \in [0, 1]$ and is caused by the morbidity of a disease and time loss due to treatment, which reduces the utility driven from health capital in the last period of life.⁷ Finally, we note the effects of social norms: specifically, that the logarithmic specification implicitly imposes the restriction that $h_{t+1} > n_t = \epsilon h_t$, i.e., agents enjoy a

⁵Mariani et al. (2010) show that in this type of framework the results are robust to the introduction of endogenous income.

⁶We also assume that $\partial^2 U_t(\cdot) / \partial c_t^2$, $\partial^2 U_t(\cdot) / \partial v_t^2$, $\partial^2 U_t(\cdot) / \partial h_{t+1}^2$ are strictly negative, and $\lim_{c_t \rightarrow 0} \partial U_t(\cdot) / \partial c_t$, $\lim_{v_t \rightarrow 0} \partial U_t(\cdot) / \partial v_t$, $\lim_{h_{t+1} \rightarrow 0} \partial U_t(\cdot) / \partial h_{t+1} = +\infty$.

⁷Note that we allow for the two extreme cases: mortal disease ($\phi = 1$), and negligible morbidity ($\phi = 0$). Additionally by rearranging (2) in $U(\cdot) = \ln c_t + \lambda \ln v_t + (1 - \phi\pi)\gamma \ln(h_{t+1} - n_t)$, provides an alternative interpretation of the NCD: it shortens old age by $\phi\pi$, leading to a proportional reduction in utility.

higher health capital than the previous cohort. Also, for $\epsilon \rightarrow 0$, the model reduces to a model with no social norms, where agents fully enjoy the health capital accumulated when old. This case is informative as a benchmark.

Following Goulão and Pérez-Barahona (2014) we start by assuming, simplistically, that the probability of suffering from a NCD when old is a decreasing function of an agent's health capital at adulthood, i.e., $\pi_t = \pi(h_t)$, such that $\partial\pi(h_t)/\partial h_t < 0$, $\lim_{h_t \rightarrow 0} \pi(h_t) = \pi_H$ and $\lim_{h_t \rightarrow \infty} \pi(h_t) = \pi_L$, with $0 < \pi_L < \pi_H < 1$. Considering $\pi_t = \pi(h_t)$ means to neglect that agents' actions have an impact on their own probability of developing a NCD. This is of course not consistent with the literature on sin and unhealthy goods consumption that demonstrates the role of one's consumption on one's potential development of a NCD. Nonetheless, it allows us to focus firstly on the role of social norms on the intergenerational transmission mechanism, since we assume that adults' consumption choices solely affect their offspring' inherited health capital (h_t). Even in this extreme case, there is a role for corrective taxation. We then analyze in Section 4 the broader setup where we assume $\pi_t = \pi(h_{t+1})$, i.e., individuals' consumption additionally affects their own probability of developing an NCD.

As in Grossman (1972, 2000), our model assumes that health capital has a dynamic cover time. In particular, we consider the following law of motion:

$$h_{t+1} = (1 - \delta)h_t + \sigma m_t - \alpha v_t, \quad (3)$$

where $0 < \delta < 1$ and $\sigma, \alpha > 0$.

Health capital in old age, h_{t+1} , is a function of the inherited health capital h_t , accounting for the depreciation rate δ . Yet, agents may modify their health capital through health investments and unhealthy activities during adulthood. Thus, h_{t+1} , increases with health investments (m_t) where σ captures their effectiveness, and reduces with unhealthy consumption (v_t), where α captures their harmfulness. Therefore adulthood choices, v_t and m_t , modify their offspring' inherited health capital, as well as their offspring' inherited health capital norm. This assumption is consistent with recent research on epigenetics suggesting precisely that the risk factors of NCDs may affect the health capital of following generations (see for example Alm et al., 2017, on the grand parents' intergenerational transmission of health capital due to diet choices, and Barrès, 2016 for a dissemination article on epigenetics).

The parameter δ captures the depreciation of health capital from adulthood to old age (Grossman, 1972, 2000). It accounts for ageing and encompasses all exogenous factors that may decrease health capital during adulthood. Note that offspring inherit h_t by the beginning of their parents' adulthood. This implies that if no health investments such as physical activity are undertaken, future generations end up with lower health capital

than their parents. With such modelling, we aim to illustrate that individuals make consumption choices that increase or decrease their health capital. The health capital they then have at adulthood is transmitted towards their own offspring. They grow old in the following period and may develop diabetes, cardiovascular diseases, or various types of cancers, given their BMI. Because NCDs only occur at old age, we model the utility loss they impose through the parameter ϕ , which implies a reduction of the expected utility of health capital when old, as implied by the two last terms in (2).

As a result, the intergenerational transmission of NCDs occurs through three different channels. First, adulthood choices have a direct impact on their offspring' inherited health capital. Second, adulthood choices also affect their offspring' probability of developing a NCD in their old age. These two first mechanisms are two intergenerational externalities that were already present in Goulão and Pérez-Barahona (2014). Third, by affecting their own old age health capital, parental choices then in turn affect their offspring' inherited norms in relation to health capital. As it will become clear it is this latter externality that can counterbalance the effect of the formers and will act as a break in reducing the epidemics of NCDs.

3 The decentralized economy

The consumption problem reduces to maximizing (2) subject to (1) and (3). Combining the FOCs gives

$$\frac{\partial U_t}{\partial v_t} = \frac{\partial U_t}{\partial c_t} + \alpha \frac{\partial U_t}{\partial h_{t+1}}. \quad (4)$$

Since $\pi = \pi(h_t)$ and h_t is taken as given we can characterize the following closed form solutions for the specific utility function (2):

$$c_t = \frac{\sigma w_t + (1 - \delta - \epsilon)h_t}{\sigma[\lambda + 1 + \gamma(1 - \phi\pi_t)]}, \quad (5)$$

$$v_t = \frac{\lambda[\sigma w_t + (1 - \delta - \epsilon)h_t]}{(\sigma + \alpha)[\lambda + 1 + \gamma(1 - \phi\pi_t)]}, \quad (6)$$

$$m_t = \frac{\sigma[\gamma(\sigma + \alpha)(1 - \phi\pi_t) + \lambda\alpha]w_t - (1 - \delta - \epsilon)[(\lambda + 1)\sigma + \alpha]h_t}{\sigma(\sigma + \alpha)[\lambda + 1 + \gamma(1 - \phi\pi_t)]}. \quad (7)$$

A sufficient condition for $c_t, v_t > 0$, is that $\epsilon \leq 1 - \delta$, i.e., social norms are not too strong. Strong social norms imply high level of health capital, and the only way to increase health capital is to increase health investment m_t (see Eq. 3). However m_t is increased at the cost of pushing down general and unhealthy consumptions, otherwise the budget constraint (1) is not respected. Thus, $\epsilon \leq 1 - \delta$ ensures $c_t, v_t > 0$ and, in this case, $m_t > 0$ is guaranteed considering that agents' income is high enough (see Eq. 7). For the sake

of presentation, we assume $\epsilon \leq 1 - \delta$ and that w_t is sufficiently large to satisfy positivity. Appendix A considers the case of strong social norms.

From (7)-(5) we can observe that, all other things being equal, first, income (w_t) increases both consumption and unhealthy consumption but it also raises health investment. Second, for a given probability of NCDs, greater inherited health conditions (h_t) make health investments less valuable. Therefore health investment decrease while general and unhealthy consumption increase. Third, a greater probability of suffering from a NCD, a greater disutility of NCD (ϕ), or a lower concern about future health capital (γ), all decrease old age expected utility. Consequently, general and unhealthy consumption increase and health investments decrease. Finally, stronger inherited norms in relation to health capital increase health investments and therefore lowers general and unhealthy consumption.

3.1 Dynamics

Given the initial health conditions $h_0 > 0$, the dynamics of the economy is completely characterized by the evolution of health capital, as described by (3). By substituting (5)-(7) into (3), we get the corresponding transition function:

$$h_{t+1} = \frac{\epsilon(1 + \lambda)h_t + \gamma(1 - \phi\pi(h_t))[(1 - \delta)h_t + \sigma w_t]}{1 + \lambda + \gamma(1 - \phi\pi(h_t))} \equiv \varphi(h_t). \quad (8)$$

Note that $\varphi(h_t) > 0$ for all the values of the parameters assumed. Moreover, the stronger the social norm (ϵ) the greater the health capital when old, which is transmitted to their offspring (h_{t+1}).

We specify the function $\pi(h_t)$ in order to get further analytical results. In particular, consistent with the hypothesis on $\pi(h_t)$, we assume

$$\pi(h_t) = \begin{cases} \pi_H & \text{if } h_t < h^c, \\ \pi_L & \text{if } h_t \geq h^c. \end{cases} \quad (9)$$

The above step function assumes two possible probabilities of developing a NCD, depending on the health capital level. Considering a step function is obviously a simplification of reality but nonetheless it captures the main features of much of the medical literature on NCDs. Take, for example, the BMI cut off points proposed by WHO (1995). These cut off points (h^c in our step function) have been defined to reflect the risks of NCDs (π_L and π_H in the step function) to which the general population is exposed based on the simple BMI measure (weight in kilograms divided by height in meters squared, kg/m^2). Indeed, BMI threshold levels are a stylized representation of a complex reality but precisely due to their simplicity they can be used worldwide as guidelines and alerts in the prevention

and treatment of NCDs.⁸ In general, the medical literature is based on threshold levels above which it is assumed that the probability of diseases suddenly increases.

Taking (9), the corresponding transition function is then given by:

$$\varphi(h_t) = \begin{cases} \frac{(1+\lambda)h_t}{(1+\lambda)+\gamma(1-\phi\pi_H)}\epsilon + \frac{\gamma(1-\phi\pi_H)[(1-\delta)h_t+\sigma w_t]}{(1+\lambda)+\gamma(1-\phi\pi_H)} \equiv \varphi_{\pi_H}(h_t) & \text{if } h_t < h^c, \\ \frac{(1+\lambda)h_t}{(1+\lambda)+\gamma(1-\phi\pi_L)}\epsilon + \frac{\gamma(1-\phi\pi_L)[(1-\delta)h_t+\sigma w_t]}{(1+\lambda)+\gamma(1-\phi\pi_L)} \equiv \varphi_{\pi_L}(h_t) & \text{if } h_t \geq h^c. \end{cases} \quad (10)$$

We assume for simplicity that all exogenous elements of the model are constant. Therefore, neglecting technical progress and population growth, we focus on steady-state equilibria defined as fixed points of (10), i.e., $\varphi(h^*) = h^*$. Notice that this notion of long-run equilibrium requires $0 \leq \epsilon < 1$ due to (2). Individuals' frame of reference for their own health capital is thus a proportion of the health capital of the precedent cohort.

Assuming the functional form (9) we can show that the dynamics of the model admits two stable steady-states.

Proposition 1 *Let us define $h_{\pi_i}^*$ as:*

$$h_{\pi_i}^* = \frac{\gamma\sigma(1-\phi\pi_i)w}{(1-\epsilon)(1+\lambda) + \delta\gamma(1-\phi\pi_i)}, \quad (11)$$

where $0 \leq \epsilon < 1$, $i = \{H, L\}$, and $0 < h_{\pi_H}^* < h_{\pi_L}^*$. If $0 < h_{\pi_H}^* < h^c < h_{\pi_L}^*$, there exist two steady-states given by $h_{\pi_H}^*$ and $h_{\pi_L}^*$. Instead, if either $0 < h_{\pi_H}^* < h_{\pi_L}^* < h^c$ or $0 < h^c < h_{\pi_H}^* < h_{\pi_L}^*$, there is a unique steady-state given by $h_{\pi_H}^*$ and $h_{\pi_L}^*$, respectively. Moreover, all the steady-states are stable.

Proof. For an exogenous given income $w_t = w$, we get (11) by taking $h_t = h_{t+1} = h^*$ in (10). Provided that $0 \leq \epsilon < 1$, it is easy to verify that $0 < \varphi'_{\pi_i}(h_t) < 1$ for all h_t . This implies that each steady-state is strictly positive and stable. One can also check that $h_{\pi_H}^* < h_{\pi_L}^*$ since $h_{\pi_i}^*$ is a decreasing function of π_i . Moreover, as it is clear from (10), multiplicity of equilibria only happens when the cut off h^c is such that $h_{\pi_H}^* < h^c < h_{\pi_L}^*$ ■

The richer the economy, the better the long-term health conditions. Indeed, a wealthier household consumes more but also increases its investments in health. A greater effectiveness of health investments make it easier to reach a higher level of health capital; increases in the weight given to the future make relatively more important health capital in old age, leading to a higher long-term level.

⁸A complex reality sometimes calls for reformulation. In 2004, the WHO proposed different BMI thresholds to the Asian population because the medical literature suggested that the Asian population faced the risks of NCDs at lower BMI levels than the European population, see WHO (2004).

The two stable steady-states are represented in Figure 2. For a high probability of NCDs (π_H), the dynamics is given by φ_{π_H} and the equilibrium level of health capital $h_{\pi_H}^*$, which is below $h_{\pi_L}^*$, the equilibrium level of capital for a low probability of NCDs (π_L). Note also that $\varphi(h_t)_{\pi_H} < \varphi(h_t)_{\pi_L}$ for all $h_t > 0$ because $\varphi(h_t)_{\pi_i}$ is a decreasing function of π_i , and that this is also true for $\varphi(0)_{\pi_i}$. Moreover $\partial\varphi'_{\pi_i}(h_t)/\partial\pi_i \leq 0$ and, therefore, $\varphi(h_t)$ is steeper for lower probabilities of disease.

In an economy starting with poor health conditions, i.e., $h_0 < h^c$, agents strongly discount their old age because the probability of developing NCDs would be high. Then, they substitute health investments with consumption (including unhealthy activities), which leads to a long-run equilibrium $h_{\pi_H}^*$ characterized by a low level of health capital and a high probability of NCDs. This is in stark contrast to an economy such that $h_0 \geq h^c$. The lower discount of old age induces agents to invest more in health and, therefore, the economy ends up in a healthier situation $h_{\pi_L}^*$ and with a low probability of NCDs. Taking $w_t = w$, $h_t = h_{\pi_i}^*$ and $\pi_t = \pi_i$ in (5)-(7) for $i = \{H, L\}$, we get the corresponding steady-state equilibrium values for c , v , and m denoted by $c_{\pi_i}^*$, $v_{\pi_i}^*$ and $m_{\pi_i}^*$, respectively.

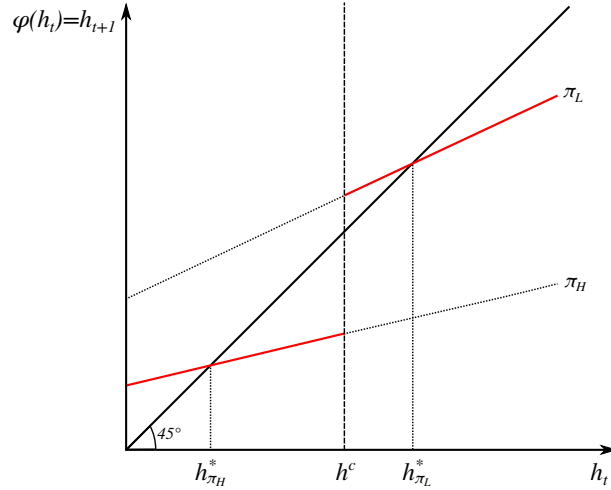


Figure 2: The two stable steady-states. The “low steady-state”, in which a low level of health capital is associated with a high probability of NCDs; and the “high steady-state”, in which a high level of health capital is associated with a low probability of NCDs.

3.2 Long-run equilibrium and social norms interventions

Having characterized the dynamics of the economy, we can now focus on the role of social norms on the long-run equilibria as illustrated in Figure 3.⁹ As observed above, the

⁹Note that all the results of this section and the following parts of the article are also valid for the case of strong social norms. See Appendix A.

stronger the social norm the greater the health capital when old, which is subsequently transmitted to their offspring, i.e., $\partial h_{t+1}/\partial \epsilon > 0$, see (8). This translates into a higher steady-state value of health capital, $\partial h_{\pi_i}^*/\partial \epsilon > 0$. Graphically, the slope of the transition function increases with the strength of the norm ($\partial \varphi'_{\pi_i}(h_t)/\partial \epsilon > 0$). Interestingly, this effect is greater for higher probabilities of developing a disease, $\partial(\partial h_{\pi_i}^*/\partial \epsilon)/\partial \pi_i > 0$. In Figure 3, this implies a steeper rotation for high levels of probability of NCDs, which results in a higher increase of the steady-state value of health capital for higher probabilities of NCDs. Intergenerational social norms encourage individuals to invest more in health. In terms of long-term health status, the norm counterbalances the reduced value for old age induced by a high probability of NCDs. The asymmetry of the effect comes from the fact that individuals with a low probability of disease value their old age more. A smaller discount already induces significant levels of long-term health capital, even in the absence of any norm. Therefore, the relative change due to the norm of their long-run health status would be smaller.

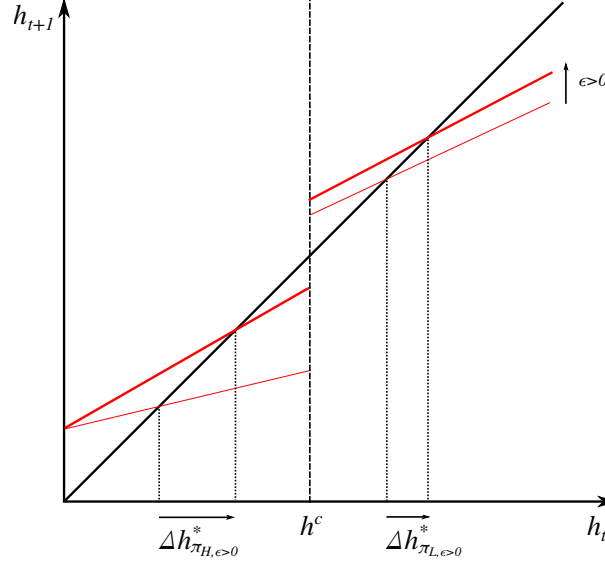


Figure 3: Social norms are more effective for economies in the health trap

Genicot and Ray (2017, 2020), in the different context of income distribution, also point out the role played by aspirations to explain poverty traps. An important implication of the effect of health aspirations as social norms on the equilibrium is that they could be used as policy instruments. Some literature on social norms interventions focus on the change in the pattern of behavior of the reference group, taking as immutable the social ties and social process upon which the social norm is built (see the Introduction and Legros and Cislighi, 2020). In our model, this would be illustrated as a shock on the health capital of the previous cohort (h_t), achieved with an increase in an exogenous parameter; σ for instance. This would mean a higher impact of health investments in

the accumulation of health capital. Shocks in other parameters such as a higher income (w) or a decrease in the weight that agents give to unhealthy activities λ would generate similar effects, see (11). Additionally, a positive shock in the social norm ϵ would also have a positive effect on the accumulation of health capital in the long term.

Suppose a policy maker can indeed change the strength of the norm ϵ . We do not enter into a discussion of how such a process would be achieved but focus on the analysis of its implications. Figure 4 below shows how social norms can induce the economy to escape the health capital trap. Consider a sufficiently high level of ϵ that would make the

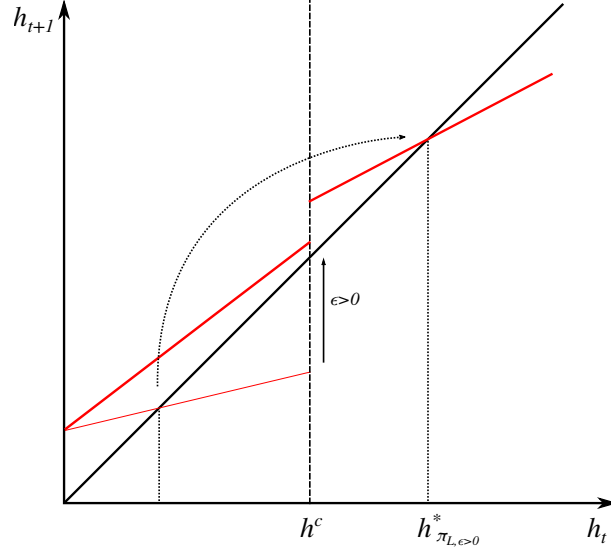


Figure 4: Social norms can be used to escape the health trap.

steady-state value of h always to the right of h^c , see (10). In this case, even an economy starting with a low health capital could achieve the high-health-capital-low-probability-of-disease steady-state if social norms are strong enough. We summarize this outcome in the following proposition.

Proposition 2 *Let us assume $h^c < \frac{w\sigma}{\delta}$. There is a strength level of the norm $\epsilon^c \in (0, 1)$ such that $h^*_{\pi_H}(\epsilon) \geq h^c$ for $\epsilon \geq \epsilon^c$. Moreover, $h^*_{\pi_L}$ would be the only long-run equilibrium of the economy.*

Proof. Considering $\pi_i = \pi_H$ in (11), one can find that $h^*_{\pi_H}(\epsilon) \geq h^c$ iff $\frac{\gamma(1-\phi\pi_H)(w\sigma-\delta h^c)}{h^c(1+\lambda)} \geq (1-\epsilon)$. Solving this condition, we identify the critical value

$$\epsilon^c \equiv 1 - \frac{\gamma(1-\phi\pi_H)(w\sigma-\delta h^c)}{h^c(1+\lambda)}. \quad (12)$$

Notice that ϵ^c should be lower than 1 because $\epsilon \in (0, 1)$. This is only possible if $h^c < \frac{w\sigma}{\delta}$. Finally, the low steady-state disappears when $h^*_{\pi_H}(\epsilon) \geq h^c$: as in Figure 3, the transition

function (10) associated to π_H crosses the 45°-line after h^c and, therefore, the economy ends up in $h_{\pi_L}^*$ for all $h_0 > 0$ ■

As is clear from Proposition 2, the threshold value of health capital h^c , as defined in the step function (9), is determinant to avoid the low-health-capital-high-probability-of-disease steady-state. We have not been precise about what influences h^c . We believe it clearly depends on biology, obviously, but also on the quality of medical technology and health care available, and captures the ability of national health systems to reduce premature mortality and morbidity due to NCDs. As examples, consider the prescription of drugs to prevent heart attacks and strokes, early screening of some types of cancers, and vaccinations against human papillomavirus. In fact, premature deaths due to NCDs occur mainly in low-and-middle income countries (82%) and the WHO highlights national health systems responses as key instruments in reducing these deaths (see WHO, 2014; in particular, Annex 1). In our model, this translates to having two different economies: a low-middle-income economy with a high h^c below which probabilities of disease are higher, and a high-income one in which an appropriate health care system, allows for a lower level of h^c .

Figure 5 illustrates the effect of improvements in medical technology on escaping the health capital trap. Appropriate health care and medical technology reduce the level of health capital below which individuals may develop a NCD with high probability from h_0^c to h_1^c . Consequently, the economy may escape more readily from the health capital trap.

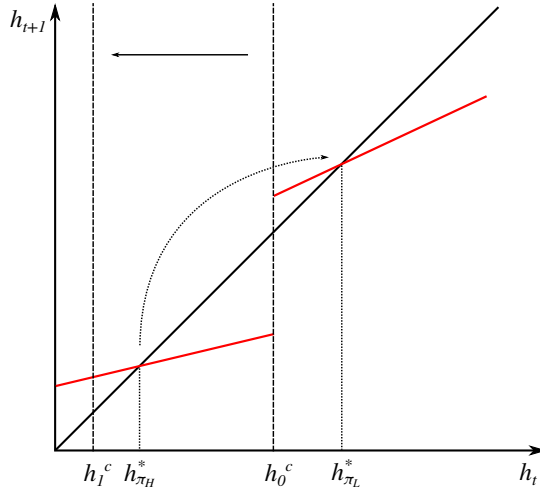


Figure 5: Improvement in medicine effectiveness ($\downarrow h^c$) can be used to escape the health capital trap.

A subsequent effect is that social norms do not need to be as strong to escape the health capital trap with improvements in health technology and care. Taking (12) it can

be checked that $\partial \epsilon^c / \partial h^c > 0$. That is, a decrease in h^c due to improvements in health technology lower the critical level of the social norm needed to escape the health capital trap.^{10,11}

The critical level ϵ^c needed to escape the health capital trap is also decreasing in income (w), in the effectiveness of health investments (σ) and in the weight given to the future (γ). All the three parameters have a positive impact on the trajectory of health capital (see Section 3.1), and therefore a lower level of ϵ^c is sufficient to escape the health capital trap. Conversely, increases in the high probability of NCDs (π_H), in the depreciation of health capital (δ), in the morbidity of the disease (ϕ), and in the relative utility of unhealthy eating (λ), all lead to increases in the minimum level of the social norm needed to escape the health capital trap. The effect is just the reverse, as all parameters lead to a decrease in the trajectory of health capital to the left of h^c and therefore a higher level of the critical social norm is needed to escape the health capital trap. Both higher levels of a high probability of disease and of morbidity lower the utility of health capital in old age: if the depreciation of health capital increases, lower levels of health capital will be attained at old age for the same investments, while increases in the relative utility of unhealthy eating make it more costly to invest in medical technology.

4 Welfare analysis

As observed before, households do not take into account the effect of their decisions on the welfare of future generations. They disregard, in particular, how their choices affect the probability of suffering from a NCDs of subsequent cohorts. We show in this section, that this results in suboptimal levels of health investments, as well as excessively high consumption and modifiable risk factors, over-prevalence of NCDs (suboptimal levels of health capital), and suboptimal welfare level.

We commence the welfare analysis by describing the social optimum in a generalized

¹⁰This effect is not exclusive to NCDs. Consider the current COVID-19 crisis and take the social norm to be social interactions among individuals. In 2020, and in the absence of medical technology to deal with the virus, nations worldwide were forced to impose an extreme level of the “social norm” and impose lockdown to minimize social interactions. Though a careful analysis is still required in due course, countries in which screening was available and infected individuals were identified have not (to the best of our knowledge) imposed lockdowns, even though strict rules of social interaction were imposed, such as the use of masks or minimum physical distancing among individuals.

¹¹Note also in Proposition 2 that the condition $h^c < \frac{w\sigma}{\delta}$ is required because in our model ϵ is bounded by 1 (otherwise, ϵ^c would be greater than 1). An interpretation for this condition is that there is a social norm that makes the economy avoid the health trap if medical technology (or health systems) are good enough, and thus, if h^c is low enough.

version of the framework introduced in Section 2. This allows us to identify the different mechanisms behind the intergenerational externality stressing the role played by social norms. Then, we will consider sin taxes as a policy to re-establish social optimality and remark on how the negative effect of the externality is attenuated under the presence of social norms on health capital. This requires an investigation as to what extent strengthening social norms can lessen the pressure for high taxes, and ultimately opens the discussion about the optimal level of social norms.

4.1 Social optimum *vs.* decentralized solution

Let us first study the social optimum by considering a full-fledged forward-looking social planner, who maximizes a social welfare function that includes the utility of all generations. We also generalize the setup considered in the previous sections, assuming that adult consumption affects one own probability of NCDs. This assumption corresponds more to reality where NCDs are mainly evidenced after 40 years old and also depend on adulthood eating choices. In the previous sections, we have neglected this important effect to focus entirely on the intergenerational externality and on the role of social norms. We now add a layer of complexity and assume $\pi = \pi(h_{t+1})$, with $\partial\pi(h_{t+1})/\partial h_{t+1} < 0$, $\lim_{h_{t+1} \rightarrow 0} \pi(h_{t+1}) = \pi_H$ and $\lim_{h_{t+1} \rightarrow \infty} \pi(h_{t+1}) = \pi_L$, with $0 < \pi_L < \pi_H < 1$.

The full-fledged forward-looking social planner seeks to maximize the social welfare function $\beta^{-1}U_{-1} + \sum_{t=0}^{\infty} \beta^t U_t(c_t, v_t, n_t, h_{t+1}, \pi_t)$ subject to (1), (3), and $c_t, v_t, m_t, h_t > 0$, where w_t and h_0 (initial condition) are given, and $\beta \in (0, 1)$ represents the inter-temporal discount rate. For this problem the Lagrangian is

$$\mathcal{L} = \beta^{-1}U_{-1} + \sum_{t=0}^{\infty} \beta^t [U_t(c_t, v_t, n_t, h_{t+1}, \pi_t) + \xi_{t+1}\Omega_t], \quad (13)$$

where $\Omega_t \equiv (1-\delta)h_t + \sigma w_t - (\sigma + \alpha)v_t - \sigma c_t - h_{t+1}$ and $\xi_{t+1} > 0$ is the Lagrangian multiplier (shadow price of health capital). Combining the FOCs ($\partial\mathcal{L}/\partial c_t = 0$, $\partial\mathcal{L}/\partial v_t = 0$ and $\partial\mathcal{L}/\partial h_{t+1} = 0$), the social optimum is characterized by the expression

$$\frac{\partial U_t}{\partial v_t} = \frac{\partial U_t}{\partial c_t} + \alpha \left(\frac{\partial U_t}{\partial h_{t+1}} + \frac{\partial U_t}{\partial \pi_t} \frac{\partial \pi_t}{\partial h_{t+1}} \right) + \alpha\beta \left[\xi_{t+2}(1-\delta) + \frac{\partial U_{t+1}}{\partial n_{t+1}} \frac{\partial n_{t+1}}{\partial h_{t+1}} \right]. \quad (14)$$

We can then compare this condition with the one corresponding to the decentralized solution, where each individual maximizes the utility $U_t(c_t, v_t, n_t, h_{t+1}, \pi_t)$ subject to (1), (3), and $c_t, v_t, m_t, h_t > 0$, and w_t and h_0 (initial condition) are given. Combining the FOCs on c_t , v_t and h_{t+1} give us

$$\frac{\partial U_t}{\partial v_t} = \frac{\partial U_t}{\partial c_t} + \alpha \left(\frac{\partial U_t}{\partial h_{t+1}} + \frac{\partial U_t}{\partial \pi_t} \frac{\partial \pi_t}{\partial h_{t+1}} \right), \quad (15)$$

which describes the decentralized solution.¹² The decentralized solution is not socially optimal since equations (14) and (15) are different. These conditions differ in the last term of (14) that clearly demonstrates the different sources of the intergenerational externality not considered by individuals. They do not account for the direct effect of health capital transmission on future generations, as captured by $\xi_{t+2}(1 - \delta)$. Furthermore, they do not consider the indirect effect of the inherited health capital imposed by the social norm, $\frac{\partial U_{t+1}}{\partial n_{t+1}} \frac{\partial n_{t+1}}{\partial h_{t+1}}$. Indeed, if both effects vanish (*i.e.*, $\delta \rightarrow 1$, and $\epsilon \rightarrow 0$ implying $\partial n_{t+1} / \partial h_{t+1} = 0$) the externality disappears resulting in the equality of (14) and (15).

4.2 Taxes

Since individuals do not take into account the social transmission of NCDs we can set taxes on unhealthy activities in order to reestablish social optimality. Let us consider the decentralized problem with a tax (τ_t) on unhealthy consumption. The resulting tax revenue is used to subsidize (s_t) healthy activities m_t (see, for instance, Goulão and Pérez-Barahona, 2014; and Cremer *et al.*, 2016).

Individuals maximize $U_t(c_t, v_t, n_t, h_{t+1}, \pi_t)$ subject to (3) and the modified budget constraint

$$w = c_t + (1 - s_t)m_t + (1 + \tau_t)v_t, \quad (16)$$

taking s_t and τ_t as given. Finally, at the equilibrium, $s_t m_t = \tau_t v_t$ for all $t \geq 0$. The corresponding FOCs yield

$$\frac{\partial U_t}{\partial v_t} = \frac{\partial U_t}{\partial c_t} + \left(\sigma \frac{\tau_t}{1 - s_t} + \alpha \right) \left(\frac{\partial U_t}{\partial h_{t+1}} + \frac{\partial U_t}{\partial \pi_t} \frac{\partial \pi_t}{\partial h_{t+1}} \right). \quad (17)$$

Equating this expression to the social optimum condition (14), we get the optimal trajectory for this policy as stated in the following proposition:

Proposition 3 *The optimal tax policy is characterized by*

$$\frac{\tau_t}{1 - s_t} = \frac{\alpha \beta \xi_{t+2}(1 - \delta) + \frac{\partial U_{t+1}}{\partial n_{t+1}} \frac{\partial n_{t+1}}{\partial h_{t+1}}}{\sigma \frac{\partial U_t}{\partial h_{t+1}} + \frac{\partial U_t}{\partial \pi_t} \frac{\partial \pi_t}{\partial h_{t+1}}}. \quad (18)$$

Taxes allow the recovery of optimality, forcing households to internalize how their individual choices affect future generations' welfare.

This result contrasts to Kalamov and Runkel (2020) because in their setting a uniform tax is only second best. They focus on the taxation problem when unhealthy consumption

¹²For the particular case where adult consumption does not affect probability of NCDs ($\pi_t = \pi(h_t)$) the term $\frac{\partial U_t}{\partial \pi_t} \frac{\partial \pi_t}{\partial h_{t+1}}$ disappears in (14) and (15) because by assumption $\partial \pi_t / \partial h_{t+1} = 0$. In this case the analogous of (15) is (4), as already stated in Section 3.

in childhood creates habits and affects marginal utility of consumption of the unhealthy good in adulthood. Conversely, the consumption of unhealthy goods in adulthood has no effect on the future consumption of offspring. Therefore, a uniform tax on unhealthy consumption cannot be first best because unhealthy goods consumption has different externalities depending on the period of life in which consumption occurs.

It is interesting to observe that, all other things being equal, $\partial\tau_t/\partial\epsilon < 0$, meaning that a stronger social norm (ϵ) is associated with a lower level of optimal tax. This is an implication of the disutility effect of the social norm. In particular, specifying the social norm as $n_t = \epsilon h_t$, in the functional utility form (2) yields $\frac{\partial U_{t+1}}{\partial n_{t+1}} \frac{\partial n_{t+1}}{\partial h_{t+1}} = -\epsilon$. Note also that in the absence of transmission mechanisms ($\delta \rightarrow 1$ and $\partial n_{t+1}/\partial h_{t+1} = 0$) the proposition directly shows that $\tau_t = 0$ and, since at the equilibrium $s_t m_t = \tau_t v_t$, $s_t = 0$ as well.

4.3 Golden rule

To further explore the role of social norms on the tax level, we focus on the golden rule problem defined in Chichilnisky *et al.* (1995). As in Mariani *et al.* (2010), the golden rule allocation can be considered as a constrained social optimum in which the planner maximizes the aggregate surplus at the steady-state. We can see it as the problem faced by a “myopic” social planner, who treats all generations symmetrically (as if they were all already at the steady-state) and ignores the transition process. The main advantage of this constrained social optimum is the greater analytical tractability of the problem. Additionally, by assuming further the step function (9), we can get a closed-form expression for the tax policy and the effect of the norm.¹³ This will allow us to tease out the key mechanisms regarding social welfare.

In solving the golden rule problem the social planner maximizes $U(c, v, n(h), h, \pi(h))$, subject to (1) and (3) at the steady-state, and $c, v, m, h > 0$. The Lagrangian for this problem is

$$\mathcal{L} = U(c, v, n, h, \pi) + \xi \left[\frac{\sigma}{\delta}(w - c) - \frac{\alpha + \sigma}{\delta}v - h \right], \quad (19)$$

where $\xi > 0$ is the Lagrangian multiplier and w is given. From the FOCs ($\partial\mathcal{L}/\partial c = 0$, $\partial\mathcal{L}/\partial v = 0$ and $\partial\mathcal{L}/\partial h = 0$), the golden rule allocation is characterized by

$$\frac{\partial U}{\partial v} = \frac{\partial U}{\partial c} + \frac{\alpha}{\delta} \left(\frac{\partial U}{\partial h} + \frac{\partial U}{\partial \pi} \frac{\partial \pi}{\partial h} + \frac{\partial U}{\partial n} \frac{\partial n}{\partial h} \right). \quad (20)$$

By contrasting this expression with the decentralized condition (15) at the steady-state we can see that they differ in $\frac{\partial U}{\partial n} \frac{\partial n}{\partial h}$ and δ . As before, individual choices are not

¹³Note that at the steady-state it is indifferent to assume that $\pi \equiv \pi(h_t)$ or alternatively $\pi \equiv \pi(h_{t+1})$ follow the step function (9).

socially optimal because households neglect both direct and indirect effects of health capital transmission. If $\delta \rightarrow 1$ and $\partial n/\partial h = 0$ the decentralized solution would coincide with the golden rule since the externality vanishes.

Proceeding as in section 4.2 we identify the optimal (golden) policy by equating condition (17) at the steady-state with (20):

$$\frac{\tau}{1-s} = \frac{\alpha}{\sigma\delta} \left[(1-\delta) + \frac{\frac{\partial U}{\partial n} \frac{\partial n}{\partial h}}{\frac{\partial U}{\partial h} + \frac{\partial U}{\partial \pi} \frac{\partial \pi}{\partial h}} \right]. \quad (21)$$

As expected, without externality ($\delta \rightarrow 1$ and $\partial n/\partial h = 0$) taxes/subsidies would not be required and, therefore, $\tau = 0$ and $s = 0$. We can follow the functional forms of Section 3 and investigate the corresponding closed-form solutions.

Proposition 4 *Provided $\pi(h_{t+1})$ defined as the step function (9), the optimal sin tax verifies*

$$\frac{\tau}{1-s} = \frac{\alpha}{\sigma\delta} [(1-\delta) - \epsilon]. \quad (22)$$

Proof. At the steady-state, the probability π of suffering from a NCD is either π_H or π_L provided the step function (9). Then, taking the corresponding FOCs and $\partial\pi/\partial h = 0$, it is easy to see that the optimal policy $\frac{\tau}{1-s}$ verifies (21) without the term $\frac{\partial U}{\partial \pi} \frac{\partial \pi}{\partial h}$. Moreover, for the utility function (2), $\frac{\partial U}{\partial h} = \frac{1}{h-n}$ and $\frac{\partial U}{\partial n} \frac{\partial n}{\partial h} = -\frac{\epsilon}{h-n}$ because the norm is defined as $n = \epsilon h$. Finally (22) is obtained by rearranging terms ■

Proposition 4 clearly shows that the strength of the norm (ϵ) decreases the tax. In addition, the closed-form (22) allows us to identify further mechanisms behind this effect. We can see that the reduction of the tax will be greater the stronger the harm of unhealthy activities (α) and the weaker the effectiveness of health maintenance activities (σ). In contrast, a low transmission of health capital between generations (*i.e.*, high δ) reduces the effect because the externality would be moderate. Indeed, we recover the generalized result that there is no need for corrective taxation in the extreme situation of no transmission of health capital and the non-existence of social norm ($\delta \rightarrow 1$ and $\epsilon = 0$).

In order to better understand how stronger social norms lessen taxes, let us examine the golden rule allocation values. Considering the assumptions in Proposition 4, we can compute the golden rule allocation values from the FOCs of the constrained social planner.

Proposition 5 *When the probability of NCDs is given by the step function in (9), the*

golden rule allocation is characterized by

$$h_{\pi_i}^g = \frac{\gamma\sigma(1 - \pi_i\phi)w}{\delta[(1 + \lambda) + \gamma(1 - \phi\pi_i)]}, \quad (23)$$

$$c_{\pi_i}^g = \frac{w}{(1 + \lambda) + \gamma(1 - \phi\pi_i)}, \quad (24)$$

$$v_{\pi_i}^g = \frac{\lambda\sigma w}{(\alpha + \sigma)[(1 + \lambda) + \gamma(1 - \phi\pi_i)]}, \quad (25)$$

$$m_{\pi_i}^g = \frac{[\lambda\alpha + (\alpha + \sigma)\gamma(1 - \phi\pi_i)]w}{(\alpha + \sigma)[(1 + \lambda) + \gamma(1 - \phi\pi_i)]}, \quad (26)$$

with $i = \{H, L\}$.

Note that the golden rule allocation is independent of the social norm. Since the golden rule is maximizing welfare at the steady-state (constant health capital), whatever the level of the social norm, health capital is kept constant. This effect is well captured by the functional forms assumed, in particular (2). We can compare the golden rule allocation with the decentralized solution. If there are no social norms ($\epsilon = 0$), it can be shown that $h_{\pi_i}^g > h_{\pi_i}^*$, $c_{\pi_i}^g < c_{\pi_i}^*$, $v_{\pi_i}^g < v_{\pi_i}^*$, $m_{\pi_i}^g > m_{\pi_i}^*$. Individuals invest too little in health and therefore, health capital is too low with excessive levels of consumption. As shown in Section 3, social norms ($\epsilon > 0$) induce households to invest more in health ($\partial m_{\pi_i}^*/\partial\epsilon > 0$), leading to higher levels of health capital ($\partial h_{\pi_i}^*/\partial\epsilon > 0$) and less consumption ($\partial c_{\pi_i}^*/\partial\epsilon < 0$ and $\partial v_{\pi_i}^*/\partial\epsilon < 0$). Then, as with a social norm, individual choices get closer to the optimal (golden rule) allocation, and it only requires a lower level of corrective tax to make individuals internalize the intergenerational externality.¹⁴

Thus far, our analysis has shown that social norms can significantly modify the welfare implications of the social transmission of NCDs. This is particularly evident when one considers public policies to correct the associated intergenerational externality. As shown above, the strength of social norms lessens the levels of taxes required to decentralize the optimal policy. It follows naturally to query whether an appropriate implementation of social norms can be used as an alternative to taxes. In the next section we will illustrate this point by focusing on the long-run equilibrium.

4.4 Optimal health capital norm

We consider a planner who, instead of using taxes, searches for the strength of the norm that maximizes social welfare at the steady-state. We are thus considering the golden

¹⁴Proposition 3 also underlines that a strong norm, $\epsilon > 1 - \delta$, would induce an excessive level of health investments, resulting in too much health capital and suboptimal levels of consumption. In this case the tax would be negative, playing the role of a subsidy.

rule problem in which the instrument variable is the level of the social norm instead of the tax level. In our model, the strength level of the norm is assumed to be constant; thus, focusing on the level of the norm at the steady-state is a natural step in the analysis. Additionally, as noted previously, the golden rule allocation is not affected by the level of social norms. Consequently, using the social norm as an instrument does affect individual choices but not the social optimum (golden rule).¹⁵

Before proceeding with the analysis, it is useful to consider the level of the norm that would have been *the most preferred* (ϵ^*) by the individual at the steady-state. This is obviously a conceptual construction that we use as benchmark. In our model individuals live for two periods, and if they make part of the cohorts alive at the steady-state, they take the norm as given. Using $n_t = \epsilon h_t$ in (2), the individual utility at the steady-state becomes:

$$U_{\pi_i}^* = \ln c_{\pi_i}^* + \lambda \ln v_{\pi_i}^* + (1 - \phi \pi_i) \gamma \ln((1 - \epsilon) h_{\pi_i}^*), \quad (27)$$

with $i = \{H, L\}$, and $c_{\pi_i}^*, v_{\pi_i}^*$ denoting individuals' choices' steady-state values. Provided (11) and the individual choices (5)-(7), we can see that ϵ has two opposite effects on the individual steady-state utility (27). On the one hand, $\partial U_{\pi_i}^* / \partial \epsilon < 0$ since $\partial c_{\pi_i}^* / \partial \epsilon < 0$ and $\partial v_{\pi_i}^* / \partial \epsilon < 0$. This effect is a direct consequence of the disutility of deviating from the norm. It states that the strength of the norm reduces long-run utility for a π_i given. Therefore, $\epsilon = 0$ would maximize individual utility if only this effect would be accounted for.

However, the strength of the norm also affects π_i through health capital accumulation. Indeed, a strong enough norm may allow an economy in the first step of (9), $\pi_i = \pi_H$, to sufficiently increase health capital and achieve the step π_L . In other words, if an economy is in a health trap, then a sufficient increase of the social norm allows the economy to escape the health trap, as illustrated previously in Figure 4. However, escaping the health trap is not a guarantee of achieving a higher utility. It is necessary that $U_{\pi_L}^* > U_{\pi_H}^*$, so that the most preferred level of the social norm is positive. We illustrate these two possibilities in Figure 6.

Suppose the economy is in the health trap ($\pi_i = \pi_H$). Figure 6(a) shows that departing from $\epsilon = 0$ and increasing ϵ has the initial effect of reducing $U_{\pi_H}^*$ due to the disutility

¹⁵For the sake of simplicity, we assume that the planner can directly set the social norm but abstract from the technology that enables its implementation. There are many contributions that look at how a social norm can evolve, be implemented or dissepated. Legros and Cislighi (2020) categorize five mechanisms and cite surveys covering each: correction of misperceptions, important in health-related behaviors and specifically in eating choices; structural changes, such as the implication of the availability of ready-to-eat meals; legal reforms, a prominent example is the ban of fast food advertisement from TV; role models; and power dynamics.

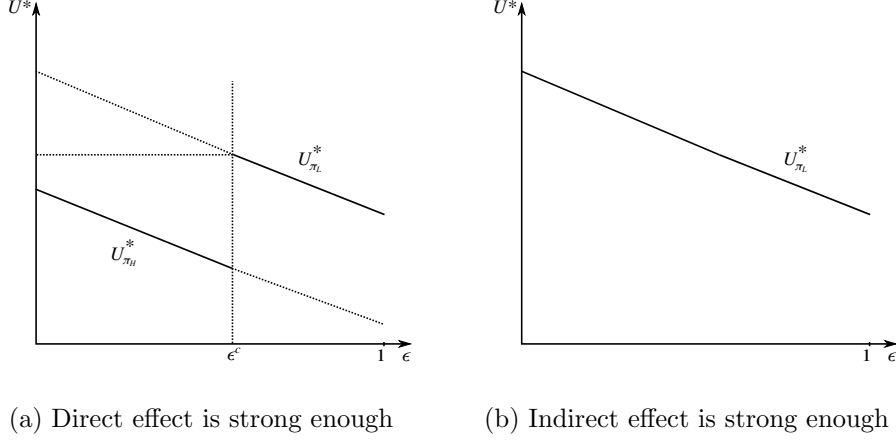


Figure 6: Most preferred social health norm

effect of the norm. Nevertheless, when the strength of the norm equals the critical value ϵ^c identified in Proposition 2, the economy escapes the trap and the long-run welfare becomes $U_{\pi_L}^* > U_{\pi_H}^*$. Since $U_{\pi_L}^*$ also diminishes with ϵ , the preferred level of the norm would be $\epsilon^* = \epsilon^c$. Figure 6(b) represents the scenario where the economy is in the high-health-capital-low-probability-of-disease steady-state when $\epsilon = 0$. For this case, setting a norm would be suboptimal and, therefore, $\epsilon^* = 0$. In summary, at the steady-state, individuals would prefer to “get rid” of the social norm because it acts as a constraint to individuals’ choices, unless ϵ^c allows them to achieve a higher steady-state and a higher level of utility. Proposition 6 states this result.

Proposition 6 *At the steady-state, the individual most preferred level of the norm is either zero, or ϵ^c provided that $\partial U_{\pi_i}^* / \partial \pi_i < 0$.*

Proof. The most preferred levels of the norm are easy to identify as long as $\partial U_{\pi_i}^* / \partial \pi_i < 0$. This condition holds iff the probability of suffering from a NCD has a strong enough effect on the long term health capital for all $\epsilon \in (0, 1)$. Indeed, we can see from (11) that the effect of the probability of suffering from a NCD on $h_{\pi_i}^*$ is negative; *i.e.*, $\partial h_{\pi_i}^* / \partial \pi_i < 0$. Then, considering (5)-(7) at the steady-state, it is possible to show that $\partial U_{\pi_i}^* / \partial \pi_i < 0$ iff $|\partial h_{\pi_i}^* / \partial \pi_i| > \psi_{\pi_i}$, where ψ_{π_i} is defined as

$$\psi_{\pi_i} \equiv \gamma \phi \left\{ \frac{(\sigma + \lambda)[(1 - \delta) - \epsilon]}{[(1 - \delta) - \epsilon]h_{\pi_i}^* + \sigma w} + \frac{\gamma(1 - \phi\pi_i)}{h_{\pi_i}^*} \right\}^{-1} \left\{ \frac{\sigma + \delta}{[(1 + \lambda) + \gamma(1 - \phi\pi_i)]} - \ln((1 - \epsilon)h_{\pi_i}^*) \right\} \quad (28)$$

■

Note that a greater probability of suffering from a NCD induces individuals to discount the future more. This has two opposite effects on the long term welfare $U_{\pi_i}^*$ since $U_{\pi_i}^*(c_{\pi_i}^+, v_{\pi_i}^+, h_{\pi_i}^*, \pi_i^-)$. On the one hand, $c_{\pi_i}^*$ and $v_{\pi_i}^*$ increase, raising $U_{\pi_i}^*$. However, on the other

hand, it reduces $U_{\pi_i}^*$ because π_i is higher and, moreover, $h_{\pi_i}^*$ reduces. As observed in the proof of Proposition 7, the overall impact is negative (*i.e.*, $\partial U_{\pi_i}^*/\partial \pi_i < 0$) iff the latter effect is stronger than the former one. This condition is the equivalent of saying that the reduction of the long term level of health capital is large enough; *i.e.*, $|\partial h_{\pi_i}^*/\partial \pi_i| > \psi_{\pi_i}$.

For this to happen, it is enough to ensure (sufficient condition) that health capital plays an important role in determining the level of well-being in the long term: if $h_{\pi_i}^*$ is “large”, $\partial U_{\pi_i}^*/\partial \pi_i < 0$ holds because $\psi_{\pi_i} < 0$.¹⁶ Furthermore, the specific characteristics of the NCD can also reinforce the reduction of the long term level of health capital. In our model, the disability of the disease is represented by the parameter ϕ . It easy to confirm that ϕ raises $|\partial h_{\pi_i}^*/\partial \pi_i|$ because individuals would give low value to the future if the NCD involves significant disability.

4.4.1 Golden rule norm and individual most preferred norm

Returning to the golden rule problem, we proceed by analyzing the level of the social norm (ϵ^g) that decentralizes the golden rule allocation defined by (23)-(26). As noted previously the golden rule allocation is not affected by the level of social norms as individuals’ behaviors are. The solution for the decentralization of the golden rule allocation passes by equating condition (17) at the steady-state, with taxes set at zero, with (20) and solving for ϵ . This basically results in (22), with taxes set at zero. Therefore, the level of social norm that offsets the intergenerational externality emerging from health capital transmission is $\epsilon^g = 1 - \delta$, *i.e.*, the share of health capital transmitted to the following generation. Thus, either the low or the high steady state is implemented, depending on initial conditions of the economy (equations (23)-(26) are conditional on the level of π_i). Also note that the low health steady state is avoided whenever $\epsilon^g = 1 - \delta \geq \epsilon^c$.

Another interesting aspect is to compare the golden rule social norm ϵ^g with the steady state individual most preferred norm. Remember that the social norm is implemented to correct a negative externality and thus it would be natural to expect $\epsilon^g = 1 - \delta > \epsilon^* = 0$ as in Figure 6(b). However, another possibility is $\epsilon^* = \epsilon^c$ in Figure 6(a), in which case individual most preferred social norm could be higher than the optimal one, *i.e.*, $\epsilon^* = \epsilon^c > \epsilon^g = 1 - \delta$. Proposition 7 summarizes these results.

Proposition 7 *The golden rule allocation (23)-(26) is decentralized with $\epsilon^g = 1 - \delta$, for π_i with $i = \{H, L\}$. If $\epsilon^c < \epsilon^g = 1 - \delta$ all economies end up in the high-health capital-low-probability steady state, *i.e.*, the health trap is eliminated. Moreover, it can occur that at the steady state $\epsilon^g < \epsilon^*$.*

¹⁶From the definition of ψ_{π_i} , it is easy to verify that $\psi_{\pi_i} < 0$ for $h_{\pi_i}^* > \tilde{h}_{\pi_i}$ where $\tilde{h}_{\pi_i} \equiv \exp\left(\frac{\sigma + \lambda}{(1 + \delta) + \gamma(1 - \phi\pi_i)}\right)$.

Proof. Provided the functional forms of Section 3, the golden rule allocation is independent of the level of ϵ ; see (23)-(26). Setting the level of the norm to $1 - \delta$, condition (17) at the steady-state, with zero taxes, equals (20). If $\epsilon^c < \epsilon^g = 1 - \delta$ then Proposition 2 applies and $h_{\pi_L}^*$ would be the only long-run equilibrium of the economy. Additionally, a necessary condition for $\epsilon^g < \epsilon^* = \epsilon^c$ is that $\partial U_{\pi_i}^* / \partial \pi_i < 0$, see Proposition 6 ■

5 Conclusion

The COVID-19 pandemic has led to the emergence of recent contributions in the economic modelling of epidemics. These works have now enriched a field that has previously been overlooked, possibly because global infectious diseases appeared to be under control (for a survey of this literature, see Boucekkine et al., 2008, and Boucekkine et al., 2021, for an introduction to the special issue on the economics of epidemics and contagious diseases).

In this paper, we contribute to the economic modelling of the epidemics of NCDs. Contrary to infectious diseases, NCDs do not spread due to an external pathogen. However, NCDs are currently an epidemics. We have modelled this epidemics by focusing on the importance of consumption choices and social norms in relation to health capital. From the individual's point of view, social norms are constraints that impose utility costs. We have shown how a planner could use them to offset negative intergenerational externalities not accounted for by the individual and, consequently, to enhance welfare.

Social norms are important instruments to consider if other possibilities, such as taxes on unhealthy goods, tend to be regressive. This is an issue often remarked on in the literature on sin/unhealthy taxes since unhealthy goods tend to be consumed disproportionately more by lower income individuals (see, among others, Allais et al. 2010; Allcott et al. 2019; and Cremer et al. 2016 for the consequences of regressivity in the political support of fat taxes). We do not assume the heterogeneity of individuals or regressivity concerns to being able to characterize the health capital dynamics and intergenerational transmission of NCDs. The regressivity of sin and unhealthy taxes is nevertheless at the core of our motivations to consider social norms as instruments.

Additionally, in our model, we have not modelled how to change a social norm (for a discussion, see Young, 1996, 2015; and Genicot and Ray, 2020). Nonetheless, remaining agnostic as to how a social norm is set, we could have assumed the use of tax revenues to finance a social norm technology. Our choice, however, has been to concentrate our attention on the economic mechanisms associated with the use of the social norm as a policy instrument without imposing additional effects.

Focusing on the steady-state utility and welfare (golden rule) enable us to avoid the

analysis of the full trajectory of “optimal social” norms. It also allows us to deal with a tractable problem where the golden rule allocation is independent of the social norm, even if the planner is respecting individuals’ preferences that change with a changing level of the norm. A more complex matter would have been to consider the full trajectory of social norms.

Finally, social norms on specific health related behaviors, such as alcohol consumption (Perkins and Berkowitz, 1986), smoking (Rodríguez-Planas and Sanz-de-Galdeano, 2019), or eating behaviors (Higgs, 2015) could imply additional impacts on the dynamics of health capital. This is the subject of our forthcoming work.

Appendices

A Strong social norms

We refer to $\epsilon > 1 - \delta$ as strong social norms. In this case, it is easy to see that $m_t > 0$. The positivity of c_t and v_t is satisfied too, although under the assumption of a sufficiently high income $w_t \geq 1/\sigma[\epsilon - (1 - \delta)]h_t$. Strong social norms induce agents to keep a high level of health conditions. Then, in contrast to the case $\epsilon \leq 1 - \delta$, the individual choices show that greater inherited health conditions would increase health investment, decreasing general and unhealthy consumption.

Under strong social norms, the dynamics of h_t is also given by (8). It becomes (10) if one considers the step function (9). Proposition 1 and the corresponding interpretation of the dynamics also apply to strong social. We plot the steady-state equilibria in Figure 7. In contrast to the case $\epsilon \leq 1 - \delta$ (see Figure 2), $\varphi(h_t)$ is steeper for higher probabilities of disease because with strong social norms $\partial\varphi'_{\pi_i}(h_t)/\partial\pi_i > 0$.

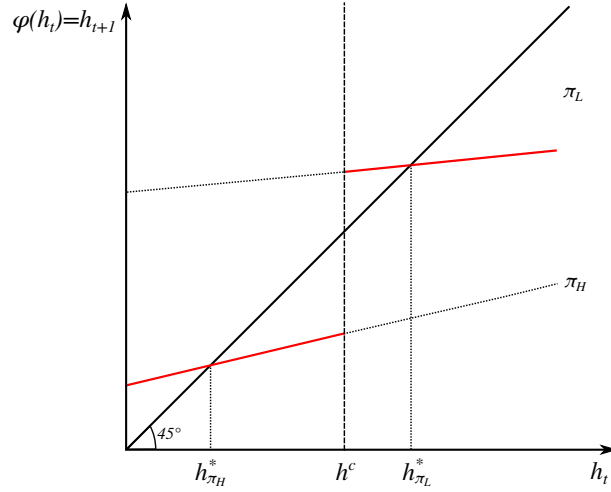


Figure 7: Strong social norms

References

- [1] Allais, O., Bertail, P., Nichèle, V. (2010), “The effects of a fat tax on French households’ purchases: a nutritional approach”, *American Journal of Agricultural Economics*, 92(1), 228–245.
- [2] Allcott, H., Lockwood, B., and Taubinsky, D. (2019), “Regressive Sin Taxes, With an Application to the Optimal Soda Tax”, *The Quarterly Journal of Economics*, 134(3), 1557–1626.
- [3] Alm, PS, de Castro Barbosa, T, Barrès, R, Krook, A, and Zierath, JR (2017), “Grandpaternal-induced transgenerational dietary reprogramming of the unfolded protein response in skeletal muscle”, *Molecular Metabolism*, 6(7), 621–630.
- [4] Andrasfay, T. and N. Goldman (2021), “Reductions in 2020 US life expectancy due to COVID-19 and the disproportionate impact on the Black and Latino populations”, *Proceedings of the National Academy of Sciences*, 118(5).
- [5] Arneson, R. (1989), “Equality and equal opportunity for welfare”, *Philosophical Studies*, 56, 77–93.
- [6] Barrès, R. (2016), “The legacy of our ancestors’ lifestyle: Special Feature”, *Biochemist*, 38(2), 34–37.
- [7] Behrman JR, Kohler H-P, Watkins SC. (2002), “Social networks and changes in contraceptive use over time: evidence from a longitudinal study in rural Kenya”, *Demography* 39, 713–738.

- [8] Borghesi, S. and Vercelli, A. (2012), “Happiness and health: two paradoxes”, *Journal of Economic Surveys*, 26(2), 203–233.
- [9] Boucekkine, R., B. Diene and T. Azomahou (2008), “Growth economics of epidemics: a survey of the theory”, *Mathematical Population Studies*, 15, 1–26.
- [10] Boucekkine, R., A. Carvajal, S. Chakraborty and A. Goenka (2021), “The economics of epidemics and contagious diseases: An introduction”, *Journal of Mathematical Economics*, 93, 1–8.
- [11] Case, A. and C. Paxson (2008), “Height, Health and Cognitive Function at Older Ages”, *American Economic Review*, 98(2), 463–67.
- [12] Chichilnisky, G., G. Heal and A. Beltratti (1995), “The green golden rule”, *Economics Letters*, 49, 175–179.
- [13] Cislighi, B., L. Heise (2018), “Theory and practice of social norms interventions: eight common pitfalls”, *Global Health*, 14(83).
- [14] Cohen, G. (1989), “On the currency of egalitarian justice”, *Ethics*, 99, 906–944.
- [15] Cremer, H., C. Goulão and K. Roeder, K. (2016), “Earmarking and the political support of fat taxes”, *Journal of Health Economics*, 50, 258–267.
- [16] de la Croix, D. and P. Michel (1999), “Optimal growth when tastes are inherited”, *Journal of Economic Dynamics and Control*, 23, 519–537.
- [17] Deaton, A. (2008), “Income, health, and well-being around the world: Evidence from the Gallup world pool”, *Journal of Economic Perspectives*, 22, 53–72.
- [18] Dragone, D. and L. Savorelli (2012), “Thinness and obesity: a model of food consumption, health concerns, and social pressure”, *Journal of Health Economics*, 31, 243–256.
- [19] Easterlin, R. (1974), “Does Economic Growth Improve the Human Lot? Some Empirical Evidence.” In *Nations and Households in Economic Growth: Essays in Honor of Moses Abramovitz*, ed. Paul A. David and Melvin W. Reder, 89–125, New York: Academic Press.
- [20] Easterlin, R. (1995), “Will Raising the Incomes of All Increase the Happiness of All?” *Journal of Economic Behavior and Organization*, 27(1), 35–47.

- [21] Etilé, F. (2007), “Social norms, ideal body weight and food attitudes”, *Health Economics*, 16, 945–966.
- [22] Genicot, G. and D. Ray (2017), “Aspirations and inequality”, *Econometrica*, 85(2), 489–519.
- [23] Galperti S. and B. Strulovici (2017), “A Theory of Intergenerational Altruism”, *Econometrica*, 85(4), 1175–1218.
- [24] Genicot, G. and D. Ray (2020), “Aspirations and Economic Behavior”, *Annual Review of Economics*, 12, 715–746.
- [25] Grossman, M. (1972), “On the concept of health capital and the demand for health”, *Journal of Political Economy*, 80, 223–255.
- [26] Goulão, C. and A. Pérez-Barahona (2014), “Intergenerational Transmission of Non-Communicable Chronic Diseases”, *Journal of Public Economic Theory* 16 (3), 467–490.
- [27] Hamermesh, D. (1985), “Expectations, Life Expectancy, and Economic Behavior”, *Quarterly Journal of Economics*, 100, 389–408.
- [28] Higgs, S (2015), “Social norms and their influence on eating behaviours”, *Appetite*, 86, 38–44.
- [29] Hurd, M., and K. McGarry (1995), “Evaluation of the Subjective Probabilities of Survival in the Health and Retirement Study”, *Journal of Human Resources*, 30, 268–292.
- [30] Islam, N., D. Jdanov, V. Shkolnikov, K. Khunti, I. Kawachi, M. White, S. Lewington and B. Lacey (2021), “Effects of covid-19 pandemic on life expectancy and premature mortality in 2020: time series analysis in 37 countries”, *British Medical Journal*, 375.
- [31] John, A. and R. Pecchenino (1994), “An overlapping generations model of growth and the environment”, *Economic Journal*, 104, 1393–1410.
- [32] Johansson P. (1994), “Altruism and the value of statistical life: empirical implications”, *Journal of Health Economics*, 13, 111–118.
- [33] Kalamov, Z, and M. Runkel (2020), “Taxes on unhealthy food and externalities in the parental choice of children’s diet”, *Health Economics*, 29, 938– 944.

- [34] Legros, S., and B. Cislighi (2020), “Mapping the Social-Norms Literature: An Overview of Reviews”, *Perspectives on Psychological Science*, 15(1), 62–80.
- [35] Levy, A.(2002), “Rational eating: can it lead to overweightness or underweightness?”, *Journal Health Economics*, 21, 887–889.
- [36] Levy, A. (2009), “Rational eating: a proposition revisited”, *Journal Health Economics*, 28, 908–909.
- [37] Mariani, F., A. Pérez-Barahona and N. Raffin (2010), “Life expectancy and the environment”, *Journal of Economic Dynamics and Control*, 34(4), 798–815.
- [38] Manski, C.F. (2004), “Measuring Expectations”, *Econometrica*, 72, 1329–1376.
- [39] Mathieu-Bolh, N. (2019), “Could obesity be contagious? Social influence, food consumption behavior, and body weight outcomes”, *Macroeconomic Dynamics*, 1–36.
- [40] Mathieu-Bolh, N. and R. Wendner (2020), “We are what we eat: Obesity, income, and social comparisons”, *European Economic Review*, 128, 103495.
- [41] Munier, G. and I. Schumacher (2020), “The importance of considering optimal government policy when social norms matter for the private provision of public goods”, *Journal of Public Economic Theory*, 22(3), 630–655.
- [42] OECD (2019), *Health at a Glance 2019: OECD Indicators*, OECD Publishing, Paris.
- [43] Ottoni-Wilhelm M., L. Vesterlund and H. Xie (2017), “Why Do People Give? Testing Pure and Impure Altruism”, *American Economic Review*, 107(11), 3617–3633.
- [44] Pavoni, N. and H. Yazici (2017), “Intergenerational Disagreement and Optimal Taxation of Parental Transfers”, *The Review of Economic Studies*, 84(3), 1264–1305.
- [45] Perkins, H and A. Berkowitz (1986), “Perceiving the community norms of alcohol use among students: some research implications for campus alcohol education programming”, *International Journal of Addiction*, 21, 961–76.
- [46] Riley, J. (2005), “Estimates of Regional and Global Life Expectancy, 1800–2001”, *Issue Population and Development Review*, 31(3), 537–543.
- [47] Rodríguez-Planas, N. and A. Sanz-de-Galdeano (2019), “Intergenerational transmission of gender social norms and teenage smoking”, *Social Science and Medicine*, 222, 123–132.

- [48] Roemer, J. (1998), *Equality of opportunity*. Cambridge, MA: Harvard University Press.
- [49] Roser, M., E. Ortiz-Ospina and H. Ritchie (2013), “Life Expectancy”, *Our World in Data*, <https://ourworldindata.org/life-expectancy>
- [50] Schumacher, I. (2022), “Social norms policy and the environment”, *International Review of Environmental and Resource Economics*, forthcoming.
- [51] Strulik, H., (2014), “A mass phenomenon: the social evolution of obesity”, *Journal of Health Economics*, 33, 113–125.
- [52] United Nations, Department of Economic and Social Affairs, Population Division (2022), “World Population Prospects 2022, Data Sources” *UN DESA/POP/2022/DC/NO.9*.
- [53] WHO (1995), “Physical status: the use and interpretation of anthropometry”, *WHO Technical Report Series*, 854.
- [54] WHO(2004), “Appropriate body-mass index for Asian populations and its implications for policy and intervention strategies”, *The Lancet*, 363, 157–63.
- [55] WHO (2018), *Noncommunicable diseases country profiles 2018*, Geneva: World Health Organization.
- [56] Woolf, S. and H. Schoomaker (2019), “Life Expectancy and Mortality Rates in the United States, 1959-2017”, *The Journal of the American Medical Association*, 322(20), 1996–2016.
- [57] Young H.P. (1993), “The evolution of Conventions”, *Econometrica*, 61, 57-84.
- [58] Young H.P. (1996), “The Economics of Convention”, *Journal of Economic Perspectives*, 10(2), 105-122.
- [59] Young H.P. (2015), “The evolution of Social Norms”, *Annual Review of Economics*, 7, 350-387.
- [60] Zijdeman, R., and F. Ribeira da Silva (2015), “Life Expectancy at Birth (Total)”, *IISH Dataverse*, <http://hdl.handle.net/10622/LKYT53>